In the opinions of Foley & Lardner LLP and of Burke, Burns & Pinelli, Ltd., Bond Counsel, if there is continuing compliance with applicable requirements of the Internal Revenue Code of 1986, as amended (the "Code"), (A) interest on the 2006 Subseries C-1 Bonds (non-AMT) is excludable from gross income of their owners for federal income tax purposes and is not a specific preference item for purposes of the federal alternative minimum tax, and (B) interest on the 2006 Subseries C-2 Bonds (AMT) is excludable from gross income of their owners for federal income tax purposes, but is a specific preference item for purposes of the federal alternative minimum tax. Under the Illinois Housing Development Act (the "Act"), in its present form, interest on the 2006 Series C Bonds is exempt from Illinois income taxes. See "TAX MATTERS" for a fuller discussion of tax considerations and Appendix D for the proposed forms of Bond Counsel opinions.

NEW ISSUE - BOOK-ENTRY ONLY

Dated: Date of Delivery

Due: See inside cover



\$125,000,000 ILLINOIS HOUSING DEVELOPMENT AUTHORITY Homeowner Mortgage Revenue Bonds, 2006 Series C

consisting of

\$21,005,000 Homeowner Mortgage Revenue Bonds, 2006 Subseries C-1 (non-AMT) \$103,995,000 Homeowner Mortgage Revenue Bonds, 2006 Subseries C-2 (AMT)

The 2006 Series C Bonds (collectively, the "Offered Bonds") are issuable only in registered form. The Depository Trust Company ("DTC" or the "Depository"), New York, New York, will act as securities depository of the Offered Bonds and its nominee will be the registered owner of the Offered Bonds. Individual purchases of interests in the Offered Bonds must be in authorized denominations and will be recorded on a book-entry only system operated by DTC. For further details on ownership, payments, notices and other matters under the book-entry only system, see "THE OFFERED BONDS – Book-Entry Only System." Principal of and premium, if any, and interest on the Offered Bonds will be paid by J.P. Morgan Trust Company, N.A., Chicago, Illinois, as Fiscal Agent and Trustee.

The 2006 Subseries C-1 Bonds and 2006 Subseries C-2 Bonds (sometimes collectively referred to as the "Offered Bonds") will bear interest from their respective dates at the respective rates set forth on the inside cover pages, payable semiannually on each February 1 and August 1 (or, if any such February 1 or August 1 shall not be a Business Day, the next succeeding Business Day), with the first interest payment date being February 1, 2007. See "THE OFFERED BONDS – General."

The Offered Bonds are subject to redemption, including redemption at par without premium, as described herein under the caption "THE OFFERED BONDS – Redemption."

The Offered Bonds are special limited obligations of the Authority. Together with the Prior Bonds and Additional Bonds, the Offered Bonds have a claim for payment solely from Pledged Property as described in the General Resolution, including Revenues derived from Mortgage Loans, Transfer Amounts and other Funds and Accounts held by the Trustee. See "SECURITY AND SOURCES OF PAYMENT FOR THE BONDS."

The Offered Bonds are not general obligations of the Authority and are not a debt of or guaranteed by the State or the United States or any agency or instrumentality thereof. The Authority has determined by resolution that Section 26.1 of the Act, which requires the Governor to submit to the General Assembly the amount certified by the Authority as being required to pay debt service on its bonds because of insufficient moneys available for such payments, shall not apply to the Offered Bonds.

The Offered Bonds are offered when, as and if issued and received by the Underwriters, subject to prior sale, withdrawal or modification without notice, and to the approval of legality by Foley & Lardner LLP and Burke, Burns & Pinelli, Ltd., Chicago, Illinois, Bond Counsel. Certain legal matters in connection with the issuance of the Offered Bonds will be passed upon for the Authority by its General Counsel, Mary R. Kenney, Esq., and by its counsel, Mayer Brown Rowe & Maw LLP, Chicago, Illinois, for the Underwriters by their counsel, Barnes & Thornburg LLP, Chicago, Illinois. See "LEGAL MATTERS." It is expected that the Offered Bonds will be available for delivery to DTC in New York, New York, on or about July 27, 2006.

Citigroup

Banc of America Securities LLC

A.G. Edwards

Cabrera Capital Markets, Inc.

George K. Baum and Company

\$125,000,000

ILLINOIS HOUSING DEVELOPMENT AUTHORITY Homeowner Mortgage Revenue Bonds, 2006 Series C consisting of

\$21,005,000 Homeowner Mortgage Revenue Bonds, 2006 Subseries C-1 (non-AMT) \$103,995,000 Homeowner Mortgage Revenue Bonds, 2006 Subseries C-2 (AMT)

MATURITY SCHEDULES

Dated: Date of Delivery

2006 Subseries C-1 Bonds (non-AMT)

| | | Interest | | | Interest |
|------------------|---------------|----------|------------------|---------------|----------|
| Maturity | Amount | Rate | Maturity | Amount | Rate |
| February 1, 2007 | \$ 275,000 | 3.750 | February 1, 2012 | \$ 935,000 | 4.050 |
| August 1, 2007 | 705,000 | 3.750 | August 1, 2012 | 970,000 | 4.050 |
| February 1, 2008 | 725,000 | 3.800 | February 1, 2013 | 1,000,000 | 4.150 |
| August 1, 2008 | 755,000 | 3.800 | August 1, 2013 | 1,030,000 | 4.150 |
| February 1, 2009 | 780,000 | 3.875 | February 1, 2014 | 1,065,000 | 4.250 |
| August 1, 2009 | 800,000 | 3.875 | August 1, 2014 | 1,100,000 | 4.250 |
| February 1, 2010 | 825,000 | 3.950 | February 1, 2015 | 1,135,000 | 4.350 |
| August 1, 2010 | 855,000 | 3.950 | August 1, 2015 | 1,170,000 | 4.350 |
| February 1, 2011 | 885,000 | 4.000 | February 1, 2016 | 1,215,000 | 4.400 |
| August 1, 2011 | 910,000 | 4.000 | August 1, 2016 | 1,250,000 | 4.400 |

\$2,620,000 4.450% Term Bonds due August 1, 2017

2006 Subseries C-2 Bonds (AMT)

\$12,115,000 4.950% Term Bonds due August 1, 2021 \$25,275,000 5.050% Term Bonds due August 1, 2027 \$23,055,000 5.100% Term Bonds due August 1, 2031 \$10,000,000 5.000% Term Bonds due February 1, 2037 \$33,550,000 5.150% Term Bonds due August 1, 2037

Price of all Offered Bonds: 100%

No person has been authorized by the Authority to give any information or to make any representations other than those contained in this Official Statement and, if given or made, such other information or representations must not be relied upon as having been authorized by the Authority or the Underwriters. This Official Statement does not constitute an offer to sell or the solicitation of an offer to buy, nor shall there be any sale of, the Offered Bonds by any person in any jurisdiction in which it is unlawful for such person to make such offer, solicitation or sale. The information and expressions of opinion in this Official Statement are subject to change without notice, and neither the delivery of this Official Statement nor any sale made under it shall, under any circumstances, create any implication that there has been no change in the affairs of the Authority since the date as of which information is given in this Official Statement.

TABLE OF CONTENTS

| INTRODUCTION | 1 |
|---|-----|
| THE AUTHORITY | 5 |
| Powers and Duties | 5 |
| Membership | 5 |
| Management | |
| THE OFFERED BONDS | 8 |
| General | |
| Redemption | |
| Early Redemption Risks | |
| General Redemption Provisions | |
| Book-Entry Only System | |
| Fiscal Agent and Trustee | 24 |
| ASSUMPTIONS REGARDING REVENUES, DEBT SERVICE | 2.4 |
| REQUIREMENTS AND PROGRAM EXPENSES | |
| General | |
| Mortgage Loans | |
| Certain Investments | |
| Expenses | |
| SOURCES AND USES OF FUNDS SECURITY AND SOURCES OF PAYMENT FOR THE BONDS | |
| General | |
| Mortgage Loans | |
| Proceeds of Convertible Option Bonds | |
| Proceeds of Notes | |
| Reserve Fund | |
| Transfer Amounts | |
| Authority Contribution | |
| Cash Flow Certificates and Rating Certificates | 35 |
| Additional Bonds | |
| Interest Rate Protection Agreements | |
| THE PROGRAM | 37 |
| General | 37 |
| Program Eligibility | 39 |
| Origination and Purchase | 39 |
| Loan Servicing | |
| Eligibility Requirements of the Code | |
| OTHER PROGRAMS | |
| Other Single-Family Mortgage Purchase Programs | |
| Multi-Family Mortgage Loan Programs | |
| Other Authorized Activities | 46 |
| SUMMARY OF CERTAIN PROVISIONS OF THE GENERAL | |
| RESOLUTION | |
| Certain Definitions | |
| General Resolution to Constitute Contract | |
| Issuance of Bonds | |
| Funds and AccountsProgram Fund - Series Program Accounts | |
| Debt Service Account | |
| Purchase of Bonds from Revenue Fund | |
| Subordinate Bond Accounts | |
| Use of Amounts in Redemption Account for | 00 |
| Purchase or Redemption | 60 |
| Reserve Fund | |
| Deficiencies in Debt Service Account | |
| Trustee Payment of Expenses | |
| Security for Deposits; Investment of Moneys | |
| Compliance Certificates and Cash Flow Certificates | |
| Tax Covenants | |
| | |

| Books and Records | 65 |
|---|----|
| Annual Audit and Report | 65 |
| Program Covenants | 65 |
| Events of Default | 65 |
| Acceleration of Maturity | 66 |
| Enforcement of Remedies | 67 |
| Pro Rata Application of Funds | 67 |
| Restrictions Upon Actions by Individual Bondowner | 70 |
| Trustee Entitled to Indemnity | |
| Limitation of Obligations and Responsibilities of | |
| Trustee | 70 |
| Compensation and Indemnification of Trustee | 71 |
| Resignation and Removal of Trustee | 71 |
| Appointment of Successor Trustee | 71 |
| Successor Fiscal Agent | 72 |
| Supplemental Resolutions | 72 |
| Defeasance | 74 |
| TAX MATTERS | 74 |
| Summary of Bond Counsel Opinions | 74 |
| Continuing Legal Requirements | 75 |
| Covenants | 75 |
| Risk of Non-Compliance with Covenants | 75 |
| Other Federal Income Tax Consequences | 76 |
| Internal Revenue Service Examination Program | 76 |
| Federal Tax Legislation | 76 |
| LEGAL MATTERS | 76 |
| LITIGATION | 76 |
| LEGALITY FOR INVESTMENT | 77 |
| RATINGS | 77 |
| Underwriting | 77 |
| FINANCIAL STATEMENTS | 78 |
| FINANCIAL MANAGEMENT POLICY | 78 |
| CONTINUING DISCLOSURE | 79 |
| MISCELLANEOUS | 79 |
| | |

| Appendix A-1 | Authority Annual Financial Statements (Audited) |
|--------------|--|
| Appendix A-2 | Authority Interim Financial Statements, as of |
| | March 31, 2006 (Unaudited) |
| Appendix B-1 | Certain Program Information |
| Appendix B-2 | Projected Percentages of Initial Principal Balance |
| | Outstanding and Weighted Average Lives of |
| | Offered Term Bonds |
| Appendix C | Summary of Certain Mortgage Insurance and Illinois |
| | Foreclosure Procedures |
| Appendix D | Form of Opinions of Bond Counsel – 2006 Series Tax |
| 4 1: 5 | Exempt Bonds |
| Appendix E | Summary of the Continuing Disclosure Undertaking of the Authority |

THE OFFERED BONDS HAVE NOT BEEN REGISTERED UNDER THE SECURITIES ACT OF 1933, AS AMENDED, AND THE RESOLUTIONS RELATING TO THE OFFERED BONDS HAVE NOT BEEN QUALIFIED UNDER THE TRUST INDENTURE ACT OF 1939, AS AMENDED, IN RELIANCE UPON EXEMPTIONS CONTAINED IN SUCH ACTS. THE REGISTRATION OR QUALIFICATION OF THE OFFERED BONDS IN ACCORDANCE WITH APPLICABLE PROVISIONS OF LAW OF THE STATES IN WHICH THE OFFERED BONDS HAVE BEEN REGISTERED OR QUALIFIED AND THE EXEMPTION FROM REGISTRATION OR QUALIFICATION IN OTHER STATES CANNOT BE REGARDED AS A RECOMMENDATION THEREOF. THE OFFERED BONDS HAVE NOT BEEN RECOMMENDED BY ANY FEDERAL OR STATE SECURITIES COMMISSION OR REGULATORY AUTHORITY. FURTHERMORE, THE FOREGOING AUTHORITIES HAVE NOT CONFIRMED THE ACCURACY OR DETERMINED THE ADEQUACY OF THIS DOCUMENT. ANY REPRESENTATION TO THE CONTRARY IS A CRIMINAL OFFENSE.

THE UNDERWRITERS HAVE PROVIDED THE FOLLOWING INFORMATION FOR INCLUSION IN THIS OFFICIAL STATEMENT. THE UNDERWRITERS HAVE REVIEWED THE INFORMATION IN THIS OFFICIAL STATEMENT IN ACCORDANCE WITH, AND AS PART OF, THEIR RESPECTIVE RESPONSIBILITIES TO INVESTORS UNDER THE FEDERAL SECURITIES LAWS AS APPLIED TO THE FACTS AND CIRCUMSTANCES OF THIS TRANSACTION. BUT THE UNDERWRITERS DO NOT GUARANTEE THE ACCURACY OR COMPLETENESS OF SUCH INFORMATION.

IN CONNECTION WITH THE OFFERING OF THE OFFERED BONDS, THE UNDERWRITERS MAY OVERALLOT OR EFFECT TRANSACTIONS THAT STABILIZE OR MAINTAIN THE MARKET PRICES OF THOSE BONDS AT LEVELS ABOVE THOSE WHICH MIGHT OTHERWISE PREVAIL IN THE OPEN MARKET. SUCH STABILIZING, IF COMMENCED, MAY BE DISCONTINUED AT ANY TIME WITHOUT NOTICE.

THE UNDERWRITERS INTEND TO ENGAGE IN SECONDARY MARKET TRADING IN THE OFFERED BONDS, SUBJECT TO APPLICABLE SECURITY LAWS. THE UNDERWRITERS, HOWEVER, ARE NOT OBLIGATED TO REPURCHASE ANY OF THOSE BONDS AT THE REQUEST OF ANY OWNER THEREOF. FOR INFORMATION WITH RESPECT TO THE UNDERWRITERS, SEE "UNDERWRITING."



OFFICIAL STATEMENT of ILLINOIS HOUSING DEVELOPMENT AUTHORITY Relating to

\$125,000,000

ILLINOIS HOUSING DEVELOPMENT AUTHORITY Homeowner Mortgage Revenue Bonds, 2006 Series C consisting of

\$21,005,000 Homeowner Mortgage Revenue Bonds, 2006 Subseries C-1 (non-AMT) \$103,995,000 Homeowner Mortgage Revenue Bonds, 2006 Subseries C-2 (AMT)

Introduction

This Official Statement (including the cover page and the appendices) is being distributed by the Illinois Housing Development Authority (the "Authority") in order to furnish information in connection with the issuance of: \$125,000,000 aggregate principal amount of Homeowner Mortgage Revenue Bonds, 2006 Series C (the "2006 Series C Bonds"), to be issued in two Subseries, consisting of the \$21,005,000 2006 Subseries C-1 Bonds (non-AMT) (the "2006 Subseries C-1 Bonds"); and the \$103,995,000 2006 Subseries C-2 Bonds (AMT) (the "2006 Subseries C-2 Bonds"). The 2006 Series C Bonds are sometimes referred to collectively as the "Offered Bonds".

The Offered Bonds are being issued by the Authority pursuant to the Illinois Housing Development Act, as amended (the "Act"), in furtherance of its single-family housing mortgage loan program, and pursuant to the Authority's Homeowner Mortgage Revenue Bonds General Resolution, adopted on July 15, 1994, as supplemented and amended from time to time (the "General Resolution"). The issuance of the Offered Bonds is authorized by the General Resolution and the 2006 Series C Resolution adopted by the Authority on June 16, 2006, as supplemented and amended from time to time (together with the determination of the Authority with respect to the Offered Bonds, the "2006 Series C Resolution"). The General Resolution and the 2006 Series C Resolution are collectively called the "Resolution."

In 1994, the Authority established the Homeowner Mortgage Revenue Bonds Program (the "Program") to provide funds to purchase from lending institutions to be selected by the Authority ("Mortgage Lenders") mortgage loans ("Mortgage Loans") made to eligible borrowers ("Eligible Borrowers") for owner-occupied, one- to four-unit dwellings ("Qualified Dwellings") throughout the State of Illinois (the "State") in accordance with the requirements of State and federal law and the General Resolution. The Authority has been involved in the financing of low and moderate income housing in the State for more than 30 years. The Authority has operated bond financed single-family mortgage purchase programs since 1982. See "The Authority," "The Program" and "Other Programs." As of March 31, 2006, the Authority had issued \$2,395,050,000 aggregate original principal amount of bonds (collectively, the "Prior Bonds") under the Program and General Resolution. As of March 31, 2006, \$804,840,000 aggregate principal amount of Prior Bonds were Outstanding under the General Resolution.

The Offered Bonds, the Prior Bonds and all other bonds subsequently issued under the General Resolution are referred to in this Official Statement as the "Bonds." Additional Bonds ("Additional Bonds") may be issued by the Authority for purposes, upon the terms and subject to the conditions provided in the General Resolution. The Prior Bonds are, and each Series of Additional Bonds (other than Subordinate Bonds) will be, on a parity with the Offered Bonds. See "Security and Sources of Payment for the Bonds – Additional Bonds."

Proceeds of the Offered Bonds, together with other available funds, will be used to (a) purchase Mortgage Loans made to Eligible Borrowers for Qualified Dwellings in the State of Illinois (the "State"), (b) refund outstanding Homeowner Mortgage Revenue Bonds of one or more series, (c) replace amounts derived from previously issued Homeowner Mortgage Revenue Bonds of the Authority issued to acquire qualified mortgage loans, which amounts may include principal payments and prepayments, excess reserves and other surplus funds (the replaced amounts will be used to redeem such prior bonds), (d) fund capitalized interest, if required, (e) make a deposit to the Reserve Fund, if required, and/or (f) pay or reimburse the Authority for certain costs incurred in connection with the issuance of the Offered Bonds and certain Prior Bonds. See "Sources and Uses of Funds" and "The Program."

The General Resolution provides that the details of the Mortgage Loans to be purchased with the proceeds of a Series of Bonds are to be determined by Series Program Determinations set forth in the related Series Resolution. These details include the types of security, payment provisions, maximum term, nature of residences, primary mortgage insurance requirements, Supplemental Mortgage Coverage and other credit support and loan-to-value ratios. The details concerning Mortgage Loans to be purchased with proceeds of the Offered Bonds were determined by the Series Program Determinations set forth in the Series Resolution for those Bonds, and, except as described under the caption "Security and Sources of Payment for the Bonds – Mortgage Loans," are substantially the same as those for the Prior Bonds. The Authority may from time to time adjust the interest rates at which it will purchase Mortgage Loans with amounts on deposit in the various Series Program Accounts. See "The Program – General."

The Program Determinations for the Prior Bonds and the Offered Bonds authorize the purchase of Mortgage Loans that are secured by mortgages constituting valid first mortgage liens on Qualified Dwellings ("First Mortgage Loans"). Except as described under the caption "SECURITY AND SOURCES OF PAYMENT FOR THE BONDS – Mortgage Loans," the First Mortgage Loans to be purchased must be 30-year maximum term, level payment Mortgage Loans. The original principal amount of each such First Mortgage Loan, together with the principal amount of any Second Mortgage Loan (as defined in this Official Statement), may not exceed 110 percent of the lesser of the purchase price (including financed improvements) or the appraised value (including financed improvements) of the Qualified Dwelling at the time of the origination of the Mortgage Loan(s) ("Property Value"). Each such First Mortgage Loan that has a loan-to-Property Value ratio in excess of 80 percent at the time of origination must (a) in the case of conventional Mortgage Loans, be insured by private mortgage insurance so that the uninsured portion of such Mortgage Loan will not exceed 68 percent (72 percent in the case of Transferred Mortgage Loans, as defined in this Official Statement) of the Property Value, or (b) be subject to insurance or guarantee by the United States Federal Housing Administration ("FHA"), the Department Veterans Affairs ("VA"), the United States Department of Agriculture under its

Rural Development Service Guaranteed Rural Housing Loan Program ("USDA") or any other agency or instrumentality of the United States of America having similar powers to insure or guarantee mortgage loans. Private mortgage insurance must be provided by a mortgage insurer that is (i) qualified to do business in the State, approved by Fannie Mae and the Federal Home Loan Mortgage Corporation ("FHLMC") and rated as to its claims paying ability in the two highest whole rating categories by each Rating Agency, or (ii) accepted in writing by the Authority subject to the filing by the Authority of a Rating Certificate with the Trustee, advising that the use of such insurer will not result in a reduction of the Ratings of the Bonds. In the case of Mortgage Loans insured by FHA or guaranteed by the VA or USDA, the Authority must file with the Trustee a Cash Flow Certificate and a Rating Certificate, advising that the purchase of such Mortgage Loans will not result in a reduction of the Ratings of the Bonds. In addition, the Program Determinations for the Offered Bonds and certain Series of Prior Bonds provide for the sale of First Mortgage Loans or Second Mortgage Loans in exchange for Mortgage Certificates (as defined in this Official Statement). See "SECURITY AND SOURCES OF PAYMENT FOR THE BONDS - Mortgage Loans" and "Summary of Certain Mortgage Insurance and Illinois FORECLOSURE PROCEDURES" attached as Appendix C.

In addition, with respect to conventional First Mortgage Loans purchased with proceeds of the Offered Bonds, the Authority will provide Supplemental Mortgage Coverage by obtaining from one or more qualified mortgage pool insurers (each, a "Mortgage Pool Insurer") a mortgage pool insurance policy or policies (each, a "Pool Policy") that will pay claims against losses arising from an event of default under any Mortgage Loans covered by such policy, up to an aggregate limit equal to 3.5 percent of the aggregate original principal amount of Mortgage Loans so covered with no Deductible (as defined in this Official Statement), if any, greater than one percent. The Supplemental Mortgage Coverage applicable to Mortgage Loans purchased with proceeds of Prior Bonds is also in the form of Pool Policies. These Pool Policies generally provide an aggregate loss coverage limit of 3.5 percent of the aggregate original principal amount of the covered Mortgage Loans. Some (but not all) of these Pool Policies also require that the first one percent of losses be absorbed under the Program as a deductible (a "Deductible"), so that only the remaining 2.5 percent of losses are covered by those Pool Policies. See "CERTAIN PROGRAM INFORMATION - Mortgage Pool Insurers" attached as Appendix B-1 for certain information with respect to the Pool Policies. For additional information regarding the Supplemental Mortgage Coverage, see "SECURITY AND SOURCES OF PAYMENT FOR THE BONDS - Mortgage Loans" and "SUMMARY OF CERTAIN MORTGAGE INSURANCE AND ILLINOIS FORECLOSURE PROCEDURES" attached as Appendix C.

The Program Determinations for the Offered Bonds and certain Prior Bonds authorize the purchase of Mortgage Loans that are secured by mortgages constituting valid second mortgage liens on Qualified Dwellings ("Second Mortgage Loans"). A Second Mortgage Loan is made only in connection with a First Mortgage Loan made with respect to the same Qualified Dwelling. A Second Mortgage Loan must have a 10-year maximum term, may be non-interest bearing, and may or may not be fully amortizing. The original principal amount of each Second Mortgage Loan, together with the First Mortgage Loan, may not exceed 110 percent of the Property Value (including financed improvements), and no Second Mortgage Loan may have a loan-to-Property Value ratio in excess of the lesser of (i) four percent or (ii) the difference between 110 percent and the actual loan-to-Property Value of the First Mortgage Loan. Second Mortgage Loans will not be covered by private mortgage insurance or Pool Policies. See

"SECURITY AND SOURCES OF PAYMENT FOR THE BONDS – Mortgage Loans" and "SUMMARY OF CERTAIN MORTGAGE INSURANCE AND ILLINOIS FORECLOSURE PROCEDURES" attached as Appendix C.

From time to time proceeds of Bonds are used to reimburse the Authority for the purchase price of Mortgage Loans (which meet the requirements of the Program and the applicable Series Program Determinations) purchased by the Authority from its Administrative Fund. Upon such reimbursement, those Mortgage Loans are transferred to the General Resolution as Pledged Property.

From time to time the Authority has used proceeds of Bonds issued under the Program to redeem or refund Residential Mortgage Revenue Bonds issued under the Authority's Residential Mortgage Revenue Bond General Resolution, adopted August 19, 1983 (as amended and supplemented, the "1983 Resolution"), which is the Authority's prior single family mortgage loan purchase program. In connection with such redemptions and refundings, certain of the mortgage loans originally purchased with the proceeds of the refunded bonds were transferred from the 1983 Resolution to the General Resolution. Those mortgage loans (referred to as "Transferred Mortgage Loans") are included as Pledged Property under the General Resolution. As further described under the caption "SECURITY AND SOURCES OF PAYMENT FOR THE BONDS – Mortgage Loans," the details concerning Transferred Mortgage Loans when they were originated, *i.e.*, the types of security, payment provisions, maximum term, nature of residences, primary mortgage insurance requirements, credit support and loan-to-value ratios, are similar to those set forth in the Series Program Determinations for the Prior Bonds and the Offered Bonds.

The details concerning Mortgage Loans purchased with proceeds of Additional Bonds may differ from those concerning the Mortgage Loans purchased with the proceeds of the Prior Bonds and the Offered Bonds. In addition, the Authority may amend or supplement Series Program Determinations upon filing a Cash Flow Certificate and Rating Certificate with the Trustee. See "Security and Sources of Payment for the Bonds – Cash Flow Certificates and Rating Certificates."

The Offered Bonds are special limited obligations of the Authority. Together with the Prior Bonds and Additional Bonds, the Offered Bonds have a claim for payment solely from Pledged Property as described in the General Resolution, including Revenues derived from Mortgage Loans, Transfer Amounts and other Funds and Accounts held by the Trustee. See "SECURITY AND SOURCES OF PAYMENT FOR THE BONDS."

The Offered Bonds are not general obligations of the Authority and are not a debt of or guaranteed by the State or the United States or any agency or instrumentality thereof. The Authority has determined by resolution that Section 26.1 of the Act, which requires the Governor to submit to the General Assembly the amount certified by the Authority as being required to pay debt service on its bonds because of insufficient moneys available for such payments, shall not apply to the Offered Bonds.

The descriptions and summaries of various documents set forth in this Official Statement do not purport to be comprehensive or definitive, and reference is made to each document for the complete details of all terms and conditions. All statements in this Official Statement are qualified in their entirety by reference to each document. See "SUMMARY OF CERTAIN

PROVISIONS OF THE GENERAL RESOLUTION – Certain Definitions" for definitions of certain capitalized words and terms used in this Official Statement.

THE AUTHORITY

Powers and Duties

The Authority is a body politic and corporate of the State created by the Act for the purposes of assisting in the financing of decent, safe and sanitary housing for persons and families of low and moderate income in the State and assisting in the financing of residential mortgages in the State. To accomplish its purposes, the Authority is authorized by the Act to make mortgage or other loans to nonprofit corporations and limited-profit entities for the acquisition, construction or rehabilitation of dwelling accommodations, to make loans for housing related commercial facilities, to issue or provide for the issuance of obligations secured by or representing an ownership interest in residential mortgages, to acquire, and to contract and enter into advance commitments to acquire residential mortgage loans from lending institutions, and to develop and own rental housing developments. The Act also authorizes the Authority to issue its bonds and notes to fulfill its corporate purposes, including the financing of mortgage and construction loans, the acquisition of residential mortgage loans, the making of loans for housing related commercial facilities and the refunding of bonds and notes previously issued to finance mortgage and construction loans. The Authority has issued various bonds and notes to finance mortgage loans and construction loans, to purchase residential mortgage loans from lending institutions and to make loans to private lending institutions for making new residential mortgage loans. See "OTHER PROGRAMS."

The Authority has the power under the Act to have up to \$3,600,000,000 of bonds and notes outstanding, excluding those issued to refund its outstanding bonds and notes. As of March 31, 2006, the Authority had debt outstanding in the amount of \$1,838,899,637, which consisted of general obligation debt, special limited obligation debt and conduit debt. The conduit debt, which is special limited obligation debt, accounts for \$416,347,379 of the total as of that date.

Membership

The Authority consists of nine Members appointed by the Governor of the State (the "Governor") with the advice and consent of the State Senate. The Act provides that not more than three Members shall be from any one county in the State, not more than five shall be of any one political party, and at least one shall be a person of age 60 or older. Members hold office from the second Monday in January of the year of their respective appointments for a term of four years and until their successors are appointed and qualified. The concurrence of five Members is required for action by the Authority. The Governor designates a Chairman from among the Members, and the Chairman is considered to be a Member for purposes of concurrence. The Chairman is the Authority's chief executive officer. The Members of the Authority serve without compensation. The Authority has determined by resolution to indemnify its Members and officers for any actions taken or omitted to be taken in performing their duties, except actions or omissions which constitute gross negligence or malfeasance. The Members of the Authority are:

TERRY E. NEWMAN, Chairman – Partner, Katten Muchin Rosenman LLP

ROBERT BARKER, Vice Chairman – President, Barker Brothers, Inc.

VELMA BUTLER, Treasurer – Managing Partner, Velma Butler & Company, LTD.

JUDITH ANN DEANGELO, Secretary – President, JADE Carpentry Contractors, Inc.

KAREN DAVIS, Member – Manager, Regions Bank, NA

S. RAJA KRISHNAMOORTHI, Member – Attorney, Kirkland & Ellis LLP

A.D. VAN METER, JR., Member - Chairman Emeritus, National City Bank - Michigan/Illinois

There are currently two vacancies.

Management

The Authority employs a staff of approximately 200 persons, including persons who have experience and responsibilities in the areas of finance, accounting, law, mortgage loan underwriting, loan servicing, housing development, market analysis, construction, housing marketing and housing management. Certain members of the senior staff of the Authority are listed below.

KELLY KING DIBBLE, Executive Director, has extensive public and private real estate experience. As a deputy commissioner for the Chicago Department of Planning and Development, Ms. Dibble created initiatives to stimulate the residential and commercial development on the city's near west and south sides. In the private sector, Ms. Dibble was a director of Chicago's Hyatt Development Corp. from 1995 to 2000, providing analysis and project leadership. For the next two years, she was vice president of business development for Rezmar Corp. of Chicago, specializing in hotel and commercial project development. Before graduating in 1985 from Harvard Law School, Ms. Dibble launched her long-standing interest in affordable housing and community development as president of the Harvard Real Estate and Urban Development Forum. Earlier, she earned a B.A. in economics from Wellesley College in 1982.

LAURA GERARD HASSAN, Deputy Executive Director, has significant private and public real estate experience. She practiced real estate law at Rudnick & Wolfe (now DLA Piper Rudnick Gray Cary US LLP) from 1977 to 1992 and again from 1995 to 1998. From 1992 to 1994, Ms. Hassan expanded her experience outside of law as Deputy for Community Development in the Department of Planning and Development for the City of Chicago. Ms. Hassan returned to legal practice from August, 1998 to October, 2003 as Vice President-Legal at Equity Office Properties Trust, the largest office real estate investment trust in the United States. Ms. Hassan has participated in a number of boards, including serving on the City of Chicago's Community Development Commission since 1995. Ms. Hassan graduated from the University of Chicago Law School in 1977.

JANE R. BILGER, Assistant Executive Director and Chief of Staff, joined the Authority in 2003. Ms. Bilger has held various management positions in public and community development

finance, including Director of Finance and Lending for the Illinois Facilities Fund, a statewide community development financial institution, Deputy Commissioner for Program Development for the City of Chicago Department of Housing, Vice President, Public Finance for W.H. Newbold's/American Capital Group and as Assistant Director-Program Coordination/ Neighborhood Program Coordinator in Philadelphia, Pennsylvania. Ms. Bilger has a Bachelor of Arts degree in Urban Studies from the University of Pennsylvania.

ROBERT W. KUGEL, Chief Financial Officer, Assistant Treasurer and Assistant Executive Director, has served as Chief Financial Officer of the Authority since 1983. He has been with the Authority since 1975. Previously, he served as finance manager of Telco Marketing Services Inc. for three years and of a division of The Greyhound Corporation for four years. Mr. Kugel holds a Juris Doctor degree from John Marshall Law School, a Master of Business Administration degree from Loyola University of Chicago and a Bachelor of Science degree from Northern Illinois University.

MARY R. Kenney, General Counsel, returned to the Authority in August 2000. She previously served as an administrator of the Authority's Portfolio Administration Department from 1988 through 1991 and earned her law degree from Loyola University of Chicago. After law school, she joined the Chicago law firm of Johnson & Bell in 1994 where she specialized in commercial litigation. Ms. Kenney has argued before various appellate courts and has participated in all phases of litigation at the trial court level. She also holds a Bachelor of Science degree in finance from DePaul University, where she concentrated in real estate and graduated with honors.

ROGER G. MORSCH, Director, Single-Family Programs, joined the Authority in August 1984, after fifteen years experience in policy planning and management with the State. Mr. Morsch holds a Master of Science degree from Northern Illinois University and a Bachelor of Arts degree from Western Illinois University.

GREGORY L. LEWIS, Director, Single-Family Portfolio Administration, joined the Authority in 1986. Prior to that time, he was engaged in the private practice of law. Mr. Lewis holds a Juris Doctor degree from the University of Puget Sound and a Bachelor of Arts degree from Indiana University.

JAMES J. KREGOR, Controller, joined the Authority in December 1985. Prior to that time he served as International Financial Manager of Baker & McKenzie for three years and in various management positions with Northwest Industries, Inc. for eight years. A Certified Public Accountant, Mr. Kregor holds a Master of Business Administration degree from Northern Illinois University and a Bachelor of Business degree from Western Illinois University.

The offices of the Authority are located at 401 North Michigan Avenue, Suite 900, Chicago, Illinois 60611. The telephone number of the Authority is (312) 836-5200.

THE OFFERED BONDS

General

The Offered Bonds will be dated as set forth on the inside cover page of this Official Statement. The Offered Bonds will bear interest from their respective dates at the respective rates set forth on the inside cover pages of this Official Statement, payable semiannually on each February 1 and August 1 (or, if any such February 1 or August 1 shall not be a Business Day, the next succeeding Business Day), with the first interest payment date being February 1, 2007. The Offered Bonds are issuable only in registered form in denominations of \$5,000 or any integral of \$5,000 in excess thereof.

Interest on the Offered Bonds will be calculated on the basis of a 360-day year consisting of twelve 30-day months. The principal of and redemption premium, if any, on the Offered Bonds shall be payable at the principal corporate trust office of the Fiscal Agent. Interest due on the Offered Bonds will be paid to the registered owners thereof by the Trustee by check or, in the case of owners of Offered Bonds in a principal amount equal to or exceeding \$1 million upon request by wire transfer. The Offered Bonds initially will be registered in the name of Cede & Co., as registered owner and nominee of The Depository Trust Company, New York, New York ("DTC" or the "Depository"), which will act as securities depository for the Offered Bonds. Purchasers of the Offered Bonds will not receive physical delivery of the bond certificates representing their beneficial ownership interests. See "The Offered Bonds – Book-Entry Only System."

Redemption

Optional Special Redemption

General. The Offered Bonds are subject to special redemption, in whole or in part, at any time, at the option of the Authority, at a Redemption Price equal to the principal amount thereof, plus accrued interest to the redemption date, from:

- (a) the proceeds of the Offered Bonds available for the financing of Mortgage Loans that are not applied to the financing of Mortgage Loans;
- (b) Recoveries of Principal received by or on behalf of the Authority attributable to any Series of Bonds, but excluding the proceeds of the sale of Mortgage Loans unless such Mortgage Loans are in default in accordance with their terms, are sold to preclude the interest on the Bonds from being includible in the gross income of the recipients thereof for federal income tax purposes, violate requirements of the Program, or are sold to protect the interests of Bondowners as determined by the Authority, except with respect to the 2006 Subseries C-2 Bonds due February 1, 2037, which are not subject to redemption under this paragraph (b) prior to July 27, 2013, unless such redemption is required to comply with the Authority's tax covenants; and
- (c) Revenues (including Transfer Amounts but not Recoveries of Principal), commitment fees and other similar receipts and amounts transferred from the Reserve Fund in excess of the Reserve Requirement, attributable to any Series of Bonds, except with respect to

the 2006 Subseries C-2 Bonds due February 1, 2037, which are not subject to redemption under this paragraph (c) prior to July 27, 2013, unless such redemption is required to comply with the Authority's tax covenants.

Additional special redemptions from the sources in paragraphs (b) and (c) may be required by the provisions described below under the caption "Code Required Redemptions" subject to the limitations stated under that caption.

Selection of Bonds. The amounts and maturity dates of any Offered Bonds to be redeemed pursuant to any optional special redemption as provided above will be determined at the discretion of the Authority, as provided in a written direction to the Trustee, accompanied by a Compliance Certificate or Cash Flow Certificate, as appropriate, giving effect to such redemption. The amounts and maturity dates of any Offered Bonds to be redeemed pursuant to any optional special redemption as provided above is also subject to the redemption requirements described below under the subcaption "Sinking Fund Redemption."

Amounts Available for Redemption. The actual amounts available for use by the Authority to redeem pursuant to these optional special redemption provisions will depend upon a variety of factors, including, among others: (i) the Authority's right to determine from which Series Program Account it will purchase Mortgage Loans or portions of Mortgage Loans; (ii) the Authority's right to use moneys described in subparagraphs (b) and (c) above to redeem other Bonds of any Series, to the extent any such Bonds are not otherwise protected from such redemption; and (iii) the Code requirement to redeem the Offered Bonds from unexpended proceeds or Recoveries of Principal as described below under the subcaption "Code Required Redemptions."

Code Required Redemptions

To the extent such redemptions are required to comply with the Authority's tax covenants, the Offered Bonds are subject to mandatory redemption, in whole or in part, at any time, at a Redemption Price equal to the principal amount thereof, plus accrued interest to the redemption date, from: (i) certain unexpended proceeds of the 2006 Subseries C-2 Bonds required to be used to make Mortgage Loans which have not been so used within 42 months after the date of issuance of the Offered Bonds or bonds refunded by the Offered Bonds (or original bonds in a series of refundings), and (ii) certain regularly scheduled principal repayments ("Principal Repayments") and Recoveries of Principal from Mortgage Loans financed with proceeds of the Offered Bonds, which amounts are received ten years after the date of issuance and delivery of the Offered Bonds or bonds refunded by of the Offered Bonds (or original bonds in a series of refundings). Notwithstanding the foregoing, no 2006 Subseries C-2 Bonds due February 1, 2037 shall be so redeemed from sources described in subparagraph (ii) above prior to July 27, 2013 unless all 2006 Series C Bonds have been redeemed or paid at maturity except for 2006 Subseries C-2 Bonds due February 1, 2037.

In the absence of any change in current laws or regulations, the Authority will fulfill its obligations pursuant to subparagraph (ii) by periodically exercising its right to undertake Optional Special Redemption of the Offered Bonds with, at a minimum and subject to certain exceptions for amounts under \$250,000, the portion of the "Net 2006 Series C Restricted

Principal Receipts" (based on the following defined terms) that has been available for at least six months.

2006 Series C Restricted Principal Receipts. "2006 Series C Restricted Principal Receipts" means the percentage of Principal Repayments and Recoveries of Principal on Mortgage Loans made with or attributable to the proceeds of the 2006 Series C Bonds as shown on the following table for the periods indicated.

| Period (dates inclusive) | Percentages |
|--------------------------|--------------------|
| 7/27/2006 - 9/02/2006 | 21.49115% |
| 9/03/2006 - 12/18/2006 | 21.49756% |
| 12/19/2006 - 4/07/2007 | 21.56050% |
| 4/08/2007 - 7/06/2007 | 21.66959% |
| 7/07/2007 - 8/20/2007 | 21.78803% |
| 8/21/2007 - 12/16/2008 | 21.79008% |
| 12/17/2008 - 7/28/2009 | 21.79117% |
| 7/29/2009 - 10/26/2009 | 22.84405% |
| 10/27/2009 - 1/25/2010 | 22.88665% |
| 1/26/2010 - 6/06/2010 | 22.88685% |
| 6/07/2010 - 7/25/2010 | 22.89143% |
| 7/26/2010 - 10/25/2010 | 22.90661% |
| 10/26/2010 - 3/26/2011 | 22.99034% |
| 3/27/2011 - 7/23/2011 | 23.09043% |
| 7/24/2011 - 1/22/2012 | 23.19445% |
| 1/23/2012 - 7/12/2014 | 23.23644% |
| 7/13/2014 - 7/26/2016 | 23.42800% |
| 7/27/2016 - 8/01/2037 | 100.0000% |

Net 2006 Series C Restricted Principal Receipts. "Net 2006 Series C Restricted Principal Receipts" means, with respect to any date, an amount equal to the difference between (i) the 2006 Series C Restricted Principal Receipts theretofore received but not applied, and (ii) the principal amount of the 2006 Series C Bonds scheduled to mature or subject to sinking fund redemption on such redemption date (or, if none of those Bonds are scheduled to mature or subject to sinking fund redemption on such redemption date, a pro rata portion of the next subsequent scheduled maturity amount or sinking fund requirement of those Bonds).

Excess Principal Receipts

Any Principal Repayments and Recoveries of Principal on Mortgage Loans made with or attributable to the proceeds of the Offered Bonds received that are not required (i) to provide for payment of the principal amount of the 2006 Series C Bonds scheduled to mature or subject to sinking fund redemption, or (ii) to be used to redeem the Offered Bonds, as described above ("2006 Series C Excess Principal Receipts") may, in the Authority's discretion, subject to the requirements of the Resolution, be applied to the purchase of additional Mortgage Loans or applied to the special redemption of Outstanding Bonds as described above in subparagraphs (b) and (c) under the subcaption "Optional Special Redemption".

Sinking Fund Redemption

The 2006 Subseries C-1 Bonds maturing on August 1, 2017, are subject to mandatory redemption in part by lot, on February 1 and August 1 at the times and in the amounts shown below, at a Redemption Price equal to the principal amount of such 2006 Subseries C-1 Bonds so redeemed plus accrued interest to the date of redemption, without premium:

| Redemption Date | Sinking Fund <u>Requirement</u> |
|-----------------------------|------------------------------------|
| February 1, 2017 | \$ 1,285,000 |
| August 1, 2017 [†] | 1,335,000 |

_

[†] Final maturity

The 2006 Subseries C-2 Bonds maturing on August 1, 2021, are subject to mandatory redemption in part by lot, on February 1 and August 1 at the times and in the amounts shown below, at a Redemption Price equal to the principal amount of such 2006 Subseries C-2 Bonds so redeemed plus accrued interest to the date of redemption, without premium:

| Redemption Date | Sinking Fund <u>Requirement</u> |
|-----------------------------|------------------------------------|
| February 1, 2018 | \$ 1,245,000 |
| August 1, 2018 | 1,410,000 |
| February 1, 2019 | 1,455,000 |
| August 1, 2019 | 1,500,000 |
| February 1, 2020 | 1,550,000 |
| August 1, 2020 | 1,600,000 |
| February 1, 2021 | 1,650,000 |
| August 1, 2021 [†] | 1,705,000 |

[†] Final maturity

The 2006 Subseries C-2 Bonds maturing on August 1, 2027, are subject to mandatory redemption in part by lot, on February 1 and August 1 at the times and in the amounts shown below, at a Redemption Price equal to the principal amount of such 2006 Subseries C-2 Bonds so redeemed plus accrued interest to the date of redemption, without premium:

| Redemption Date | Sinking Fund <u>Requirement</u> |
|-----------------------------|------------------------------------|
| February 1, 2022 | \$ 1,760,000 |
| August 1, 2022 | 1,815,000 |
| February 1, 2023 | 1,875,000 |
| August 1, 2023 | 1,935,000 |
| February 1, 2024 | 1,995,000 |
| August 1, 2024 | 2,060,000 |
| February 1, 2025 | 2,130,000 |
| August 1, 2025 | 2,195,000 |
| February 1, 2026 | 2,265,000 |
| August 1, 2026 | 2,340,000 |
| February 1, 2027 | 2,415,000 |
| August 1, 2027 [†] | 2,490,000 |

13

[†] Final maturity

The 2006 Subseries C-2 Bonds maturing on August 1, 2031, are subject to mandatory redemption in part by lot, on February 1 and August 1 at the times and in the amounts shown below, at a Redemption Price equal to the principal amount of such 2006 Subseries C-2 Bonds so redeemed plus accrued interest to the date of redemption, without premium:

| Redemption Date | Sinking Fund <u>Requirement</u> |
|-----------------------------|------------------------------------|
| February 1, 2028 | \$2,575,000 |
| August 1, 2028 | 2,655,000 |
| February 1, 2029 | 2,740,000 |
| August 1, 2029 | 2,830,000 |
| February 1, 2030 | 2,920,000 |
| August 1, 2030 | 3,010,000 |
| February 1, 2031 | 3,115,000 |
| August 1, 2031 [†] | 3,210,000 |

† Final maturity

The 2006 Subseries C-2 Bonds maturing on February 1, 2037, are subject to mandatory redemption in part by lot, on February 1 and August 1 at the times and in the amounts shown below, at a Redemption Price equal to the principal amount of such 2006 Subseries C-2 Bonds so redeemed plus accrued interest to the date of redemption, without premium:

| Redemption Date | Sinking Fund <u>Requirement</u> |
|-------------------------------|------------------------------------|
| February 1, 2032 | \$ 805,000 |
| August 1, 2032 | 835,000 |
| February 1, 2033 | 860,000 |
| August 1, 2033 | 885,000 |
| February 1, 2034 | 915,000 |
| August 1, 2034 | 945,000 |
| February 1, 2035 | 980,000 |
| August 1, 2035 | 1,005,000 |
| February 1, 2036 | 1,040,000 |
| August 1, 2036 | 1,075,000 |
| February 1, 2037 [†] | 655,000 |

[†] Final maturity

The 2006 Subseries C-2 Bonds maturing on August 1, 2037, are subject to mandatory redemption in part by lot, on February 1 and August 1 at the times and in the amounts shown below, at a Redemption Price equal to the principal amount of such 2006 Subseries C-2 Bonds so redeemed plus accrued interest to the date of redemption, without premium:

| Redemption Date | Sinking Fund <u>Requirement</u> |
|-----------------------------|------------------------------------|
| February 1, 2032 | \$ 2,510,000 |
| August 1, 2032 | 2,585,000 |
| February 1, 2033 | 2,670,000 |
| August 1, 2033 | 2,760,000 |
| February 1, 2034 | 2,845,000 |
| August 1, 2034 | 2,935,000 |
| February 1, 2035 | 3,030,000 |
| August 1, 2035 | 3,130,000 |
| February 1, 2036 | 3,230,000 |
| August 1, 2036 | 3,330,000 |
| February 1, 2037 | 2,045,000 |
| August 1, 2037 [†] | 2,480,000 |

16

[†] Final maturity

Optional Redemption

On or after February 1, 2016, the Offered Bonds (other than the Offered Bonds maturing serially on or prior to February 1, 2016) maturing after that date may be called for redemption at par, plus accrued interest, if any, to the date fixed for redemption, at the option of the Authority, in any order of maturity and by lot within a maturity, in whole or in part on any date, from any moneys available for such purpose.

Early Redemption Risks

The Offered Bonds will be subject to optional, special or mandatory redemption prior to maturity from time to time upon the occurrence of any one of a number of events or the exercise of any one of a number of options pursuant to the Resolution, including, without limitation, special redemptions from proceeds not applied to the financing of Mortgage Loans, from Recoveries of Principal with respect to Mortgage Loans originated from proceeds of the Offered Bonds or other Bonds, and from Revenues. Some of the events that may result in or contribute to early redemption of the Offered Bonds are discussed briefly below.

Redemption Risks from Nonorigination of Mortgage Loans

The Resolution provides for the redemption from time to time of a portion of the Offered Bonds from the unexpended proceeds in the event that the Authority does not expend such funds to purchase Mortgage Loans. Such redemption may become mandatory if the Authority does not expend certain amounts prior to certain required redemption dates.

Redemption from unexpended proceeds generally occurs in a declining residential mortgage loan interest rate environment when, after the issuance of bonds and the setting of the interest rate or the permitted range of interest rates on the Mortgage Loans, mortgage interest rates fall to a level where market rate loans are more attractive than Mortgage Loans made available from proceeds of the Bonds. The last Bonds of the Authority to be redeemed from unexpended proceeds were 1995 Subseries A-2, of which \$17,566 were redeemed on August 1, 1997. The Authority's staff continuously reviews offered Mortgage Loan interest rates under the Program and has established procedures allowing it to adjust such interest rates as appropriate within certain limitations established by the Resolution and the Code, as noted in "THE PROGRAM - General."

Certain local governments and authorities in the State, including the Authority, have issued and may in the future issue single-family housing bonds and issue mortgage credit certificates to assist in the financing of single-family mortgage loans. Any such issuance or other competitive source of mortgage loan financing, if made under a mortgage loan program having less restrictive eligibility requirements, more favorable interest rates or other terms more attractive than those offered under the Program may adversely affect the ability of mortgage lenders to originate Mortgage Loans under the Program.

The Authority does not know what changes in market interest rates for mortgage loans or in the availability of competing governmental programs will occur after the issuance of the Offered Bonds or what impact any such changes may have on the acquisition of the Mortgage Loans to be financed with proceeds of the Offered Bonds or whether the limitations established

by the Resolution and the Code will permit the Authority to adjust the interest rate for Mortgage Loans so as to remain sufficiently competitive in the market place.

Redemption Risks from Prepayments of Mortgage Loans and Other Excess Revenues

Prepayments of mortgage loans are subject to demographic trends, fluctuations in the general domestic interest rate climate and other economic conditions, which affect the economic incentive to prepay. The Authority cannot predict at what rate prepayments will be received with respect to the Mortgage Loans financed under the Resolution.

The average life of the Offered Bonds will vary as a result of various factors including the actual prepayment experience on Mortgage Loans financed under the Resolution. Such prepayments and certain other excess Revenues under the Resolution may be applied, under certain circumstances, regardless of Series source, in accordance with the Resolution to effect redemptions of Offered Bonds or other Bonds. In certain circumstances, such redemptions and the selection of Bonds to be redeemed are required by the Resolution. In other circumstances, such redemptions and/or the selection of Bonds to be redeemed are permitted by the Resolution if so directed by the Authority at its election. In certain events, the Authority may direct the Trustee to "cross-call" Bonds by applying prepayments of Mortgage Loans financed under one Series Resolution or other excess Revenues to redeem Bonds of another Series. For the past several years, the Authority has routinely cross-called Bonds in this manner. Any unscheduled redemptions of Offered Bonds from prepayments or other excess Revenues (which may include cross-calls, if permitted) will affect the average life of the Offered Bonds.

In addition to the operation of the provisions of the Resolution governing redemptions from prepayments, other factual circumstances that occur over time will impact the average life of the Offered Bonds due to a number of factors, including, without limitation, the actual rate of prepayments of the Mortgage Loans, the occurrence of delinquencies, defaults, acceleration and foreclosures of the Mortgage Loans, and the requirements of the Code as to application of prepayments of the Mortgage Loans. The Authority makes no representation as to the receipt of prepayments as of any date or as to the overall rate of prepayment of the Mortgage Loans or as to future redemptions of the Offered Bonds except as required under the Resolution.

<u>Projected Percentages of Initial Principal Balance Outstanding and Weighted Average</u> <u>Lives of Offered Term Bonds</u>

Projected Percentages of Initial Principal Balance Outstanding refers to the principal balance of a security that will be outstanding on a specified date expressed as a percentage of the initial principal of such security. Projected weighted average life refers to the average amount of time that will elapse from the date of issuance of a security to the date of projected payment to the investor of each dollar paid in net reduction of principal of such security (assuming no losses). Set forth in Appendix B-2 are projected weighted average lives and projected percentages of initial principal balance outstanding for each of the Offered Bonds which is a Term Bond (the "Offered Term Bonds") under a number of different scenarios, each such scenario representing a unique combination of Mortgage Loan Assumptions and Authority Option Assumptions, as described in Appendix B-2. The information set forth in Appendix B-2 presents the projected percentages of initial principal balance outstanding for the Offered Term Bonds as of August 1 of each year. Information has also been prepared that presents the

projected percentages of initial principal balance outstanding for the Offered Term Bonds as of both February 1 and August 1 of each year (the "Expanded Appendix B-2"). The Expanded Appendix B-2 may be obtained from the Underwriters upon request.

IT SHOULD BE CAUTIONED THAT THE PROJECTIONS CONTAINED IN APPENDIX B-2 (AND THE EXPANDED APPENDIX B-2) ARE NOT PREDICTIONS BUT CALCULATIONS MADE ON THE BASIS OF ASSUMPTIONS NOT DESIGNED TO **PROJECT** ACTUAL WEIGHTED **AVERAGE** LIVES **ACTUAL** OR PERCENTAGES OF INITIAL PRINCIPAL BALANCE OUTSTANDING. projections are hypothetical in nature and are provided only to give a general sense of how the principal cash flows might behave under varying Mortgage Loan Assumptions and varying Authority Option Assumptions. It is not expected that the Mortgage Loans will actually prepay in conformance with any of the prepayment assumptions represented in the Mortgage Loan Assumptions. Nor is it expected that the Authority will actually consistently exercise its options under the Resolution in conformance with any of the rules represented in the Authority Option Assumptions. Any difference between such Mortgage Loan Assumptions and the actual characteristics and performance of the Mortgage Loans or between the Authority Option Assumptions and the actual use of such options will cause the actual weighted average lives and actual percentages of initial principal balance outstanding of the Offered Term Bonds to differ (which difference could be material) from the projected weighted average lives and projected percentages of initial principal balance outstanding in the Appendix B-2 and the Expanded Appendix B-2. The Authority makes no representation as to the reasonableness of either the Mortgage Loan Assumptions (which may vary from historical experience) or the Authority Option Assumptions (which may vary from the Authority's past practices) and makes no representation that the projected weighted average lives and projected percentages of initial principal balance outstanding set forth in the Appendix B-2 and the Expanded Appendix B-2 will reflect the actual course of events.

General Redemption Provisions

As long as a Series of Bonds are held by Cede & Co., as nominee of DTC, notice of any redemption of such Series of Bonds will be mailed not less than 30 days and not more than 90 days prior to the date set for redemption. Such notices will be furnished to DTC. The Authority has been informed that DTC will in turn forward the information to the participants (as defined below), which will then provide the appropriate notification to correspondents and beneficial owners (as defined below). Failure to so mail any such notice to DTC or any Bondowner (as defined below) will not affect the validity of the proceedings for the applicable Series of Bonds. Failure of DTC or any participant to provide notice to any beneficial owner will not affect the validity of the proceedings for the redemption of the applicable Series of Bonds.

If a Series of Bonds are not held by the nominee of DTC or the nominee of any successor securities depository, notice of any redemption will be mailed at least 30 days but no more than 90 days prior to the date established for the redemption of Bonds to the Bondowners of the Bonds, or portions thereof, to be redeemed at their addresses as they appear on the registry books of the Authority. Redemption notices shall be sent by first-class mail and, in addition, by certified mail, return receipt requested, to registered owners of \$1 million or more in principal of Bonds. Such notice will specify the Redemption Price, the redemption date, the place or places where amounts due upon redemption will be payable, the maturities and the distinctive numbers (e.g., CUSIP numbers), if any, of the Bonds to be redeemed and, if less than all of the Bonds of a given maturity are to be redeemed, the portion of the principal amounts to be redeemed. The notice of redemption may be conditional. If conditional, the notice shall set forth in summary terms the conditions precedent to such redemption and that if such conditions shall not have been satisfied on or prior to the redemption date, such notice shall be of no force and effect and such Bonds shall not be redeemed. The mailing of such notice will be a condition precedent to redemption, provided that any notice that is mailed in accordance with the General Resolution will be conclusively presumed to have been duly given whether or not the Bondowners actually received such notice, and failure to give notice by mail, or any defect in such notice, to the Bondowner of any Bond designated for redemption in whole or in part will not affect the validity of the proceedings for the redemption of any Bonds.

Regardless of whether the Bonds of a Series are held by the nominee of DTC or the nominee of any successor securities depository, the General Resolution requires that notice be given to Bondowners within 30 days after the Trustee has received from the Authority written notice of an Event of Default under of the General Resolution. For purposes of these provisions, a beneficial owner is as defined below, *provided* that such beneficial ownership is established to the satisfaction of the Trustee.

The Bonds selected for redemption and redeemed in part from time to time shall be redeemed in one or more units of \$5,000 of principal of such Bonds at maturity. The Bonds or portions thereof so called for redemption will become due and payable at the applicable Redemption Price, plus accrued interest, if any, to the date fixed for redemption. If, on the redemption date, money for the redemption of all the Bonds or portions thereof to be redeemed, together with interest to the redemption date, is held by the Trustee and Paying Agents so as to be available therefor on such date (or, in the case of interest, has been mailed to the Bondowners)

and if notice of redemption has been given as aforesaid, then, from and after the date fixed for redemption, interest on the Bonds or portions thereof so called for redemption will cease to accrue and become payable.

Pursuant to the Resolution, the Trustee, upon receipt of an Authority Request accompanied by a Compliance Certificate or a Cash Flow Certificate, as appropriate, may purchase Bonds from amounts on deposit in the Redemption Account at the most advantageous price obtainable with reasonable diligence, such price not to exceed the Redemption Price plus accrued interest that would be payable on (i) the next redemption date, if such Bonds are then redeemable, or (ii) on the date such Bonds are first redeemable.

Any Bonds to be purchased or redeemed, other than pursuant to Sinking Fund Requirements, will be purchased or redeemed by the Fiscal Agent upon written direction of the Authority accompanied by a Compliance Certificate or Cash Flow Certificate, as appropriate, giving effect to such redemption or purchase.

If less than all of the Bonds of one maturity are called for redemption, the particular Bonds of such maturity to be redeemed will be selected by lot not later than 45 days prior to the date fixed for redemption; *provided* that (1) the portion of any Bonds to be redeemed is in the principal amount of \$5,000 or a multiple thereof and (2) in selecting Bonds for purchase upon redemption, each Bond of the applicable Series will be treated as representing that number of Bonds that is obtained by dividing the principal amount of such Bond by \$5,000. So long as the Bonds are held by a nominee of DTC, DTC will determine the method of allocating the redemption among the beneficial owners of the series and maturity of such Bonds to be redeemed.

Book-Entry Only System

The information in this section concerning DTC and DTC's book-entry only system has been obtained from sources the Authority and the Underwriters believe to be reliable, but neither the Authority nor the Underwriters take any responsibility for the accuracy or completeness thereof.

DTC will act as securities depository for the Bonds. The Bonds will be issued as fully registered securities registered in the name of Cede & Co. (DTC's partnership nominee) or such other name as may be requested by an authorized representative of DTC. One fully-registered Bond certificate will be issued for each maturity of the Bonds of each Subseries, each in the aggregate principal amount of such maturity, and will be deposited with DTC.

DTC, the world's largest depository, is a limited-purpose trust company organized under the New York Banking Law, a "banking organization" within the meaning of the New York Banking Law, a member of the Federal Reserve System, a "clearing corporation" within the meaning of the New York Uniform Commercial Code, and a "clearing agency" registered pursuant to the provisions of Section 17A of the Securities Exchange Act of 1934. DTC holds and provides asset servicing for over 2 million issues of U.S. and non-U.S. equity issues, corporate and municipal debt issues, and money market instruments from over 85 countries that DTC participants ("Direct Participants") deposit with DTC. DTC also facilitates the post-trade settlement among Direct Participants of sales and other securities transactions in deposited

securities through electronic computerized book-entry transfers and pledges between Direct Participants' accounts. This eliminates the need for physical movement of securities certificates. Direct Participants include both U.S. and non-U.S. securities brokers and dealers, banks, trust companies, clearing corporations, and certain other organizations. DTC is a wholly-owned subsidiary of The Depository Trust & Clearing Corporation ("DTCC"). DTCC, in turn, is owned by a number of Direct Participants of DTC and Members of the National Securities Clearing Corporation, Government Securities Clearing Corporation, MBS Clearing Corporation, and Emerging Markets Clearing Corporation (NSCC, GSCC, MBSCC, and EMCC, also subsidiaries of DTCC), as well as by the New York Stock Exchange, Inc., the American Stock Exchange LLC, and the National Association of Securities Dealers, Inc. Access to the DTC system is also available to others such as both U.S. and non-U.S. securities brokers and dealers, banks, trust companies, and clearing corporations that clear through or maintain a custodial relationship with a Direct Participant, either directly or indirectly ("Indirect Participants"). DTC has Standard & Poor's highest rating: AAA. The DTC Rules applicable to its Participants are on file with the Securities and Exchange Commission. More information about DTC can be found at www.dtcc.com.

Purchases of Bonds under the DTC system must be made by or through Direct Participants, which will receive a credit for the Bonds on DTC's records. The ownership interest of each actual purchaser of each Bond ("Beneficial Owner") is in turn to be recorded on the Direct and Indirect Participants' records. Beneficial Owners will not receive written confirmation from DTC of their purchase. Beneficial Owners are, however, expected to receive written confirmations providing details of the transaction, as well as periodic statements of their holdings, from the Direct or Indirect Participant through which the Beneficial Owner entered into the transaction. Transfers of ownership interests in Bonds are to be accomplished by entries made on the books of Direct and Indirect Participants acting on behalf of Beneficial Owners. Beneficial Owners will not receive certificates representing their ownership interests in the Bonds, except in the event that use of the book-entry system for the Bonds is discontinued.

To facilitate subsequent transfers, all Bonds deposited by Direct Participants with DTC are registered in the name of DTC's partnership nominee, Cede & Co, or such other name as may be requested by an authorized representative of DTC. The deposit of Bonds with DTC and their registration in the name of Cede & Co. or such other DTC nominee do not effect any change in beneficial ownership. DTC has no knowledge of the actual Beneficial Owners of the Bonds; DTC's records reflect only the identity of the Direct Participants to whose accounts such Bonds are credited, which may or may not be the Beneficial Owners. The Direct and Indirect Participants will remain responsible for keeping account of their holdings on behalf of their customers.

Conveyance of notice and other communications by DTC to Direct Participants, by Direct Participants to Indirect Participants, and by Direct Participants and Indirect Participants to Beneficial Owners will be governed by arrangements among them, subject to any statutory or regulatory requirements as may be in effect from time to time.

Redemption notices shall be sent to DTC. If less than all of the Bonds of a Series within a maturity are being redeemed, DTC's practice is to determine by lot the amount of the interest of each Direct Participant in such maturity to be redeemed.

Neither DTC nor Cede & Co. (nor any other DTC nominee) will consent or vote with respect to the Bonds unless authorized by a Direct Participant in accordance with DTC's Procedures. Under its usual procedures, DTC mails an Omnibus Proxy to the Authority as soon as possible after the record date. The Omnibus Proxy assigns Cede & Co.'s consenting or voting rights to those Direct Participants to whose accounts the Bonds are credited on the record date (identified in a listing attached to the Omnibus Proxy).

Principal and interest payments (including redemption proceeds) on the Bonds will be made to Cede & Co., or such other nominee as may be requested by an authorized representative of DTC. DTC's practice is to credit Direct Participants' accounts upon DTC's receipt of funds and corresponding detail information from the Trustee or the Authority, on payable date in accordance with their respective holdings shown on DTC's records. Payments by Participants to Beneficial Owners will be governed by standing instructions and customary practices, as is the case with securities held for the accounts of customers in bearer form or registered in "street name," and will be the responsibility of such Participant and not of DTC, the Trustee or the Authority, subject to any statutory or regulatory requirements as may be in effect from time to time. Payment of principal and interest (including redemption proceeds) to Cede & Co. (or such other nominee as may be requested by an authorized representative of DTC) is the responsibility of the Authority or the Trustee, disbursement of such payments to Direct Participants will be the responsibility of DTC, and disbursement of such payments to the Beneficial Owners will be the responsibility of Direct and Indirect Participants.

A Beneficial Owner shall give notice to elect to have its Bonds purchased or tendered, through its Participant, to the Tender Agent, and shall effect delivery of such Bonds by causing the Direct Participant to transfer the Participant's interest in the Bonds, on DTC's records, to the Tender Agent. The requirement for physical delivery of Bonds in connection with an optional tender or a mandatory purchase will be deemed satisfied when the ownership rights in the Bonds are transferred by Direct Participants on DTC's records and followed by a book-entry credit of tendered Bonds to the Tender Agent's DTC account.

DTC may discontinue providing its services as securities depository with respect to the Bonds of a Series at any time by giving reasonable notice to the Authority or the Trustee. Under such circumstances, in the event that a successor securities depository is not obtained, certificates for the affected Bonds are required to be printed and delivered.

The Authority may decide to discontinue use of the system of book-entry transfers through DTC (or a successor securities depository). In that event, certificates for the affected Bonds will be printed and delivered.

The information in this section concerning DTC and DTC's book-entry system has been obtained from sources that the Authority believes to be reliable, but the Authority takes no responsibility for the accuracy thereof.

THE TRUSTEE, ANY PAYING AGENT AND THE AUTHORITY WILL NOT HAVE ANY RESPONSIBILITY OR OBLIGATION TO ANY PARTICIPANT, ANY PERSON CLAIMING A BENEFICIAL OWNERSHIP INTEREST IN ANY BOND UNDER OR THROUGH DTC OR ANY PARTICIPANT, OR ANY OTHER PERSON THAT IS NOT SHOWN ON THE REGISTRATION BOOKS OF THE TRUSTEE AS BEING A BONDOWNER, WITH RESPECT TO THE ACCURACY OF ANY RECORDS MAINTAINED BY DTC OR

ANY PARTICIPANT, THE PAYMENT BY DTC OR ANY PARTICIPANT OF ANY AMOUNT IN RESPECT OF PRINCIPAL OF OR PREMIUM, IF ANY, OR INTEREST ON ANY BOND, ANY NOTICE THAT IS REQUIRED TO BE GIVEN TO BONDOWNERS UNDER THE RESOLUTION (EXCEPT IN CONNECTION WITH CERTAIN NOTICES OF DEFAULT AND REDEMPTION), THE SELECTION BY DTC OR ANY PARTICIPANT OF ANY PERSON TO RECEIVE PAYMENT IN THE EVENT OF A PARTIAL REDEMPTION OF THE BONDS, OR ANY CONSENT GIVEN OR OTHER ACTION TAKEN BY DTC OR ITS NOMINEE AS THE REGISTERED OWNER OF THE BONDS.

Fiscal Agent and Trustee

The Authority has consolidated all paying agent, registration, transfer and exchange functions for all of its outstanding bonds in a fiscal agent (the "Fiscal Agent") appointed from time to time by the Authority. Currently, the Fiscal Agent for the Bonds is J.P. Morgan Trust Company, N.A., Chicago, Illinois. The Authority reserves the right to remove and appoint successor Fiscal Agents upon the same terms and in the same manner as it may remove, and appoint, successor Trustees. All paying agent, registration, transfer and exchange functions with respect to the Offered Bonds will be performed by the Fiscal Agent.

J.P. Morgan Trust Company, N.A., Chicago, Illinois, also serves as Trustee under the General Resolution.

The Resolution provides for the Trustee to perform certain duties with respect to the Bonds, including the Offered Bonds. The Trustee will perform certain fiduciary duties for the Bondowners, such as maintaining the funds and accounts established under the Resolution. The foregoing notwithstanding, the duties of the Trustee to the Bondowners of the Offered Bonds will run solely to DTC or its nominee as the registered owner of the Offered Bonds, except in connection with certain notices of default and redemption.

ASSUMPTIONS REGARDING REVENUES, DEBT SERVICE REQUIREMENTS AND PROGRAM EXPENSES

General

The Authority made certain assumptions, including those set forth under this caption, in establishing the principal amounts of and the maturities and Sinking Fund Requirements with respect to the Offered Bonds and the Prior Bonds.[†]

The Authority expects scheduled Mortgage Loan payments, together with Recoveries of Principal, if any, regularly scheduled payments received under Interest Rate Protection Agreements, and other moneys and securities held under the General Resolution and the income thereon, will be sufficient to pay, when due, Expenses of the Program and the debt service

Assumptions used to establish the principal amounts of and the maturities and Sinking Fund Requirements with respect to Convertible Option Bonds that are Outstanding, if any, will be made as those bonds, or portions thereof, are converted to bear interest at a Fixed Rate. See "SECURITY AND SOURCES OF PAYMENT FOR THE BONDS - Proceeds of Convertible Option Bonds."

attributable to the Offered Bonds and the Prior Bonds (or, in certain cases, regularly scheduled payments due under Interest Rate Protection Agreements). In forming this expectation, the Authority has not considered the issuance of Additional Bonds or the application or investment of the proceeds thereof; however, a condition to issuing such Additional Bonds is the filing of a Cash Flow Certificate accompanied by a Rating Certificate. Because all Bonds issued under the General Resolution (other than Subordinate Bonds) will rank equally and ratably with the Offered Bonds and the Prior Bonds with respect to the security afforded by the General Resolution, availability of money for repayment of the Offered Bonds and the Prior Bonds could be significantly affected by the issuance, application, and investment of proceeds of Additional Bonds.

The maturities and Sinking Fund Requirements of the Offered Bonds and the Prior Bonds were established based on the assumption that there would be minimal prepayments or other Recoveries of Principal of the Mortgage Loans purchased with the proceeds of the Offered Bonds and the Prior Bonds. The Authority expects that actual Recoveries of Principal on the Mortgage Loans will be higher than the assumed level, and any such Recoveries of Principal may be applied to the special redemption of the Offered Bonds and the Prior Bonds. See "The Offered Bonds—Redemption."

The Authority believes it is reasonable to make the assumptions set forth below, but can give no assurance that the actual receipt of moneys will correspond to estimated Revenues available to pay the debt service on and the Expenses incurred in connection with the Offered Bonds and the Prior Bonds. Among these assumptions are assumptions as to changes in interest rates of the variable rate bonds.

For a description of the circumstances under which the Authority may change the assumptions described in this Official Statement, see "SUMMARY OF CERTAIN PROVISIONS OF THE GENERAL RESOLUTION – Compliance Certificates and Cash Flow Certificates."

Mortgage Loans

The Cash Flow Certificates delivered in connection with the issuance of the Prior Bonds and to be delivered in connection with the issuance of the Offered Bonds include the assumptions that (i) the Authority intends to use all of the moneys deposited in the respective Series Program Accounts (net of Costs of Issuance) to purchase Mortgage Loans and Mortgage Certificates, (ii) each Mortgage Loan will have level debt service payments with a term that does not exceed 30 years, and (iii) payments on Mortgage Loans will be received on the 30th day following their scheduled payment dates.

The Cash Flow Certificates delivered in connection with the issuance of the Prior Bonds included, and the Cash Flow Certificate to be delivered in connection with the issuance of the Offered Bonds will include, assumptions that the Authority intended or intends to purchase Mortgage Loans (or allocated portions of Mortgage Loans) at certain rates of interest (or ranges of rates of interest) per annum, including Mortgage Loans that bear interest at below market rates pursuant to special programs of the Authority. The Authority from time to time adjusts the interest rates at which it will purchase Mortgage Loans from the original interest rates established at the time of issuance of the various Series of Bonds. See "The Program."

The Cash Flow Certificates delivered in connection with the issuance of the Prior Bonds and to be delivered in connection with the issuance of the Offered Bonds also include the assumptions that the Servicers (in this Official Statement after defined) of the Mortgage Loans will be paid a servicing fee, for Mortgage Loans for which reservations were made prior to January 1, 2005, of 3/8 of one percent per annum and for Mortgage Loans for which reservations were made on and after January 1, 2005, of ½ of one percent per annum, in each case of the outstanding principal balance of the applicable Mortgage Loan, computed and paid monthly. See "THE PROGRAM – Loan Servicing."

In preparing such Cash Flow Certificates, the Authority also assumed that (i) losses on defaulted First Mortgage Loans, including foreclosures, will not exceed insurance coverage (subject to any applicable Deductible) and recoveries upon disposition of First Mortgage Loans, (ii) any applicable Deductible will be fully drawn upon and paid from Pledged Property immediately upon purchase of the First Mortgage Loans, and (iii) 1/3 of the original principal amount of each Second Mortgage Loan will result in a loss that will be paid from Pledged Property over a three-year period beginning on the date of purchase of such Second Mortgage Loan. See "Security and Sources of Payment for the Bonds – Mortgage Loans" and "Summary of Certain Mortgage Insurance and Illinois Foreclosure Procedures" in Appendix C.

Certain Investments

Amounts on deposit in the Program Fund, the Revenue Fund, the Reserve Fund and other Funds and Accounts established under the General Resolution and the related Series Resolutions allocable to the Bonds have generally been invested in Investment Obligations consisting of collateralized demand repurchase agreements that have one-day demand of funds provisions (exercisable at the Authority's option). The collateral value must be maintained at least equal to 100 percent of the principal of and accrued interest on the invested funds by marking to market at least weekly. The counter-parties to the agreements are institutions whose unsecured debt securities are rated by each Rating Agency at least equal to the Ratings on the Bonds, or in the case of Program Fund investments, the highest short-term rating (without regard to any refinements or gradation). See "CERTAIN PROGRAM INFORMATION" attached as Appendix B-1 for certain additional information regarding investments under the Program including information on the Investment Obligations under which the proceeds of Prior Bonds and Offered Bonds are invested. Under the General Resolution, Investment Obligations may consist of investments other than collateralized demand repurchase agreements. See "SUMMARY OF CERTAIN PROVISIONS OF THE GENERAL RESOLUTION – Certain Definitions – *Investment Obligations*."

Expenses

All future Expenses with respect to the Prior Bonds and the Offered Bonds, including the expenses of the Trustee, premiums payable under the mortgage pool insurance policy and expenses of the Authority attributable to operating the Program are, in the case of the Prior

Currently, each of the collateralized demand repurchase agreements under the Program requires that the collateral value be maintained at 103 percent of the principal of and accrued interest on the invested funds by marking to market at least weekly.

Bonds, and will be, in the case of the Offered Bonds, fixed pursuant to the respective Cash Flow Certificates delivered upon the issuance of such Bonds and will be paid in full on a timely basis. The Authority may not subsequently increase such fixed amounts, without first filing with the Trustee a Cash Flow Certificate or Compliance Certificate, as appropriate.

SOURCES AND USES OF FUNDS

The estimated sources and uses of funds in connection with the issuance of the Offered Bonds after certain replacements previously described are as follows:

Sources

| Offered Bond Proceeds | \$125,000,000 |
|------------------------|----------------------|
| Authority Contribution | 1,212,855 |
| Total Sources | <u>\$126,212,855</u> |

Uses

| \$ 12,400,000 |
|----------------------|
| 112,600,000 |
| 0 |
| |
| 0 |
| 269,425 |
| 943,430 |
| <u>\$126,212,855</u> |
| |

¹ Proceeds will be used to refund a portion of the outstanding 2005 Subseries B-2 Bonds. Unexpended proceeds of the Bonds so refunded in the amount of \$12,400,000 will be deposited into the 2006 Series C Program Account.

SECURITY AND SOURCES OF PAYMENT FOR THE BONDS

General

The Bonds are special limited obligations of the Authority with a claim for payment solely from Pledged Property, as defined in the General Resolution. The Bonds are not general obligations of the Authority. The Bonds are not a debt of or guaranteed by the State or by the United States or any agency or instrumentality of the United States.

² The Series Reserve Requirement for the Offered Bonds is satisfied by amounts on deposit in the Reserve Fund in excess of the Series Reserve Requirement.

The Bonds are secured by a pledge and assignment and grant of a lien on and security interest in the Pledged Property. Pledged Property includes all Revenues, as defined in the General Resolution, including money received by or on behalf of the Authority or the Trustee representing principal and interest payments on Mortgage Loans, including, without limitation, Recoveries of Principal, interest earnings on Funds and Accounts held by the Trustee and the Authority's payment obligation with respect to Transfer Amounts. See "SECURITY AND SOURCES OF PAYMENT FOR THE BONDS — Transfer Amounts." Pledged Property also includes all Funds and Accounts held by the Trustee (other than the Rebate Accounts established by various Series Resolutions), and the Authority's right, title and interest in the Mortgage Loans (other than accrued interest on Mortgage Loans not purchased by the Authority). Pledged Property does not include amounts paid under Mortgage Loans as to which the obligor is required to be given a rebate or credit under federal income tax law, or amounts required to be paid as rebate to the United States. The pledge of Funds and Accounts established in a Series Resolution may be limited in purpose and time, as set forth in the Series Resolution.

THE AUTHORITY HAS DETERMINED BY RESOLUTION THAT SECTION 26.1 OF THE ACT, WHICH REQUIRES THE GOVERNOR TO SUBMIT TO THE GENERAL ASSEMBLY THE AMOUNT CERTIFIED BY THE AUTHORITY AS BEING REQUIRED TO PAY DEBT SERVICE ON ITS BONDS BECAUSE OF INSUFFICIENT MONEYS AVAILABLE FOR SUCH PAYMENT, SHALL NOT APPLY TO THE PRIOR BONDS OR THE OFFERED BONDS.

Mortgage Loans

Under the General Resolution, a Mortgage Loan must be evidenced by a note and secured by a mortgage or equivalent security on an owner-occupied residence in the State. If a Mortgage Loan is made for cooperative dwelling units, such Mortgage Loan may be evidenced by a note and secured by a lien on the related shares of stock in the cooperative housing corporation and the related proprietary lease. A Mortgage Loan includes any instrument evidencing an ownership interest in or security for such a loan, such as a Mortgage Certificate.

The General Resolution provides that the details of the Mortgage Loans, including security, payment provisions, maximum term, nature of residences, primary mortgage insurance and other credit support, loan-to-Property Value ratios and Supplemental Mortgage Coverage, if any, shall be determined by Series Program Determinations set forth in the related Series Resolution. Under the General Resolution, the Authority may amend or supplement a Series Resolution concerning the related Series Program Determinations upon filing a Cash Flow Certificate and Rating Certificate with the Trustee. See "SECURITY AND SOURCES OF PAYMENT FOR THE BONDS – Cash Flow Certificates and Rating Certificates."

For the Offered Bonds and the Prior Bonds, the respective Series Resolutions establish the following Program Determinations:

First Mortgage Loans. Each First Mortgage Loan must comply with the following requirements:

1. each First Mortgage Loan shall be a 30-year maximum term, level payment Mortgage Loan;

- 2. the original principal amount of each First Mortgage Loan, together with the principal amount of any Second Mortgage Loan, shall not exceed 110 percent of the Property Value (including financed improvements);
- 3. no conventional First Mortgage Loan shall have a loan-to-Property Value ratio in excess of 105 percent (97 percent in the case of prior Series Program Determinations and 95 percent in the case of Transferred Mortgage Loans);
- 4. each First Mortgage Loan that has a loan-to-Property Value ratio in excess of 80 percent at the time of origination shall (A) in the case of conventional First Mortgage Loans, be insured by a private mortgage insurer meeting the requirements set forth in paragraph (6) below so that the uninsured portion of such First Mortgage Loan shall not exceed 68 percent (72 percent in the case of Transferred Mortgage Loans) of the Property Value or (B) be subject to insurance or guaranty by FHA, VA, USDA or any other agency or instrumentality of the United States of America having similar powers to insure or guarantee mortgage loans;
- 5. the Authority may purchase First Mortgage Loans described in paragraph (4)(B) above only if it files with the Trustee a Cash Flow Certificate and a Rating Certificate, advising that the purchase of such First Mortgage Loans will not result in a reduction of the Ratings of the Bonds;
- 6. private mortgage insurance must be issued by a mortgage insurer that is: (A)(1) qualified to do business in the State, and (2) approved by Fannie Mae and FHLMC and (3) rated as to its claims paying ability in the two highest rating categories by each Rating Agency; or (B) accepted in writing by the Authority, subject to filing by the Authority of a Rating Certificate with the Trustee, advising that the use of such insurer will not result in a reduction of the Ratings of the Bonds. The Authority may permit mortgagors to maintain private mortgage insurance issued by a mortgage insurer whose rating is subsequently reduced below the two highest rating categories of the Rating Agencies;
- 7. each First Mortgage Loan shall be secured by a mortgage constituting a valid first mortgage lien on a Qualified Dwelling;
- 8. each Qualified Dwelling shall be covered by a valid and existing policy of hazard insurance meeting the requirements of the Mortgage Purchase Agreements (as defined in this Official Statement);
- 9. each First Mortgage Loan shall have the benefit of (A) the current form of ALTA title insurance policy, with an environmental protection lien endorsement, in an amount at least equal to the original principal amount of such First Mortgage Loan, insuring that the mortgage relating to such First Mortgage Loan constitutes a first lien on the mortgaged property,

subject only to exceptions that the Authority has previously approved, and (B) flood insurance for any property located in a special flood hazard area in which the United States Department of Housing and Urban Development ("HUD") has made federal flood insurance available; and

10. proceeds of the Offered Bonds and the Prior Bonds may not be used to purchase First Mortgage Loans made for cooperative dwellings.

Second Mortgage Loans. Each Second Mortgage Loan must comply with the following requirements:

- 11. each Second Mortgage Loan shall be a 10-year maximum term Mortgage Loan and may be non-interest bearing;
- 12. the original principal amount of each Second Mortgage Loan, together with the related First Mortgage Loan, shall not exceed 110 percent (100 percent under certain prior Series Resolutions) of the Property Value (including financed improvements);
- 13. the cumulative loan-to-Property Value ratio of a Second Mortgage Loan, together with the related First Mortgage Loan, shall not exceed 110 percent (100 percent under certain prior Series Resolutions);
- 14. each Second Mortgage Loan shall be secured by a mortgage constituting a valid second lien on a Qualified Dwelling;
- 15. each Qualified Dwelling shall be covered by a valid and existing policy of hazard insurance meeting the requirements of the Mortgage Purchase Agreements; and
- 16. each Second Mortgage Loan shall have the benefit of (A) the current form of ALTA title insurance policy, with an environmental protection lien endorsement, in an amount at least equal to the original principal amount of such Mortgage Loan, insuring that the mortgage relating to such Second Mortgage Loan constitutes a second lien on the mortgaged property, subject only to exceptions that the Authority has previously approved, and (B) flood insurance for any property located in a special flood hazard area in which the United States Department of Housing and Urban Development ("HUD") has made federal flood insurance available.

A Second Mortgage Loan is made only in connection with a First Mortgage Loan with respect to the same Qualified Dwelling. Second Mortgage Loans are not covered by private mortgage insurance or Pool Policies. See "Assumptions Regarding Revenues, Debt Service Requirements and Program Expenses – Mortgage Loans" for certain information regarding assumptions with respect to losses on Second Mortgage Loans.

Supplemental Mortgage Coverage. The Authority has obtained, in the case of the Prior Bonds, and will obtain, in the case of the Offered Bonds, Supplemental Mortgage Coverage in

the form of one or more Pool Policies for all conventional First Mortgage Loans purchased with proceeds of those Bonds. Some Pool Policies may also cover Transferred Mortgage Loans and First Mortgage Loans insured by FHA or guaranteed by VA or USDA. A Pool Policy insures the Authority against losses sustained by it arising from an event of default under any Mortgage Loan covered by such Pool Policy up to certain specified aggregate limits, after the absorption of losses under the Program equal to any applicable Deductible, as set forth in the related Series Resolution. The Authority may cancel a Pool Policy and obtain alternative Supplemental Mortgage Coverage, provided that the Authority first files a Cash Flow Certificate and a Rating Certificate with the Trustee, advising that the use of such alternative or additional Supplemental Mortgage Coverage will not result in a reduction of the Ratings of the Bonds.

Some Pool Policies provide that no claim is required to be paid under such policy unless total net losses that would otherwise be covered within the coverage limits of such policy have been incurred in an amount equal to the applicable Deductible. For additional information regarding primary mortgage insurance programs, the Pool Policies and the Mortgage Pool Insurers, see "Certain Program Information" attached as Appendix B-1 and "Summary of Certain Mortgage Insurance and Illinois Foreclosure Procedures" attached as Appendix C.

With respect to conventional First Mortgage Loans purchased with proceeds of the Offered Bonds, the Authority will obtain one or more Pool Policies that will pay claims against losses arising from an event of default under any First Mortgage Loans covered by such policy, up to an aggregate limit equal to 3.5 percent of the aggregate original principal amount of First Mortgage Loans so covered, with no Deductible. See "CERTAIN PROGRAM INFORMATION – Mortgage Pool Insurers" attached as Appendix B-1 for certain information with respect to the Pool Policies.

Mortgage Certificates. The Series Program Determinations for certain Prior Bonds and the Offered Bonds also provide for the sale of First Mortgage Loans (and, in certain cases, Second Mortgage Loans) in exchange for Mortgage Certificates, provided the Authority has filed with the Trustee a Cash Flow Certificate and a Ratings Certificate. "Mortgage Certificate" means a fully-modified pass-through certificate or security issued or guaranteed by the Government National Mortgage Association ("GNMA"), Fannie Mae or FHLMC or a certificate or security of similar tenor issued or guaranteed by any other federal agency currently existing or later constituted that (i) evidences beneficial ownership of and a 100 percent participation in a pool of Mortgage Loans, (ii) satisfies the requirements of the respective Series Program Determination, and (iii) is pledged to the Trustee under the General Resolution. Mortgage Certificates generally provide for the pass-through of principal payments and prepayments and interest on the underlying pool of mortgage loans, which mortgage loans may be insured by FHA or another federal agency. Under the Series Program Determinations for the Offered Bonds, the Mortgage Certificates authorized to be acquired are FHLMC Certificates and Fannie Mae Certificates (as such terms are defined in Appendix C). See "SUMMARY OF CERTAIN MORTGAGE INSURANCE AND ILLINOIS FORECLOSURE PROCEDURES" attached as Appendix C for a further discussion of various Mortgage Certificate programs. As of the date of this Official Statement, no Mortgage Certificates have been purchased under the Program.

Series Program Determinations for subsequent Series of Additional Bonds may vary from the Series Program Determinations for the Prior Bonds and the Offered Bonds.

Proceeds of Convertible Option Bonds

From time to time the Authority issues Bonds as convertible option bonds that are subject to tender for purchase prior to their maturity ("Convertible Option Bonds"). Until those Bonds, or portions thereof, are converted to bear interest at a Fixed Rate or refunded with proceeds of other Bonds, moneys on deposit in the respective Series Program Accounts for those Bonds will not be used to purchase Mortgage Loans. Rather, such moneys will be held in Investment Obligations and will be available for application, subject to the requirements of the General Resolution and the Series Resolution for those Bonds, to the payment of the purchase price on their Tender Date or to the redemption of such Bonds. All moneys in the Series Program Accounts established for those Bonds are subject to the pledge of the General Resolution for the benefit of all Bonds (other than Subordinate Bonds) issued or to be issued under the General Resolution, including the Prior Bonds and the Offered Bonds, and are not separately pledged to the outstanding Convertible Option Bonds. As of March 31, 2006, one series of Convertible Option Bonds in the aggregate principal amount of \$12,400,000 was outstanding.

Proceeds of Notes

From time to time the Authority issues Bonds as short term notes or bonds ("Notes"), typically with a maturity of two years or less. These Notes are often subject to mandatory redemption prior to their maturity date after a lock-out period. Proceeds of Notes are not used to purchase Mortgage Loans. Rather, such moneys are held in Investment Obligations and are expected to be available for application, subject to the requirements of the General Resolution and the applicable Series Resolution, to scheduled interest payments on the applicable Series of Notes and the payment of such Notes at their maturity or to the payment of their redemption price to the extent they are redeemed prior to their maturity. All moneys in the Series Program Account representing proceeds of a Series of Notes are subject to the pledge of the General Resolution for the benefit of all Bonds (other than Subordinate Bonds) issued or to be issued under the General Resolution, including the Prior Bonds and the Offered Bonds, and are not separately pledged to the particular Series of Notes.

Reserve Fund

The General Resolution establishes a Reserve Fund to be used to pay debt service on Bonds other than Subordinate Bonds to the extent sufficient amounts are not available in the Revenue Fund. The General Resolution establishes a Reserve Requirement, as of any particular date of calculation, equal to the sum of all amounts established as Series Reserve Requirements in the Series Resolutions for all Series of Bonds Outstanding. The Reserve Requirement cannot be less than two percent of the sum of (i) the outstanding principal balance of Mortgage Loans (other than Mortgage Certificates) and (ii) the amounts on deposit to the credit of the Series Program Accounts of the Program Fund other than such accounts for Subordinate Bonds (except Mortgage Loans or amounts in Series Program Accounts allocated to purchase Mortgage Certificates, and other than Mortgage Loans made or to be made with proceeds of Subordinate Bonds).

The related Series Resolutions for the Offered Bonds and the Prior Bonds, as amended, establish the Series Reserve Requirements at three percent of the sum of (i) the outstanding principal balance of (a) Mortgage Loans (other than Mortgage Certificates) purchased from amounts on deposit in the applicable Series Program Account, plus (b) Transferred Mortgage Loans, and (ii) the amount on deposit to the credit of the applicable Series Program Account for the purpose of purchasing the principal amount of Mortgage Loans (other than Mortgage Certificates).

As of April 30, 2006, the Reserve Fund contained money and securities (valued at Amortized Value) in the aggregate amount of \$25,867,294 which was at least equal to the Reserve Requirement at that date. For a description of Reserve Fund investment requirements, see "ASSUMPTIONS REGARDING REVENUES, DEBT SERVICE REQUIREMENTS AND PROGRAM EXPENSES – Certain Investments."

Amounts on deposit in the Reserve Fund in respect of the proceeds of a Series of Bonds in excess of the Series Reserve Requirement for such Series of Bonds may be used to meet all or a portion of the Series Reserve Requirement of other Series of Bonds.

Cash Equivalents are not initially authorized to be used to meet the Reserve Requirement. However, the Authority may, upon filing a Cash Flow Certificate and Rating Certificate with the Trustee, provide for the use of Cash Equivalents to meet any portion of the Reserve Requirement.

On each debt service payment date, after paying debt service on Bonds (other than Subordinate Bonds), various credit or liquidity fees and Expenses, amounts in the Revenue Fund are required to be transferred to the Reserve Fund until the amount on deposit in the Reserve Fund equals the Reserve Requirement.

Transfer Amounts

The Bonds are also secured by Transfer Amounts. Transfer Amounts are used to supplement Revenues otherwise generated under the General Resolution in order that the Cash Flow Certificate to be filed in connection with the issuance of a Series of Bonds will show that Revenues will be sufficient for the Authority to deliver a Rating Certificate in connection with the issuance of such Bonds.

The General Resolution permits Transfer Amounts to be accelerated, deferred, increased, reduced, eliminated or changed upon filing a Cash Flow Certificate and Rating Certificate with the Trustee. Transfer Amounts are Revenues under the General Resolution and are therefore available to redeem Bonds of any Series as described under "The Offered Bonds – Redemption – *Optional Special Redemption*" (unless such a redemption is otherwise restricted by a Series Resolution).

The nature, timing and amount of Transfer Amounts were revised in connection with the issuance of the 2003 Series B Bonds. The Cash Flow Certificate filed in connection with the issuance of those Bonds reflected the transfer to the General Resolution of the following (a) cash and Investment Obligations ("Contributed Cash"); (b) single-family mortgage loans made by the Authority from amounts held outside of the General Resolution; and/or (c) certain single-family

mortgage loans held under the 1983 Resolution that were eligible for release free and clear of the lien of the 1983 Resolution (the mortgage loans described in (b) and (c) are collectively referred to as "Contributed Mortgage Loans," and collectively with Contributed Cash, "Contributed Assets").

The Contributed Cash, if any, will be held in a Fund or Account outside of any Series Program Account, and is invested in Investment Obligations. The Authority anticipates using Contributed Cash to purchase single family mortgage loans. Those mortgage loans will also be considered Contributed Mortgage Loans. Contributed Mortgage Loans are <u>not</u> Mortgage Loans as defined in the General Resolution and are not governed by Series Program Determinations. However, the details concerning Contributed Mortgage Loans, *i.e.*, the types of security, payment provisions, maximum term, nature of residences, primary mortgage insurance requirements, credit support and loan-to-value ratios, are anticipated to be substantially similar to those set forth in the Series Program Determinations for the Prior Bonds and the Offered Bonds.

As a result of the contribution of the Contributed Assets, Transfer Amounts will thereafter be made up of the following:

- (a) interest earnings received on Contributed Cash;
- (b) principal and interest payments on the Contributed Mortgage Loans including, without limitation, all Contributed Mortgage Recoveries of Principal (as defined in this Official Statement) and all prepayment premiums or penalties received by or on behalf of the Authority in respect to the Contributed Mortgage Loans; and
- (c) all Contributed Mortgage Insurance Proceeds (as defined in this Official Statement).

The Contributed Assets themselves are not Transfer Amounts but are Pledged Property.

As of April 30, 2006, the Contributed Assets consisted of approximately \$22,619,505 in principal amounts of Contributed Mortgage Loans.

As used in this Official Statement:

(i) "Contributed Mortgage Recovery(ies) of Principal" means any payment by a mortgagor or any other recovery of principal on a Contributed Mortgage Loan not applied to a scheduled installment of principal and interest on the Contributed Mortgage Loan (including any deficiency in the payment of any scheduled installments of principal and interest then due and payable or interest paid in connection with a voluntary prepayment of a Contributed Mortgage Loan). Contributed Mortgage Recovery of Principal includes, without limitation, the portion of any Contributed Mortgage Insurance Proceeds (to the extent not applied to the repair or restoration of any mortgaged premises), Contributed Mortgage Liquidation Proceeds (as defined in this Official Statement), amounts from the sale or other disposition of a Contributed Mortgage Loan, or net recovery from any mortgage insurance to the extent not included in Contributed Mortgage Insurance Proceeds, in each case representing such principal amounts;

- (ii) "Contributed Mortgage Insurance Proceeds" means payments received with respect to the Contributed Mortgage Loans under any insurance policy, guarantee or fidelity bond, less any expenses incurred in realizing such payments and less any reimbursement of advances due the insurer or provider of such a bond; and
- (iii) "Contributed Mortgage Liquidation Proceeds" means the net amounts (other than Contributed Mortgage Insurance Proceeds) received in connection with the liquidation of a defaulted Contributed Mortgage Loan, whether through foreclosure, trustee's sale, repurchase by a mortgage lender, or otherwise, less any costs and expenses incurred in realizing those amounts.

Authority Contribution

In September, 2004, the Members of the Authority authorized the Authority to transfer up to \$10,000,000 from the Authority's Administrative Fund to the Program Fund under the General Resolution to be held in an Authority Program Account and used to acquire additional Mortgage Loans for the Program, to pay costs of Supplemental Mortgage Coverage with regard to such Mortgage Loans or as otherwise provided in an Authority Program Determination. The Authority transferred \$10,000,000 to an Authority Program Account on October 1, 2004, virtually all of which has been used to acquire additional Mortgage Loans for the Program. Amounts transferred to an Authority Program Account may be transferred back to the Authority in whole or in part upon Authority request if a Ratings Certificate (and in certain circumstances a Cash Flow Certificate) is filed with the Trustee.

Cash Flow Certificates and Rating Certificates

The General Resolution allows the Authority to take various actions subject to filing with the Trustee a Cash Flow Certificate and a Rating Certificate. A Cash Flow Certificate is a Certificate stating that, as shown in cash flow projections included in the Certificate, there will at all times be available sufficient amounts in the Funds and Accounts under the General Resolution, without additional contributions from the Authority other than Transfer Amounts to pay timely all principal of and interest on the Bonds, under each set of cash flow scenarios described in the General Resolution. See "Security and Sources of Payment for the Bonds – Transfer Amounts." A Rating Certificate is a Certificate that the Authority has been advised by each Rating Agency (including by means of published rating criteria) that the then Rating of the Bonds by the Rating Agency will not be reduced as a result of the actions to be taken by the Authority.

Except as provided in a Series Resolution, a Cash Flow Certificate for Bonds that are not Subordinate Bonds need only show the sufficiency of amounts so as to pay debt service for Bonds that are not Subordinate Bonds. The Cash Flow Certificate shall include projections of the amounts available for payment of debt service on Bonds under each then current cash flow scenario, using the assumptions described in the General Resolution. See "Summary of Certain Provisions of the General Resolution – Compliance Certificates and Cash Flow Certificates." The Cash Flow Certificate shall also include a set of operating policies setting forth rules or limitations to be followed with respect to discretionary activities of the Authority under the General Resolution and Series Resolutions. Cash flow projections shall take into account the

financial position of the Program as of the stated starting date of the projection, shall be consistent with the General Resolution and the Series Resolutions and shall assume compliance with the operating policies set forth in the Cash Flow Certificate and the various Series Program Determinations. A Cash Flow Certificate shall be filed at least annually with the Trustee and each Rating Agency.

The actions for which filing a Cash Flow Certificate and a Rating Certificate is required are:

- 1. issuing any Series of Bonds;
- 2. changing in a Cash Flow Certificate any assumptions in any cash flow scenario from the then current Cash Flow Certificate;
- 3. making certain supplements or amendments to a Series Resolution including, without limitation, Series Program Determinations or changing any provisions as to Transfer Amounts;
- 4. remarketing any Bonds in connection with a change in tender period except as required at the time of their issuance; or
- 5. converting the interest rate on Bonds bearing interest at a COB Rate to a Fixed Rate or a new COB Rate.

In addition to the above requirements, prior to taking certain other actions, the General Resolution requires the Authority to file with the Trustee either a Cash Flow Certificate or a Compliance Certificate. A Compliance Certificate with respect to any action is a Certificate stating that the action complies with the operating policies of the Authority as set forth in the then current Cash Flow Certificate. The actions for which either a Cash Flow Certificate or a Compliance Certificate must be filed are:

- 1. any purchase or redemption of Bonds (other than mandatory redemption pursuant to Sinking Fund Requirements and certain purchases of Bonds in lieu of Sinking Fund Requirements);
- 2. certain withdrawals of amounts from the Revenue Fund free and clear of the pledge and lien of the Resolution;
- 3. any amendment, sale or other disposition of any Mortgage Loan not in default;
- 4. any use of Recoveries of Principal for any use other than payment of scheduled debt service; or
- 5. any deviation from the operating policies set forth in the most recent Cash Flow Certificate.

Additional Bonds

Under the General Resolution, the Authority may issue Additional Bonds on a parity with Outstanding Bonds for the purpose of purchasing or making Mortgage Loans, making deposits in Funds and Accounts under the General Resolution, refunding Bonds or other obligations and other lawful purposes of the Authority. Additional Series of Bonds on a parity with the Bonds may be issued only upon filing a Cash Flow Certificate and Rating Certificate with the Trustee. Upon issuing any such Series of Bonds, the amount in the Reserve Fund must equal the Reserve Requirement. The Authority may also issue Subordinate Bonds under the General Resolution, but only upon filing a Cash Flow Certificate and a Rating Certificate with respect to Bonds other than Subordinate Bonds.

Interest Rate Protection Agreements

With respect to certain Prior Bonds that bear interest at a variable rate, the Authority has entered into or maintains, or has caused the Trustee to enter into or maintain, a swap agreement, rate cap agreement or similar interest rate protection agreement (an "Interest Rate Protection Agreement") to help stabilize the cost of borrowing under the Program. The 2001 Series D Bonds, the 2001 Series F Bonds, and the 2002 Series B Bonds were issued as Taxable Floating Rate Term Bonds, and the Authority entered into or caused the Trustee to enter into Interest Rate Protection Agreements with respect to those Bonds (the "Prior Swap Agreements").

Regularly scheduled payments to the respective Swap Providers under the Prior Swap Agreements (Bear Stearns Financial Products Inc. with respect to the 2001 Series D Bonds, Merrill Lynch Capital Services, Inc. with respect to the 2001 Series F Bonds, and Lehman Brothers Financial Products, Inc. with respect to the 2002 Series B Bonds), are secured by the pledge of the General Resolution on a parity basis with the Bonds, and amounts payable by the respective Swap Providers to the Authority or the Trustee, as applicable, will be deemed to be Revenues under the General Resolution. For further information, see "AUTHORITY ANNUAL FINANCIAL STATEMENTS (AUDITED) – Note F – Bonds and Notes Payable – Derivatives" attached as Appendix A-1.

THE PROGRAM

General

The Authority established the Program to provide funds to purchase Mortgage Loans made to Eligible Borrowers for Qualified Dwellings in accordance with the requirements of State and federal law and the General Resolution. The description of the Program that follows reflects the current policies of the Authority and is subject to change, including in connection with the issuance of Additional Bonds, which will be secured on a parity with the Offered Bonds and the Prior Bonds.

Mortgage Loans are generally purchased from Mortgage Lenders on a first-come, first-served basis. The Authority's records of Mortgage Loan originations indicate that purchases tend to be dispersed throughout the State in a manner that is proportionate to each county's population. The Authority maintains the right to reserve a certain percentage of the non-targeted

lendable proceeds from each Series of Bonds for the purpose of making Mortgage Loans in areas of the State outside of the Chicago metropolitan area.

The interest rate or rates at which the Authority will purchase Mortgage Loans with amounts on deposit in the various Series Program Accounts may be adjusted from time to time. If the adjustment of an interest rate results in a lowering of the weighted average mortgage interest rate assumption in the then current Cash Flow Certificate applicable to a Series of Bonds, then prior to purchasing Mortgage Loans with amounts on deposit in the applicable Series Program Account at the new interest rate, the Authority will file a Cash Flow Certificate and Rating Certificate with the Trustee. See "Security and Sources of Payment for the Bonds – Cash Flow Certificates and Rating Certificates." Generally, the Authority's staff reviews activity weekly under the Program and determines whether to so modify the interest rate or rates. Factors considered include the prevailing conventional mortgage interest rates, the volume of reservations for the purchase of Mortgage Loans received during the prior week and the amount available for the purchase of Mortgage Loans. If a new mortgage interest rate or rates are established, the Authority generally applies the new rates to all subsequently received reservations for the purchase of Mortgage Loans from all Series Program Accounts until a new rate or rates are established

The Authority also retains the right to determine from which Series Program Account it will purchase Mortgage Loans. The Authority generally allocates new reservations for Mortgage Loan purchases to available proceeds of its older Series of Bonds first. A Mortgage Loan may be acquired with funds from one or more of the various Series Program Accounts. Principal and interest obligations with respect to such Mortgage Loans shall be allocated to the various Series of Bonds as provided by the Authority.

Second Mortgage Loans are made to provide down payment assistance and closing cost assistance to certain Eligible Borrowers to whom First Mortgage Loans are made. The amount of the First Mortgage Loan and Second Mortgage Loan, taken together, may not exceed 110 percent of the Property Value of the Qualified Dwelling (in each case, including financed improvements). These Eligible Borrowers are also required to participate in home ownership counseling programs. The Authority currently anticipates that the total aggregate principal amount of Second Mortgage Loans purchased will be less than one percent of the aggregate principal amount of Mortgage Loans held under the Program.

The Authority began purchasing Mortgage Loans under the Program in the fourth quarter of 1994. As of April 30, 2006, there were \$66,194,143 of Series Program Account deposits that were unreserved and available for the purchase of Mortgage Loans. To the extent Mortgage Loans are not purchased, unexpended proceeds of a Series of Bonds may be used to redeem at par without premium Bonds of such Series. See "CERTAIN PROGRAM INFORMATION – Bond Redemptions and Purchases" attached as Appendix B-1. As of April 30, 2006, 8,794 Mortgage Loans in the principal amount of \$649,482,510 were outstanding, less than one percent of which were Second Mortgage Loans. Of these, 8,359 Mortgage Loans in the principal amount of \$626,863,005 were purchased Mortgage Loans and 435 Mortgage Loans in the principal amount of \$22,619,505 were Contributed Mortgage Loans.

For certain additional information regarding the Program, including Bonds issued, purchased and redeemed, Mortgage Loan payment delinquencies and Mortgage Pool Insurers,

see "CERTAIN PROGRAM INFORMATION" attached as Appendix B-1. For certain information regarding primary mortgage insurance programs and Mortgage Pool Insurance, see "SUMMARY OF CERTAIN MORTGAGE INSURANCE AND ILLINOIS FORECLOSURE PROCEDURES" attached as Appendix C. See "AUTHORITY ANNUAL FINANCIAL STATEMENTS (AUDITED)" attached as Appendix A-1, and "AUTHORITY INTERIM FINANCIAL STATEMENTS, AS OF MARCH 31, 2006 (UNAUDITED)" attached as Appendix A-2, for certain financial information regarding the Program.

Certain information regarding payment delinquencies with respect to single-family mortgage loans purchased under the Authority's Residential Mortgage Revenue Bond program is set forth under the caption "OTHER PROGRAMS — Other Single-Family Mortgage Purchase Programs." Such information is provided for purposes of general reference only. The performance of the Program may differ substantially from the historical experience of the Authority's prior single-family mortgage purchase program.

Program Eligibility

Under the Act, the Authority may acquire mortgage loans secured by a lien on real property located in the State and improved by a residential structure, or unimproved if the mortgage loan proceeds are used for the erection of a residential structure. The Authority has adopted rules and regulations for the purchase of such mortgage loans governing, among other things, the residences, the borrowers, the mortgage lenders and the mortgage loans.

The General Resolution provides that the details of the Mortgage Loans to be purchased with the proceeds of a Series of Bonds are to be determined by the Series Program Determinations set forth in the related Series Resolution. The details of the Mortgage Loans to be purchased with the proceeds of the Offered Bonds and the Prior Bonds are described in this Official Statement under the caption "Security and Sources of Payment for the Bonds – Mortgage Loans."

Under the Code, all proceeds of any Prior Bonds that are tax-exempt (exclusive of issuance costs and a reasonably required reserve) must be used to finance one- to four-unit owner-occupied residences owned by persons who meet certain income and Mortgage Loan eligibility requirements. The Code mandates different income and acquisition cost limitations for different areas of the State.

The Authority will adjust the limitations on Eligible Borrower household gross income and acquisition cost from time to time in accordance with requirements of the Code. There is no assurance that any such adjustments will not reduce the maximum Eligible Borrower household gross income or the maximum acquisition cost applicable to the Program. See "The Program – Eligibility Requirements of the Code" in this Official Statement for a further discussion of eligibility requirements for Eligible Borrowers and Mortgage Loans.

Origination and Purchase

The discussion under this caption does not apply to Transferred Mortgage Loans, which were originally purchased under the Authority's 1983 Resolution.

The Authority invites selected Mortgage Lenders to participate in the Program. Mortgage Lenders are required to enter into a mortgage purchase agreement with the Authority. In order to participate in the Program, a Mortgage Lender must complete and send a form application to the Authority offering to participate. The mortgage purchase agreement, the form application and the Authority's Procedural Guide (defined below), with any amendments thereto, are collectively referred to in this Official Statement as the "Mortgage Purchase Agreement." The terms of the Mortgage Purchase Agreement are subject to change so long as there is compliance with State and federal law and the Resolution.

The Mortgage Lenders must process all Mortgage Loans in compliance with the requirements of the Mortgage Purchase Agreement. The Mortgage Lender performs the initial underwriting of the Mortgage Loan. Credit underwriting must be in compliance with accepted mortgage industry underwriting standards and standards approved by the insurer providing the mortgage pool insurance, if any, and, for Mortgage Loans required to have private mortgage insurance, standards approved by the qualified private mortgage insurer, and for Mortgage Loans that are FHA-insured, VA-guaranteed or USDA-guaranteed, standards specified by the applicable agency. The Authority's procedure manual (the "Procedural Guide") emphasizes use of Fannie Mae underwriting guidelines (other than with respect to FHA-insured Mortgage Loans, VA insured Mortgage Loans or USDA insured Mortgage Loans, which shall be subject to FHA, VA or USDA underwriting guidelines, respectively). The Mortgage Lender must obtain an application package consisting of all required credit and employment information, appraisals, affidavits, certificates and other documents required by the Procedural Guide with respect to each Mortgage Loan and forward the application package to the Authority. The Authority reviews the application package for each Mortgage Loan to be financed with proceeds of Bonds and, if acceptable, sends a notice of acceptance to the Mortgage Lender.

The Authority purchases Mortgage Loans in accordance with the provisions of the Mortgage Purchase Agreement. A notice to participating Mortgage Lenders specifies the interest rate or rates for Mortgage Loans to be purchased by the Authority. Prepayment penalties are prohibited in connection with Mortgage Loans, but late charges may be collected and retained by Servicers. Under the Mortgage Purchase Agreement, the Authority is not obligated to purchase any Mortgage Loan unless the Mortgage Loan is delivered to the Authority within 45 days of closing. The Authority purchases Mortgage Loans at purchase prices determined on a Series by Series basis. The purchase prices for First Mortgage Loans purchased from amounts on deposit in the respective Series Program Accounts for the various Series of Bonds are typically based on a percentage of the original principal amount of the applicable First Mortgage Loan at the time of purchase, plus accrued interest through the day prior to the date of purchase. The percentage depends on the points paid to Mortgage Lenders in connection with a First Mortgage Loan, according to the following schedule:

| <u>Points</u> | Purchase Price Percentage |
|---------------|---------------------------|
| 0 | 101.25% |
| 1 | 100.25 |
| 2 | 99.25 |
| 3 | 98.25 |

The Authority may increase the purchase price of a First Mortgage Loan (i) by up to 4.25 percent, with the additional amount being used for down payment assistance, and (ii) by up to \$2,500, with the additional amount being used for costs of closing, all as the Authority determines from time to time. The Authority may also purchase smaller Mortgage Loans at par plus a flat fee.

The purchase prices for Second Mortgage Loans purchased from amounts on deposit in the respective Series Program Accounts for the various Series of Bonds will be 101.25 percent of the original principal amount of the applicable Second Mortgage Loan at the time of purchase, plus accrued interest, if any, through the day prior to the date of purchase.

Each First Mortgage Loan and Second Mortgage Loan is required under the related Mortgage Purchase Agreement to have the benefit of (i) the current form of ALTA title insurance policy with an environmental protection lien endorsement in an amount at least equal to the original principal amount of such Mortgage Loan, insuring that the mortgage relating to such Mortgage Loan constitutes a first lien or second lien, as applicable, on the mortgaged property, subject only to exceptions that the Authority has previously approved, and (ii) flood insurance for any property located in a special flood hazard area for which HUD has made federal flood insurance available. Each First Mortgage Loan also requires certain escrow payments with respect to taxes, assessments, insurance premiums and other charges or alternative arrangements that are satisfactory to the Authority to assure payment thereof.

Each Mortgage Purchase Agreement contains certain Mortgage Lender representations and warranties to the Authority concerning each Mortgage Loan being sold to the Authority, including, among others, that, at the time of delivery of such Mortgage Loan to the Authority: (i) there is no default or delinquency under the Mortgage Loan; (ii) the First Mortgage Loan or Second Mortgage Loan is secured by a valid and existing first lien or second lien, respectively, on the mortgaged property; and (iii) all documents required to be filed to perfect the lien on the mortgaged property against third parties have been filed.

Each Mortgage Purchase Agreement further provides that the Mortgage Lender will repurchase any Mortgage Loan sold to the Authority or, if the Authority has acquired title to and sold the residence securing the Mortgage Loan, reimburse the Authority for any losses, upon the Authority's written notice if any of the following events occurs with respect to such Mortgage Loan: (i) the Mortgage Lender fails to deliver the recorded mortgage, the recorded assignment of mortgage or the title insurance policy when available; (ii) the Authority suffers, or is threatened with, a material loss by reason of the misfeasance, non-feasance or malfeasance of the Mortgage Lender with respect to the Mortgage Loan; (iii) the Authority determines that any Mortgage Lender representation with respect to such Mortgage Loan was untrue when made, any warranty or term of the Mortgage Purchase Agreement has been breached, or a misstatement of a material fact exists in any of the documents relating to the Mortgage Loan; (iv) in the case of First Mortgage Loans, any primary mortgage insurance or mortgage pool insurance policy with respect to the First Mortgage Loan is canceled or lapses at any time during the term of the First Mortgage Loan due to the fault of the Mortgage Lender or the party servicing the First Mortgage Loan and such insurance is not promptly reinstated to the satisfaction of the Authority; and (v) the Mortgage Lender, without the prior written consent of the Authority, waives the enforcement of (or consents on behalf of the Authority to the waiver of) any provisions of the mortgage note or mortgage.

Loan Servicing

After a Mortgage Loan is purchased by the Authority, it is serviced under a master servicing agreement (the "Servicing Agreement") by an approved mortgage loan servicer (a "Servicer"), which may be the Mortgage Lender that sold such Mortgage Loan to the Authority. The Authority may also act as a Servicer. Each Servicing Agreement provides for a servicing fee (equal to ¼ of one percent per annum for Mortgage Loans for which reservations were made on and after January 1, 2005 or 3/8 of one percent per annum for Mortgage Loans for which reservations were made prior to January 1, 2005, in each case of the outstanding principal balance of First Mortgage Loans serviced under the agreement), computed and paid monthly. The Servicer remits Mortgage Loan payments (net of the servicing fee) to the Authority, is reimbursed for certain expenses pertaining to delinquent loans and is entitled to retain late payment charges.

Under the terms of the Servicing Agreement, the Servicer must deposit all payments of principal and interest received on account of the Mortgage Loan being serviced in payment accounts ("P&I Accounts") and all payments for taxes, insurance and the like in escrow accounts ("T&I Accounts"). All such accounts must be insured by the Federal Deposit Insurance Corporation (the "FDIC"). These accounts must be established in financial institutions in the State unless otherwise approved by the Authority upon such conditions as are deemed appropriate to protect its interests and the interests of the beneficial owners of the Bonds.

Under federal regulations, the FDIC presumes that all P&I Accounts established by a Servicer in a given insured financial institution are entitled in the aggregate to \$100,000 of deposit insurance. These FDIC regulations also provide, however, in certain circumstances, for "pass-through" deposit insurance protection for funds in P&I Accounts that are designated as custodial accounts for other persons or entities. The interest of each beneficial owner in funds in custodial accounts may be determined on a fractional or percentage basis, *provided* that the deposit account records sufficiently indicate that the depositor is acting in a fiduciary capacity for such persons or entities. Under the terms of the Servicing Agreement, the Servicer must establish and title each P&I Account to indicate that funds in such account are held by the Servicer and the depository as custodial funds for the benefit of the Authority, the Trustee and the beneficial owners of the Bonds. The Authority has received informal written confirmation from FDIC staff attorneys that the manner in which it requires Servicers to maintain the P&I Accounts complies with the FDIC's pass-through insurance regulations.

The Servicing Agreements require the Servicer to service Mortgage Loans in accordance with acceptable mortgage lending practices of prudent lending institutions and in accordance with the Servicing Agreement. This includes, among other things, taking steps to assure the maintenance of required mortgage and hazard insurance policies, inspection of mortgaged premises, and properly applying, paying and rendering an accounting of all sums collected from a mortgagor for payment of principal and interest, taxes, assessments and hazard and mortgage insurance premiums.

In the event of any default on a Mortgage Loan, the Servicer is obligated to take all actions it would take with respect to mortgage loans serviced for others or held for its own account consistent with the terms of the Servicing Agreement and the requirements of the

applicable primary mortgage insurer or pool insurer, including, at the direction of the Authority or when required by the mortgage insurance policies, the institution of foreclosure proceedings.

From the funds deposited in each T&I Account, the Servicer must pay when due primary mortgage and hazard insurance premiums, taxes and special assessments. The FDIC permits pass-through deposit insurance protection (as described above) to the individual borrowers for funds in mortgage escrow accounts denominated as such on the depository's and Servicer's books and records.

The rights of the Owners and the beneficial owners of the Bonds with respect to funds held by a Servicer in a clearing account before deposit in a P&I Account or a T&I Account may, under certain circumstances, in the event of insolvency of the Servicer or the depository that is not the Servicer, be subject to the claims of creditors of the Servicer or the depository for the Servicer in the ensuing insolvency proceeding. The Authority, however, requires funds received and cleared in such accounts to be promptly transferred to the applicable P&I Accounts and T&I Accounts

The Authority may approve the transfer of a Servicer's servicing functions under a Servicing Agreement to another Servicer. As of May 31, 2006, there were approximately 50 Servicers servicing Mortgage Loans under the Program.

Eligibility Requirements of the Code

The Code provides that interest on obligations of the Authority is excluded from "gross income" of the owners thereof for federal income tax purposes only if, among other things, all proceeds (exclusive of issuance costs and a reasonably required reserve) are used to finance one-to four-family, owner-occupied residences, and if certain requirements are met, including eligibility requirements for home mortgage loans and borrowers ("Eligibility Requirements") and certain other requirements related to the issue. See "TAX MATTERS" for a discussion of the requirements of applicable federal tax laws.

OTHER PROGRAMS

Other Single-Family Mortgage Purchase Programs

Information regarding the Authority's other single-family mortgage purchase programs is provided below for purposes of general reference only. The performance of the Program may differ substantially from the historical experience of the programs described below. The mortgage loans and other funds and assets held under these programs are not pledged as security for the Bonds. For a further discussion of the single-family mortgage purchase programs, see "AUTHORITY ANNUAL FINANCIAL STATEMENTS (AUDITED) — Note E — Program Loans Receivable," "— Note F — Bonds and Notes Payable," "— Note I — Other Liabilities" and "— Note M — Subsequent Events" attached as Appendix A-1.

Residential Mortgage Revenue Bonds. The Authority adopted its 1983 Resolution for the purpose of purchasing mortgage loans from approved lending institutions located throughout the State, on owner-occupied, one-to-four unit dwellings acquired by eligible buyers. From 1983

through 1993, the Authority issued 32 series of bonds (a *de minimis* amount of which remain outstanding) under the 1983 Resolution for an aggregate amount of approximately \$1.8 billion in lendable proceeds. The Authority does not plan to issue additional bonds to purchase additional mortgage loans under this program.

Owner Occupied Housing Revenue Bonds. On July 15, 1994, the Authority adopted its Owner Occupied Housing Revenue Bonds General Resolution, permitting the Authority from time to time to issue bonds and to use the proceeds of such sales to refund on a replacement basis the Authority's outstanding Homeowner Mortgage Revenue Bonds and Residential Mortgage Revenue Bonds. A number of Owner Occupied Housing Revenue Bonds have been refunded with the proceeds of the Authority's Homeowner Mortgage Revenue Bonds. The Authority anticipates that its Owner Occupied Housing Revenue Bonds will continue to be so refunded. These bonds are general obligations of the Authority, but are not subject to certification pursuant to Section 26.1 of the Act.

Multi-Family Mortgage Loan Programs

Information regarding the Authority's multi-family mortgage loan programs is provided below for purposes of general reference only. Many of the developments financed under these programs depend upon subsidies by the United States Department of Housing and Urban Development ("HUD") under Section 8 ("Section 8") of the United States Housing Act of 1937, as amended (the "1937 Housing Act") to meet their mortgage loan payments to the Authority. There are several proposals currently being discussed by HUD and members of Congress that could reduce or eliminate Section 8 subsidies. The Authority is unable to predict the outcome of these discussions or their impact on developments financed under these programs. For a further discussion of the multi-family mortgage loan programs, see "AUTHORITY ANNUAL FINANCIAL STATEMENTS (AUDITED) – Note E – Program Loans Receivable," "– Note F – Bonds and Notes Payable," "– Note I – Other Liabilities" and "– Note M – Subsequent Events" attached as Appendix A-1.

Multi-Family Program Bonds. Under this program the Authority issues Multi-Family Program Bonds in series to make mortgage loans for the purpose of: (i) financing the acquisition, construction, equipping, installation, renovation or rehabilitation of multi-family rental housing developments for persons and families of low and moderate income in the State of Illinois, (ii) preserving the availability of low and moderate income housing in existing developments, (iii) retiring outstanding Multi-Family Program Bonds and (iv) retiring other indebtedness of the Authority or other Persons issued for the purpose of financing or refinancing a development. The developments financed from the proceeds of the outstanding Multi-Family Program Bonds are fully or partially subsidized by HUD under Section 8 of the 1937 Housing Act, although it is not a requirement of this program that such developments or developments to be financed under this program in the future be subsidized. The bonds issued under this program are general obligations of the Authority, but are not subject to certification pursuant to Section 26.1 of the Act.

Multi-Family Housing Bonds. Under this program, the Authority finances multi-family housing mortgage loans to provide for the construction or rehabilitation and permanent financing of rental multi-family housing developments through the issuance of Multi-Family Housing Bonds and Multi-Family Housing Bond Anticipation Notes. Housing developments so financed are designed primarily for occupancy by persons and families of low and moderate income and,

generally, the multi-family housing mortgage loans are made for developments that are or are expected to be the subject of future housing assistance payments by HUD under Section 8 of the 1937 Housing Act, for all or a portion of the units in such developments, or FHA mortgage insurance under Section 221(d)(4) of the National Housing Act of 1934, as amended. All but a series of these bonds issued in 1995 are general obligations of the Authority. However, there is a partial pledge of the Authority's general obligation to secure the Authority's reimbursement obligations to the provider of the bond insurance insuring such series of these bonds issued in 1995. All bonds issued under this program prior to 1995 are also subject to certification pursuant to Section 26.1 of the Act.

Affordable Housing Program Trust Fund Bonds. The Authority is designated the administrator of the Illinois Affordable Housing Program. The program is funded by the Illinois Affordable Housing Trust Fund with funds generated by an increase in the State real estate transfer tax. The Authority is authorized to pledge an aggregate of \$10 million annually of the revenues and amounts on deposit or to be deposited to the Affordable Housing Trust Fund as security for affordable housing bonds that the Authority issues under this program to finance low and very low income single-family and multi-family housing. The Authority has pledged and may in the future pledge its general obligation in certain limited respects as security for some of these bonds, but such bonds are not and will not be subject to certification under Section 26.1 of the Act.

The Authority issued two refunding series of these bonds in the summer of 2004 and the spring of 2005; proceeds of these refunding series were used to redeem all or a portion of a prior series of bonds.

Multi-Family Variable Rate Demand Bonds. The Authority established this program to assist in the construction, rehabilitation and permanent financing of multi-family, rental developments intended for occupancy principally by persons and families of low and moderate income. The Authority issued bonds for the first time under this program in April 1996, and used their proceeds and other moneys to refund all of its then outstanding short term commercial paper notes. These bonds are not the general obligation of the Authority or subject to certification pursuant to Section 26.1 of the Act. However, the reimbursement obligations to the bond insurer and the provider of the liquidity facility for these bonds are the general obligation of the Authority, but not subject to certification pursuant to Section 26.1 of the Act.

Multi-Family Housing Revenue Bonds, Series 1997 (AMT) (Camelot Development) to pay or redeem certain of the Authority's outstanding Multi-Family Housing Bonds (proceeds of which were used to finance the Camelot Development), pay or reimburse the Authority for costs of rehabilitation and improvement of the Camelot Development, and certain other uses. In June 2000, the Authority issued its Multi-Family Housing Revenue Bonds, Series 2000A (Lakeshore Plaza Development) to pay or redeem certain of the Authority's outstanding Multi-Family Housing Bonds (proceeds of which were used to refinance the Lakeshore Plaza Development), and certain other uses. These two series of bonds are general obligations of the Authority but are not subject to certification pursuant to Section 26.1 of the Act.

Housing Bonds. The Authority issued bonds for the first time under this program in April 1999. Bonds issued under this program are anticipated to be used to finance new mortgage loans

and refinance, directly or indirectly, and to make additional loans for, multi-family developments currently financed under the Multi-Family Housing Bonds program and the Multi-Family Program Bonds. The bonds issued under this program to date are general obligations of the Authority but not subject to certification pursuant to Section 26.1 of the Act.

Housing Finance Bonds. The Authority issued bonds for the first time under this program in December 1999. Bonds issued under this program are anticipated to be used to finance multifamily developments under the Risk Sharing Program, and/or HUD's so-called Section 8 "mark-to-market" program, as well as to finance multi-family developments providing assisted living services to low income persons under an assisted living pilot project sponsored by the Illinois Department of Public Aid. The bonds issued under this program to date are not general obligations of the Authority and are not subject to certification under Section 26.1 of the Act.

Risk Sharing Program. In June 1994, the Authority entered into a Risk Sharing Agreement with HUD that permitted the Authority to participate in HUD's Risk Sharing Pilot Program. In October 2000, Congressional legislation made the Risk-Sharing Pilot Program into a permanent program that allows the Authority to submit an unlimited amount of loans for Risk-Sharing loan credit enhancement. Under the Risk Sharing Program, HUD insures certain mortgage loans on multi-family housing developments ("Risk Sharing Loans"). Under the Risk Sharing Agreement, the Authority will underwrite Risk Sharing Loans following its own underwriting guidelines. HUD will insure these Risk Sharing Loans and, in the event of a foreclosure, will bear 10 to 90 percent of the loss, as elected by the Authority at the time the loan is made. The Authority will bear the remainder of the risk. The Authority has made a number of Risk Sharing Loans, and is currently reviewing a number of other applications for Risk Sharing Loans, and anticipates entering into commitments for, and closing, additional Risk Sharing Loans.

Ambac-Insured Mortgage Loan Program. In December, 2000, the Authority received a commitment from Ambac Assurance Corporation ("Ambac") under which Ambac will insure mortgage loans ("Ambac Loans") on multi-family housing developments under the Authority's Mortgage Participation Certificate Program. Ambac has guaranteed repayment of principal and interest due on a timely or accelerated basis in accordance with the agreement between the Authority and Ambac. Once Ambac Loans are issued and minimum threshold requirements are met, Ambac and the Authority will enter into a sharing agreement under which Ambac and the Authority will share the risk of loss on the remaining principal balance. The Authority has made a number of Ambac Loans, and is currently reviewing a number of other applications for Ambac Loans, and anticipates entering into commitments for, and closing, additional Ambac Loans.

Single Project Financings. The Authority issues from time to time special limited obligation bonds to finance single projects as further described in "AUTHORITY ANNUAL FINANCIAL STATEMENTS (AUDITED) – Note F – Bonds and Notes Payable – Other Financings" attached as Appendix A-1. These bonds are generally conduit financings and are not general obligations of the Authority or subject to certification pursuant to Section 26.1 of the Act.

Other Authorized Activities

In addition to the programs described above, the Authority is authorized under the Act to: (i) make grants to non-profit corporations for operating, administrative and other expenses relating to developments financed under assisted or unassisted mortgage financing programs; (ii) make housing assistance grants to non-profit corporations and limited profit entities for the benefit of residents of developments in order to achieve lower rentals for some or all of the housing units in such developments financed under assisted or unassisted mortgage financing programs; (iii) make loans, grants or deferred payment loans to low and moderate income persons or to non-profit and limited profit entities to finance the improvement or rehabilitation of single-family residences; (iv) make non-interest bearing advances to non-profit corporations for constructing or rehabilitating developments to make housing available to low and moderate income persons; (v) make loans for housing related commercial facilities; (vi) act as a developer of land or structures to provide developments, community facilities or housing related commercial facilities; and (vii) make loans or grants to encourage research in demonstration projects to develop new and better techniques for increasing the supply of housing for low and moderate income persons and families. The Authority may also provide technical assistance in the development of housing for low and moderate income persons and families.

The Authority is designated the administrator of the Illinois Affordable Housing Program. The program is funded by the Illinois Affordable Housing Trust Fund with funds generated by an increase in the State real estate transfer tax. Trust Fund moneys not otherwise pledged as security for Affordable Housing Program Trust Fund Bonds may be used, with the approval of the Authority, to make grants, mortgages or other loans to acquire, construct, rehabilitate, develop, operate, insure and retain affordable single-family and multi-family housing for low and very low income households. See "OTHER PROGRAMS – Multi-Family Mortgage Loan Programs."

The Authority is designated the program administrator for the HOME Program for the State, as authorized by Title II of the National Affordable Housing Act of 1990. Under that Project, participating Mortgage Lenders that have been approved by the Authority may be allowed to originate Mortgage Loans on Qualified Dwellings. The HOME Program provides down payment and closing cost assistance to certain eligible borrowers whose income is at or below 80 percent of the median income for the area in which the Qualified Dwelling is located, as determined by HUD. Applications for HOME Program funds are accepted on a quarterly basis from for-profit and not-for-profit organizations, local and county governments and public agencies. HOME Program funds may be used, with the approval of the Authority, to make grants or loans for moderate or substantial rehabilitation, property acquisition, new construction, tenant-based rental assistance, reconstruction, site improvements, owner-occupied rehabilitation, demolition and relocation expenses, all in connection with providing housing for low and very low income persons.

SUMMARY OF CERTAIN PROVISIONS OF THE GENERAL RESOLUTION

The following is a summary of certain provisions of the General Resolution. This summary does not purport to be comprehensive or definitive and is subject to all of the terms and provisions of the General Resolution, to which reference is hereby made and copies of which are available from the Trustee or the Authority.

Certain Definitions

The following are definitions in summary form of certain terms contained in the General Resolution and used in this Official Statement:

"Accountant" means a major national firm of independent certified public accountants of recognized national standing for auditing financial statements of major issuers of state and local governmental bonds throughout the United States.

"Act" means the Illinois Housing Development Act, as amended from time to time.

"Additional Bonds" means any additional Bonds issued pursuant to the General Resolution.

"Amortized Value" means the purchase price of securities, excluding accrued interest, plus an amortization of any discount or less an amortization of any premium on the purchase price. The premium or discount shall be amortized on a straight line basis by multiplying the amount of that premium or discount by a fraction, the numerator of which is the number of days having then passed from the date of purchase and the denominator is the number of days from the date of purchase to the maturity date.

"Appreciated Amount" shall mean with respect to a Deferred Interest Bond, as of any date of computation, an amount equal to its initial principal amount plus the interest accrued on it from the date of its original issuance to the earlier of the date of computation or the date, if any, set forth in the related Series Resolution on which interest to be paid on current interest payment date shall begin to accrue. The accrued interest shall be calculated at the rate per year set forth in the related Series Resolution, and shall be compounded on such dates set forth in that Series Resolution, with accrual between compounding dates in equal daily amounts.

For the purposes of actions, requests, notifications, consents or directions of Bondowners under the General Resolution, the calculation of the Appreciated Amount shall be as of the interest payment date or compounding date preceding such date of calculation (unless such date of calculation shall be an interest payment date or compounding date, in which case it shall be as of the date of calculation).

"Authority" means the Illinois Housing Development Authority.

"Authority Program Account(s)" means any one or more accounts by that name in the Program Fund as established from time to time by a Series Resolution or Supplemental Resolution.

"Authority Program Determinations" means any determination(s) by the Authority relating to Mortgage Loans to be originated with amounts in a related Authority Program Account, all consistent with this Resolution. Authority Program Determinations may include, without limitation, such matters as are set forth in the definition of Series Program Determination.

"Authority Request" means a written request or direction of the Authority signed by an Authorized Representative.

"Authorized Representative" means the Chairman, Vice Chairman, Director, Acting Director, Deputy Director or Assistant Director of the Authority and any other authorized representative as from time to time may be designated by resolution or by-law to act on behalf of the Authority under the General Resolution.

"Bond" or "Bonds" means any Bond or Bonds issued pursuant to the General Resolution.

"Bond Counsel Opinion" means an opinion of a lawyer or firm of lawyers nationally recognized as bond counsel, selected by the Authority.

"Bondowner" or "Owner of Bonds" or "Owner" means the registered owner of any registered Bond.

"Cash Equivalent" means a letter of credit, insurance policy, surety, guarantee or other security arrangement upon which the Authority or Trustee may make a draw to provide funds as needed for the Reserve Fund or to provide Supplemental Mortgage Coverage.

"Cash Flow Certificate" means a Certificate of an Authorized Representative filed with the Trustee and meeting the requirements of the General Resolution.

"Certificate" means a signed document either attesting to or acknowledging the circumstances, representations or other matters stated in it or setting forth matters to be determined pursuant to the General Resolution or a Series Resolution.

"Code" means applicable provisions of the Internal Revenue Code of 1986, as amended, and the applicable regulations under it, or predecessor or successor provisions, as applicable.

"Compliance Certificate" means a Certificate of an Authorized Representative filed with the Trustee and meeting the requirements of the General Resolution.

"Contributed Assets" means any monies or assets contributed by the Authority to be held under this Resolution as additional Pledged Property, as set forth in any Series Resolution or Supplemental Resolution.

"Costs of Issuance" means items of expense payable or reimbursable directly or indirectly by the Authority and related to the authorization, sale, issuance and remarketing of the Bonds, as certified by an Authorized Representative.

"Counsel's Opinion" means an opinion of a lawyer or firm of lawyers selected by the Authority, including a lawyer in the regular employment of the Authority.

"Deferred Interest Bond" means any Bond designated as such by the related Series Resolution.

"Event of Default" means any of the events of default described in the General Resolution.

"Expenses" means any money required by the Authority to pay the fees or expenses of the Trustee or the Fiscal Agent and any expenses that the Authority lawfully may pay relating to the Program including, without limiting the foregoing, Supplemental Mortgage Coverage, or the redemption of Bonds, or rebates to mortgagors as required by the Code, except as limited with respect to any Series of Bonds by the applicable Series Resolution.

"Fiscal Agent" means, collectively, such institution or institutions designated by the Authority from time to time as Fiscal Agent for a Series of Bonds pursuant to Series Resolutions to perform the duties established under the General Resolution and the Series Resolution for the Fiscal Agent with respect to that Series. If a Fiscal Agent is not designated in a Series Resolution, then for that Series of Bonds the Trustee shall be the Fiscal Agent.

"Fiscal Year" means the year beginning on the first day of July and ending on the last day of June in the next succeeding year.

"Fund" or "Account" means a Fund or Account created by or pursuant to the General Resolution or a Series Resolution.

"Government Obligations" means (i) direct obligations of or obligations fully guaranteed as to timely payment by the United States of America, which may include, but not limited to: United States Treasury obligations; Separate Trading or Registered Interest and Principal of Securities (STRIPS) and Coupons Under Book-Entry Safekeeping (CUBES), provided that the underlying United States Treasury obligation is not callable prior to maturity; certificates of beneficial ownership of the United States Department of Agriculture; participation certificates of the General Services Administration; guaranteed Title IX financings of the U.S. Maritime Administration; guaranteed participation certificates and guaranteed pool certificates of the Small Business Administration; guaranteed mortgage-backed securities and guaranteed participation certificates of the Government National Mortgage Association; local authority bonds guaranteed by the U.S. Department of Housing and Urban Development; guaranteed transit bonds of the Washington Metropolitan Area Transit Authority and (ii) interest obligations of the Resolution Funding Corporation (REFCORP), including, but not limited to, interest obligations of REFCORP stripped by the Federal Reserve Bank of New York.

"Insurance Proceeds" means payments received with respect to the Mortgage Loans under any insurance policy, guarantee or fidelity bond, including amounts available under any Supplemental Mortgage Coverage, less any expenses incurred in realizing such payments and less any reimbursement of advances due the insurer or provider of such a bond.

"Investment Obligations" means, to the extent authorized by law at the time of such investment, (i) (A) Government Obligations, or (B) obligations with the highest long term rating by each Rating Agency, of any state of the United States of America or any

political subdivision of such a state, payment of which is secured by an irrevocable pledge of such Government Obligations; (ii) (A) notes, bonds, debentures or other obligations issued by Student Loan Marketing Association (excluding securities that do not have a fixed par value and/or whose terms do not promise a fixed dollar amount at maturity or call date), Federal Home Loan Banks, the Tennessee Valley Authority, Farm Credit System, Federal Home Loan Mortgage Corporation (which guarantees full and timely payment of principal and interest), the Resolution Trust Corporation and the Small Business Administration; or (B) bonds, debentures or other obligations issued by Fannie Mae, in each case (1) excluding stripped mortgage securities that are purchased at prices exceeding their principal amounts and (2) with a rating by each Rating Agency at least equal to that Rating Agency's existing Rating on the Bonds, other than Subordinate Bonds; (iii) any other obligations of any agency controlled or supervised by and acting as an instrument of the United States pursuant to authority granted by the Congress of the United States, as set forth in a Series Resolution with a rating by each Rating Agency of at least that Rating Agency's existing rating on the Bonds, other than Subordinate Bonds; (iv) time deposits, certificates of deposit or any other deposit with a bank, trust company, national banking association, savings bank, federal mutual savings bank, savings and loan association, federal savings and loan association or any other institution chartered or licensed by any state or the United States, including the Trustee (as used in this (iv), "deposits" shall mean obligations evidencing deposit liability that rank at least on a parity with the claims of general creditors in liquidation), which are fully insured by the Federal Deposit Insurance Corporation; (v) certificates of deposit or time deposits of any bank, including the Trustee, trust company or savings and loan association, if all of the direct, unsecured debt obligations of such bank, trust company or savings and loan association at the time of purchase of such certificates of deposit or time deposits that are rated by each Rating Agency at least equal to that Rating Agency's existing Rating on the Bonds, other than Subordinate Bonds, or are rated in the highest rating category assigned by each such Rating Agency (without regard to any refinement or gradation of rating category by numerical modifier or otherwise) of short-term obligations if the investment is for a period not exceeding one year; (vi) repurchase agreements backed by or related to obligations described in (i), (ii) or (iii) above, structured and secured in such a manner as set forth in a Series Resolution or by action of an Authorized Representative upon filing a Rating Certificate with the Trustee, (A) with any institution whose unsecured debt securities are rated by each Rating Agency at least equal to that Rating Agency's existing Rating on the Bonds, other than Subordinate Bonds (or the highest rating of short-term obligations if the investment is for a period not exceeding one year) or (B) with members of the Association of Primary Dealers in any United States Government Securities that do not qualify under (A) and as to which a Rating Certificate is filed with the Trustee; (vii) investment agreements, structured and secured in such a manner as set forth in a Series Resolution, secured or unsecured, as required by the Authority, (A) with any institution whose debt securities are rated by each Rating Agency at least equal to that Rating Agency's existing Rating on the Bonds, other than Subordinate Bonds (or the highest rating of short-term obligation if the investment is for a period not exceeding one year) or (B) with members of the Association of Primary Dealers in any United States Government Securities that do not qualify under (A) and as to which a Rating Certificate is filed with the Trustee; (viii) direct and general obligations of or obligations guaranteed by any state, municipality or political subdivision or agency of a state or municipality,

and certificates of participation in obligations of the State of Illinois, which obligation may be subject to annual appropriations, which obligations are rated by each Rating Agency at least equal to that Rating Agency's existing Rating on the Bonds, other than Subordinate Bonds; (ix) bonds, debentures, or other obligations (excluding securities that do not have a fixed par value and/or whose terms do not promise a fixed dollar amount at maturity or call date) issued by any bank, trust company, national banking association, insurance company, corporation, government or governmental entity (foreign or domestic), provided that such bonds, debentures or other obligations are (A) payable in any coin or currency of the United States of America that at the time of payment will be legal tender for the payment of public and private debts and (B) rated by each Rating Agency at least equal to that Rating Agency's existing Rating on the Bonds, other than Subordinate Bonds; (x) commercial paper (having original maturities of not more than 365 days) with the highest short-term rating by each Rating Agency; (xi) money market and similar funds that invest their assets exclusively in obligations described in clauses (i) through (x) above and that have been rated by each Rating Agency in the highest rating category assigned by each such Rating Agency (without regard to any refinement or gradation of rating category by numerical modifier or otherwise), provided that with respect to Standard & Poor's Ratings Service such funds have ratings with the subscripts "m" or "m-G"; and (xii) any investments authorized in a Series Resolution authorizing Bonds.

For purposes of this definition, "institution" means an individual, partnership, corporation, trust or unincorporated organization, or a government or agency, instrumentality, program, account, fund, political subdivision or corporation of a government. Any reference in this definition to the highest rating of short-term obligations shall be without regard to any refinement or gradation such as "+" or "-."

The definition of Investment Obligations may be amended and additional obligations included by a Supplemental Resolution upon filing of a Rating Certificate with the Trustee.

"Liquidation Proceeds" means the net amounts (other than Insurance Proceeds) received in connection with the liquidation of a defaulted Mortgage Loan, whether through foreclosure, trustee's sale, repurchase by a Mortgage Lender, or otherwise, less any costs and expenses incurred in realizing those amounts.

"Mortgage Lender" means any entity or person approved by the Authority for participation in the Program, which shall participate in the financing of Mortgage Loans by the Authority. It may also include the Authority if it makes Mortgage Loans itself.

"Mortgage Loan" means any loan financed with amounts deposited in the Funds and Accounts (other than other Funds and Accounts so specified in a Series Resolution) and that is included in Pledged Property, evidenced by a note and secured by a mortgage or equivalent security, on an owner-occupied residence in Illinois. With respect to loans related to cooperative dwelling units, the loan may be evidenced by a promissory note and secured by a lien upon the related shares of stock in the cooperative housing corporation and proprietary lease related to the financed premises. Mortgage Loans includes any instrument evidencing an ownership interest in or security for such a loan.

"1983 Resolution" means the Authority's Residential Mortgage Revenue Bond General Resolution, adopted August 19, 1983, as amended and supplemented.

"Outstanding" means, with respect to any Bonds as of any date, all Bonds authenticated and delivered by the Trustee under the General Resolution to that date, except (a) any Bond deemed paid in accordance with the General Resolution; (b) any Bond canceled by, or delivered for cancellation to, the Trustee because of payment at maturity or redemption or purchase prior to maturity; and (c) any Bond in lieu of or in substitution for which another Bond has been authenticated and delivered pursuant to the General Resolution, unless proof satisfactory to the Trustee is presented that any Bond for which such Bond has been authenticated and delivered is held by a bona fide purchaser, as that term is defined in Article Eight of the Uniform Commercial Code of the State, as amended, in which case both the Bond so substituted and replaced and the Bond or Bonds authenticated and delivered in lieu of, or in substitution for, it shall be deemed outstanding.

"Pledged Property" means Revenues and all other money in all Funds and Accounts established under the General Resolution and Series Resolution, including the investments, if any, of such amounts, and the earnings, if any, on such investments until applied in accordance with the terms of the General Resolution; all right, title and interest of the Authority in and to the Mortgage Loans and the documents evidencing and securing the Mortgage Loans; all right, title and interest of the Authority in and to Insurance Proceeds and Liquidation Proceeds, but excluding Mortgage Loan accrued interest not purchased by the Authority. Pledged Property also includes all Transfer Amounts and all Contributed Assets. Pledged Property does not include amounts paid under Mortgage Loans as to which the obligor is required to be given a rebate or credit under federal income tax law, or amounts required to be paid as rebate to the United States. The pledge of Funds and Accounts established in a Series Resolution may be limited in purpose and time, as set forth in the Series Resolution.

"Principal" means (a) with respect to the principal amount of a Deferred Interest Bond, the Appreciated Amount and (b) with respect to any other Bond, the stated principal amount.

"Program" means the residential mortgage finance program of the Authority financed by the Bonds.

"Program Fund" means the Fund of that name and Accounts in it established pursuant to the General Resolution and Series Resolutions.

"Rating" means at any date the then existing rating of any Bonds (other than Subordinate Bonds and other than any Series of Bonds that has a rating based on bond insurance or other credit support for that Series) by a Rating Agency.

"Rating Agency" means any nationally recognized rating agency maintaining a rating of any Bonds (other than Subordinate Bonds), pursuant to a request for a rating by the Authority.

"Rating Certificate" means, in connection with certain actions to be taken by the Authority, a Certificate of an Authorized Representative filed with the Trustee that the Authority has been advised by each Rating Agency that the Rating of that Rating Agency will not be reduced as a result of the Authority taking that action. Published rating criteria by a Rating Agency shall also constitute advice of that Rating Agency. When a Rating Certificate is required to accompany a Cash Flow Certificate, the Rating Certificate must be based on a confirmation of the then current Rating of the Bonds other than Subordinate Bonds by each Rating Agency.

"Rebate Fund" means the Fund of that name and Accounts in it that may be created and designated in Series Resolutions pursuant to the General Resolution.

"Recovery(ies) of Principal" means any payment by a mortgagor or any other recovery of principal on a Mortgage Loan not applied to a scheduled installment of principal and interest on the Mortgage Loan (including any deficiency in the payment of any scheduled installments of principal and interest then due and payable or interest paid in connection with a voluntary prepayment of a Mortgage Loan). Recovery of Principal includes, without limitation, the portion of any Insurance Proceeds (to the extent not applied to the repair or restoration of any mortgaged premises), Liquidation Proceeds, amounts from the sale or other disposition of a Mortgage Loan, or net recovery from Supplemental Mortgage Coverage to the extent not included in Insurance Proceeds, in each case representing such principal amounts.

"Redemption Account" means the Account of that name in the Revenue Fund established pursuant to the General Resolution.

"Redemption Price" means, with respect to a Bond or portion of a Bond, the portion of the principal amount of such Bond or portion plus the applicable premium, if any, payable upon redemption of a Bond in the manner contemplated by the General Resolution and the related Series Resolution.

"Reserve Fund" means the Fund of that name established pursuant to the General Resolution.

"Reserve Requirement" means, as of any particular date of calculation, an amount equal to the sum of all amounts established as Series Reserve Requirements in the Series Resolutions for all Series of Bonds Outstanding authorizing the issuance of such Outstanding Bonds, but in no event less than an amount equal to two percent of the sum of (i) the outstanding principal balance of Mortgage Loans (except Mortgage Loans underlying certificates or securities issued or guaranteed by the Government National Mortgage Association, Fannie Mae or the Federal Home Loan Mortgage Corporation or certificates or securities of similar tenor issued or guaranteed by any other federal agency currently existing or later constituted and other than Mortgage Loans made or to be made with proceeds of Subordinate Bonds) and (ii) the amount on deposit to the credit of the Series Program Accounts of the Program Fund other than such Accounts for Subordinate Bonds. The Trustee may rely upon a Certificate from an Authorized Representative of the Authority that states the Reserve Requirement as of the date of the Certificate.

"Resolution" means the General Resolution, as amended or supplemented by Supplemental Resolutions and any Series Resolution (to the extent that such Series Resolution purports to amend the General Resolution).

"Revenue Fund" means the Fund of that name established pursuant to the General Resolution.

"Revenues" means all money received by or on behalf of the Authority or Trustee representing (i) principal and interest payments on the Mortgage Loans including, without limitation, all Recoveries of Principal and all prepayment premiums or penalties received by or on behalf of the Authority in respect to the Mortgage Loans, (ii) all Insurance Proceeds; (iii) interest earnings received on the investment of amounts in any Account or Fund; and (iv) all Transfer Amounts.

"Serial Bonds" means Bonds that are not Term Bonds.

"Series" means one of the series of Bonds issued under the General Resolution pursuant to a Series Resolution.

"Series Program Accounts" means the Series Program Accounts in the Program Fund established by Series Resolutions.

"Series Program Determinations" means determinations by the Authority relating to Mortgage Loans and certain other matters required to be set forth in connection with a Series of Bonds under the Program (or provision to be determined at certain specified times in the future), as provided in a Series Resolution. Series Program Determinations shall be consistent with the General Resolution. They may include, without limitation, (i) the security that may be provided for each Mortgage Loan; (ii) the principal and interest payment provisions for those Mortgage Loans; (iii) the maximum term to maturity of each Mortgage Loan; (iv) the nature of the residences to which the Mortgage Loan relate and limitations on who may be a mortgagor; (v) required credit standards and other terms of primary mortgage insurance or other credit support, if any, and the levels of coverage and applicable loan-to-value ratios, if appropriate; (vi) Supplemental Mortgage Coverage, if any; (vii) provisions for limiting or restricting use of Recoveries of Principal; and (viii) limitations on Expenses.

"Series Reserve Requirement" means an amount established by a Series Resolution as a component of the Reserve Requirement while Bonds of the Series are Outstanding.

"Series Resolution" means a resolution of the Authority authorizing the issuance of a Series of Bonds and includes any determination with regard to that Series made by an Authorized Representative pursuant to the authority delegated by the Series Resolution, and executed prior to issuance of those Bonds. Series Resolution includes any resolution of the Authority amending a Series Resolution as provided in the General Resolution or the related Series Resolution.

"Sinking Fund Requirement" means, as of any particular date of calculations, with respect to the Term Bonds of any Series and maturity, the amount of money required to be applied on any applicable date to the redemption prior to maturity or the purchase of those Bonds. Sinking Fund Requirements may be established as fixed dollar amounts or by formula.

"State" means the State of Illinois.

"Subordinate Bonds" means Bonds payable on a basis as set forth in the related Series Resolution with a claim to payment that is subordinate to the claim of Bonds that are not Subordinate Bonds.

"Supplemental Mortgage Coverage" means the coverage, if any, whether in the form of insurance, Cash Equivalent or additional pledged funds, of losses from Mortgage Loan defaults provided in a Series Resolution that may supplement other mortgage insurance. Supplemental Mortgage Coverage may include any insurance or reserve fund funded by the Authority.

"Supplemental Resolution" means any resolution of the Authority supplementing or amending the General Resolution.

"*Term Bonds*" means the Bonds of a Series with respect to which Sinking Fund Requirements have been established.

"Transfer Amounts" means amounts and assets required pursuant to Section 616 of this Resolution and the Series Resolution most recently approved by the Authority to be contributed by the Authority from any available source and held under this Resolution.

"Trustee" means any institution named in the Series Resolution related to the initial Series of Bonds and designated to act as trustee with respect to the Bonds and its successors and any consolidation or merger to which it or its successors may be a party.

General Resolution to Constitute Contract

In consideration of the purchase and acceptance of any and all of the Bonds issued under the General Resolution by those who shall own the same from time to time, the General Resolution shall be deemed to be and shall constitute a contract between the Authority and the owners of the Bonds, and the pledges made in the General Resolution and the covenants and agreements set forth in the General Resolution to be performed by the Authority shall be for the equal benefit, protection and security of the owners of any and all of the Bonds, all of which, without regard to the time or times of their issue or maturity, shall be of equal rank without preference, priority or distinction of any of the Bonds over any other thereof, except as expressly provided in or permitted by the General Resolution.

Issuance of Bonds

The Bonds shall be executed substantially in the form and manner set forth in the General Resolution and shall be deposited with the Fiscal Agent for authentication. Before the Bonds of

the Series shall be authenticated and delivered by the Fiscal Agent, the Trustee shall advise the Fiscal Agent that there is on file with the Trustee the following:

- (a) A copy of the General Resolution and the Series Resolution duly certified by an Authorized Representative;
- (b) A Bond Counsel's Opinion stating in the opinion of such counsel that (i) the General Resolution, and the applicable Series Resolution, have been duly adopted and are valid and binding upon the Authority and (ii) the Bonds being issued are valid and legally binding special limited obligations of the Authority secured in the manner and to the extent set forth in the General Resolution and the applicable Series Resolution, and are entitled to the benefit, protection and security of the provisions, covenants and agreements contained in the General Resolution and the applicable Series Resolution;
- (c) A Cash Flow Certificate conforming to the requirements of the General Resolution, accompanied, in the case of each Series other than the initial Series of Bonds, by a Rating Certificate with respect to Bonds other than Subordinate Bonds; and
- (d) A request and authorization to the Fiscal Agent and the Trustee on behalf of the Authority, signed by an Authorized Representative, to authenticate and deliver the Bonds to the purchaser or purchasers identified in such request upon payment to the Trustee for the account of the Authority of the purchase price of the Bonds.

Funds and Accounts

The following Funds and Accounts are established:

Program Fund
Series Program Accounts
Authority Program Accounts
Revenue Fund
Debt Service Account
Recovery of Principal Account
Redemption Account
Subordinate Bond Accounts
Reserve Fund

Program Fund - Series Program Accounts

Upon the issuance of a Series of Bonds, a Series Program Account within the Program Fund shall be established and be applicable solely to such Series of Bonds. Moneys held in each Series Program Account shall be used to pay Costs of Issuance of the related Series of Bonds, or to reimburse the Authority for Costs of Issuance, in either case in the amount specified in or pursuant to the Series Resolution, upon a requisition stating generally the nature and amount of those Costs of Issuance signed by an Authorized Representative. Moneys held in each Series Program Account other than the amounts used or to be used to pay Costs of Issuance shall be applied by the Trustee to the making or acquisition of Mortgage Loans or, upon Authority Request, to pay costs of Supplemental Mortgage Coverage with regard to those Mortgage Loans

or as otherwise provided within the Series Resolution. As provided in a Series Resolution, the Authority may use amounts in a related Series Program Account to acquire as Pledged Property Mortgage Loans previously acquired by the Authority not as Pledged Property. Amounts in Authority Program Accounts shall be applied by the Trustee to finance the making or acquisition of Mortgage Loans (the characteristics of which conform to the related Authority Program Determination), or, upon Authority Request, to pay costs of Supplemental Mortgage Coverage with regard to those Mortgage Loans or as otherwise provided in the applicable Authority Program Determination. The Trustee shall transfer unexpended amounts in an Authority Program Account to the Authority as specified in an Authority Request accompanied by a Ratings Certificate. The Trustee shall transfer unexpended amounts in a Series Program Account to the Revenue Fund to the credit of the Redemption Account, as specified by an Authority Request. The Trustee shall transfer amounts from the Program Fund to the Revenue Fund to the credit of the Debt Service Account as provided in the General Resolution. The Trustee shall transfer amounts in a Series Program Account for Bonds refunded in whole or in part by Bonds to the Series Program Account for the refunding Bonds, if so directed by the Series Resolution for the refunding Bonds.

All Revenues received by the Trustee shall be deposited in the Revenue Fund. The Authority shall identify and notify the Trustee of the amount of any Revenues that are Recoveries of Principal. Recoveries of Principal shall be credited to the Recovery of Principal Account. Except as may be limited by a Series Resolution, amounts in the Recovery of Principal Account may be transferred at any time upon Authority Request to the Redemption Account or the Debt Service Account or, if upon filing a Compliance Certificate or Cash Flow Certificate, as applicable, any Series Program Account.

In addition, at any time, upon Authority Request, the Trustee (1) shall transfer any Transfer Amounts to any designated Series Program Account but only upon the filing by the Authority with the Trustee of a Cash Flow Certificate or a Compliance Certificate, and (2) shall apply amounts in the Revenue Fund not credited to any Account in the Fund to pay the accrued interest portion of the cost of acquiring any Mortgage Loan.

Upon their receipt, the Authority shall notify the Trustee as to any amounts that have been received for accrued interest with respect to Mortgage Loans made or acquired from amounts that were expended from the Series Program Account (to the extent not so funded from a transfer from the Revenue Fund). The Trustee shall transfer those amounts to the credit of the applicable Series Program Account.

On or prior to each debt service payment date for the Bonds the Trustee shall transfer all amounts in the Revenue Fund not in any Account in the Revenue Fund to the credit of Funds and Accounts in the following priority:

(i) to the Debt Service Account, an amount sufficient, together with amounts on deposit in that Account, timely to pay interest and principal, at maturity or mandatory redemption, due on such debt service payment date on the Bonds, other than Subordinate Bonds, and to pay any fees in connection with tender option features, letters of credit, standby bond purchase agreements and other forms of credit or liquidity related to such Bonds, as set forth in the Series Resolution or a Supplemental Resolution;

- (ii) to the payment of Expenses specified in a Series Resolution, or such other Expenses provided in an Authority Request, accompanied by a Compliance Certificate or Cash Flow Certificate, as applicable;
- (iii) to the Reserve Fund, an amount sufficient to cause the amount on deposit in that Fund, including Cash Equivalents permitted by a Series Resolution, to equal the Reserve Requirement;
- (iv) to the Redemption Account, an amount as specified in an Authority Request accompanied by a Compliance Certificate or Cash Flow Certificate, as appropriate;
- (v) to any Series Program Account in the Program Fund, an amount as specified in an Authority Request accompanied by a Compliance Certificate or Cash Flow Certificate, as appropriate;
- (vi) to any Subordinate Bond Accounts, an amount sufficient together with amounts on deposit in that Account, established by a Series Resolution for Subordinate Bonds, timely to pay interest and principal, at maturity or mandatory redemption, due on such succeeding debt service payment date on the Subordinate Bonds and to pay any fees in connection with tender option features, letters of credit, standby Bond purchase agreements and other forms of credit or liquidity related to such Bonds, as set forth in the Series Resolution or a Supplemental Resolution or to provide any reserve with respect to Subordinate Bonds; or
- (vii) to the Authority, for any other purpose authorized or required under the Act free and clear of the pledge and lien of this Resolution. No such payment shall be made except upon filing of a Compliance Certificate or Cash Flow Certificate, as appropriate.

At any time the Trustee shall, upon Authority Request, apply amounts in the Revenue Fund not credited to any Account in it or the Rebate Fund to make required rebates to mortgagors or the United States as required by the Code.

At any time, upon an Authority Request, the Trustee shall apply amounts in the Revenue Fund and not credited to any Account in it to the purchase of Bonds as provided in the General Resolution

At any time, upon Authority Request, amounts on deposit in the Revenue Fund may be applied to pay Expenses as specified in an Authority Request, accompanied by a Compliance Certificate or Cash Flow Certificate.

Debt Service Account

The Trustee shall, on each principal and interest payment date, withdraw from the Debt Service Account and pay to the Fiscal Agent(s) for the various Series of Bonds an amount in immediately available Funds for the payment of principal of and interest on the Bonds (other

than Subordinate Bonds) on that date and credit for liquidity fees as provided in the General Resolution.

Purchase of Bonds from Revenue Fund

Amounts on deposit in the Revenue Fund and not credited to any Account in it may be applied as applicable to the purchase of Term Bonds of each Series then Outstanding, subject to Sinking Fund Requirements on the next date in such Fiscal Year such payments are scheduled as provided in this paragraph. The Fiscal Agent, upon an Authority Request, shall endeavor to purchase from such amounts to be transferred to it by the Trustee the Term Bonds or portions of Term Bonds of each Series stated to mature on the next maturity date or to be redeemed pursuant to Sinking Fund Requirements for Term Bonds of such Series then Outstanding at a price not to exceed the Redemption Price (plus accrued interest to the date of redemption) that would be payable on the next redemption date to the Owners of such Term Bonds under the provisions of the applicable Series Resolution if such Term Bonds or portions of Term Bonds should be called for redemption on such date. However, subject to applicable law, notwithstanding the maximum purchase price set forth in the preceding sentence, if at any time the Trustee notifies the Fiscal Agent that the investment earnings on the money in the Revenue Fund and not credited to any Account in it available for such a purchase shall be less than the interest accruing on the Bonds to be redeemed on such date from such Sinking Fund Requirement, then the Fiscal Agent may pay a purchase price for any such Bond in excess of the Redemption Price that would be payable on the next redemption date to the Owner of such Bond under the provisions of the applicable Series Resolution if an Authorized Representative certifies to the Trustee and the Fiscal Agent that the amount paid in excess of such Redemption Price is expected to be less than the interest that is expected to accrue on the Bond less any investment earnings on such available money during the period from the settlement date of the proposed purchase to the redemption date. The Fiscal Agent shall pay the interest accrued on such Term Bonds or portions of Term Bonds to the date of settlement for the Term Bonds from the Revenue Fund. No such purchase of a Bond shall be made by the Fiscal Agent after the giving of notice of redemption as to that Bond by the Fiscal Agent. Purchased Bonds shall be delivered to the Trustee for cancellation.

Subordinate Bond Accounts

Amounts on deposit in the Revenue Fund to the credit of any Subordinate Bond Account(s) shall be applied as provided in the Series Resolution authorizing those Bonds.

Use of Amounts in Redemption Account for Purchase or Redemption

The Trustee may at any time apply all money deposited in the Revenue Fund to the credit of the Redemption Account for the purchase or redemption of Bonds as follows:

(a) The Fiscal Agent, upon Authority Request accompanied by evidence that a Compliance Certificate or a Cash Flow Certificate, as appropriate, has been filed with the Trustee, shall endeavor to purchase from such amounts to be transferred to the Fiscal Agent by the Trustee Bonds or portions of Bonds then Outstanding, whether or not such Bonds or portions of such Bonds shall then be subject to redemption, at a price not to exceed the Redemption Price (plus accrued interest, if any, to the date of redemption) that would be payable on the next redemption date for such Bonds if such Bonds or portions

of Bonds should be called for redemption. The interest accrued on such Bonds to the date of settlement shall be paid from the Debt Service Account or the Revenue Fund (not credited to any Account in it), but no such purchase shall be contracted for by the Fiscal Agent after the giving of notice by the Fiscal Agent that such Bonds have been called for redemption except from money other than money set aside in the Redemption Account or other account established by Series Resolution for the redemption of such Bonds.

(b) The Fiscal Agent, upon Authority Request accompanied by evidence that a Compliance Certificate or a Cash Flow Certificate, as appropriate, has been filed having endeavored to purchase Bonds pursuant to paragraph (a) above, shall call for redemption on the earliest practicable date on which Bonds are subject to redemption from moneys in the Redemption Account and, with respect to interest on such Bonds payable upon redemption, the Debt Service Account or the Revenue Fund (not credited to any Account in it).

Reserve Fund

Moneys held for the credit of the Reserve Fund shall be transferred by the Trustee to the Debt Service Account to the extent that amounts on deposit in such Account, the Revenue Fund (not credited to any Account), the Recovery of Principal Account and the Redemption Account are insufficient to pay the interest or the principal or Redemption Price payable on the Bonds. Moneys in the Reserve Fund in excess of its requirement, taking into account any Cash Equivalents in the Reserve Fund, shall, upon an Authority Request, be transferred to the Revenue Fund. See "Summary of Certain Provisions of the General Resolution — Purchase of Bonds from Revenue Fund." A Series Resolution may provide that the Reserve Requirement with respect to the applicable Series of Bonds may be funded in whole or in part through Cash Equivalents.

Deficiencies in Debt Service Account

In the event that amounts in the Debt Service Account are insufficient on any interest payment date or principal payment date to pay the principal of and interest on the Bonds (but only for Bonds other than Subordinate Bonds) due and unpaid on such date, whether at the stated payment or maturity date or by the retirement of such Bonds in satisfaction of the Sinking Fund Requirements, the Trustee shall withdraw amounts from the following Funds and Accounts in the following order of priority to the extent necessary to eliminate such deficiency:

- (a) Revenue Fund (not credited to any Account);
- (b) Recovery of Principal Account;
- (c) Redemption Account:
- (d) Reserve Fund; and
- (e) Program Fund

No amounts on deposit in the Revenue Fund being held to pay the Redemption Price of Bonds called for redemption or purchase shall be used for such purpose to the extent that such amounts have been set aside for the payment of Bonds that have been identified for purchase or called for redemption, and no amounts on deposit in any Series Program Account shall be used for such purpose to the extent that the Authority is contractually obligated to finance or originate

identified Mortgage Loans acceptable for financing with amounts on deposit in such Series Program Account.

Trustee Payment of Expenses

The Authority grants to the Trustee, and the Trustee retains at all times, an ownership interest in the Pledged Property, sufficient to enable the Trustee to make any payments to be made by it as provided under this caption. This ownership interest is not in limitation of the ability of the Authority to sell or otherwise dispose of Mortgage Loans and to expend amounts in Funds and Accounts as provided in the General Resolution. However, the right of the Trustee to use unexpended amounts in the Revenue Fund to make payments of Program expenses, as provided under this caption shall have priority over any payment of amounts in the Revenue Fund to the Authority.

If the Trustee, in its sole discretion, shall conclude that the Authority for any reason, including without limitation, its inability to act, has failed timely to pay any of the expenses relating to the Trustee or the Program and that such failure, if not corrected, has resulted or may result in an Event of Default, the Trustee may at any time itself apply any amounts in the Revenue Fund (which are or would be available for payment of Program expenses under clauses (ii) and (vii) and the last paragraph under the caption "Program Fund - Series Program Accounts") above to pay any such expenses other than general administrative expenses of the Authority, including, without limitation, the following:

- (i) any costs of maintaining Supplemental Mortgage Coverage as provided by the General Resolution or any Series Resolution;
- (ii) the fees or expenses of the Trustee;
- (iii) costs of servicing Mortgage Loans and of realizing on any Mortgage Loan upon any default;
- (iv) costs of maintaining all necessary records with respect to Pledged Property, preparing any necessary cash flow projections and complying with any covenant in the General Resolution or any Series Resolution, including any tax covenant;
- (v) any payments required to comply with any tax covenants; and
- (vi) any other expenses determined by the Trustee, in its sole discretion, to be necessary or appropriate to maintain the value of the Pledged Property.

Any powers given the Trustee as described under this caption are in addition to and not in lieu of or in limitation on any other rights or remedies of the Trustee under the General Resolution, except that to the extent applicable, payments received by the Trustee shall be applied as provided under the caption "Pro Rata Application of Funds" and not as provided under this caption.

Security for Deposits; Investment of Moneys

All amounts held by the Trustee or the Fiscal Agent(s) under the General Resolution, except as otherwise expressly provided in the General Resolution, shall be held in trust, shall be applied only in accordance with provisions of the General Resolution and shall not be subject to any lien, charge or attachment by any creditor of the Authority. All money deposited with the Trustee shall, until invested as described below, to the extent such deposits are in excess of the amounts guaranteed by the Federal Deposit Insurance Corporation or other federal agency, be continuously secured for the benefit of the Authority and the Owners of the Bonds either (a) by lodging with a bank or trust company selected by the Authority as custodian, or, if then permitted by law, by setting aside under control of the trust department of the bank holding such deposit as collateral security, Government Obligations or, with the approval of the Trustee, other marketable securities eligible as security for the deposit of trust funds under regulations of the Comptroller of Currency of the United States of America or (b) if the security provided for in clause (a) is not then permitted by law, then in such manner as may be required or permitted by law. However, it shall not be necessary, except as otherwise provided in the General Resolution, for the Trustee to give security for any money which shall be represented by obligations purchased under the provisions of this Article as an investment of such money.

Moneys deposited for the credit of the Funds and Accounts under the General Resolution shall, as nearly as is practicable, be continuously invested or reinvested by the Trustee upon the direction of an Authorized Representative in Investment Obligations, which shall be in such amounts and bear interest at such rates that sufficient money will be available to pay the principal and interest due on the Bonds and shall mature, or which shall be subject to redemption by the holder thereof, at the option of such holder, such that sufficient moneys will be available for the purposes intended.

Any Investment Obligations so purchased in any Fund or Account shall be deemed at all times to be part of such Fund or Account. Any interest paid on the investment in any Fund or Account (except the Rebate Fund) shall be credited to the Revenue Fund and shall be treated as Revenues. Any interest paid on the investment of the Rebate Fund shall be credited to the Rebate Fund. Any profit or loss resulting therefrom shall be credited to or charged against such Fund or Account. The Trustee shall sell or present for redemption any obligations so purchased whenever it shall be necessary so to do in order to provide moneys to meet any payment or transfer from any such Fund or Account. The Trustee, when authorized by an Authorized Representative, may trade with itself in the purchase and sale of securities for such investment. Neither the Trustee nor the Authority shall be liable or responsible for any loss resulting from any such investment.

For the purposes of making any investment, the Trustee may consolidate money in any Fund or Account with money in any other Fund or Account and may transfer an interest in an investment from one Fund or Account to another without liquidating the investment.

Except as may be provided in a Series Resolution with respect to the Reserve Fund, in computing the amount in any Fund or Account held by the Trustee under the provisions of the General Resolution, Investment Obligations held in any Fund or Account shall be valued at their Amortized Value, plus the amount of interest on such obligations purchased with money in such Account or Fund.

Compliance Certificates and Cash Flow Certificates

The Authority shall file with the Trustee a Cash Flow Certificate accompanied by a Rating Certificate prior to (i) issuing any Series of Bonds (except no Rating Certificate is required for the initial Series of Bonds), (ii) changing any assumptions in any cash flow scenario in the current Cash Flow Certificate, (iii) making any supplement or amendment to a Series Resolution without consent of Owners of Bonds to amend any provisions in a Series Resolution for the Series Reserve Requirement, the use of Cash Equivalents in the Reserve Fund, Supplemental Mortgage Coverage, Investment Obligations or the Series Program Determinations, including changing any provision regarding Transfer Amounts, (iv) remarketing any Bonds in connection with a change in tender period except as required at the time of their issuance, or (v) causing amounts to be transferred from Authority Program Accounts to the Authority.

The Authority shall file with the Trustee either a Compliance Certificate or a Cash Flow Certificate, as appropriate, prior to (i) any purchase or redemption of Bonds (other than mandatory redemption pursuant to Sinking Fund Requirements and purchases of Bonds as provided in the General Resolution), (ii) withdrawal of amounts from the Revenue Fund pursuant to the General Resolution, (iii) any amendment, sale or other disposition of any Mortgage Loan not in default, (iv) any use of Recoveries of Principal with respect to Mortgage Loans (other than Mortgage Loans acquired solely with amounts in any Authority Program Account) for any use other than purchase or redemption of Bonds or payment of scheduled debt service or (v) any deviation from the operating policies set forth in the most recent Cash Flow Certificate.

A Compliance Certificate with respect to any action is a certificate of an Authorized Representative stating that the action complies with the operating policies of the Authority relating to the Program as set forth in the then current Cash Flow Certificate.

A Cash Flow Certificate is a certificate of an Authorized Representative stating that, as shown in cash flow projections included in the certificate, there will at all times be available sufficient amounts in the Funds and Accounts, without additional contributions from the Authority, timely to pay all principal of and interest on the Bonds, under each set of cash flow scenarios as described below. Except as provided in the Series Resolution, a Cash Flow Certificate for Bonds that are not Subordinate Bonds need only show the sufficiency of amounts so as to pay debt service for Bonds that are not Subordinate Bonds. The Cash Flow Certificate shall include projections of the amounts available for payment of debt service on Bonds under each then current cash flow scenario.

The Cash Flow Certificate shall set forth various cash flow scenarios, that is, sets of assumptions including, without limitation, the following: (i) the timing and amounts of mortgage prepayments, (ii) the timing of the acquisition of Mortgage Loans, (iii) the future issuance or remarketing of Bonds, (iv) the timing and amounts of the receipt of payments of scheduled principal of and interest on Mortgage Loans, (v) the investment return on Funds and Accounts, (vi) availability of amounts in the Reserve Fund, (vii) the form of Supplemental Mortgage Coverage, the amount and timing of defaults on Mortgage Loans and disposition or recovery prices of defaulted Mortgage Loans, or (viii) receipts of Transfer Amounts. See "SECURITY AND SOURCES OF PAYMENT FOR THE BONDS — Transfer Amounts." The Cash Flow Certificate shall also include a set of operating policies setting forth rules or limitations to be followed with

respect to discretionary activities of the Authority under the General Resolution and Series Resolutions. Cash flow projections shall take into account the financial position of the Program as of the stated starting date of the projection, shall be consistent with the General Resolution and the Series Resolutions and shall assume compliance with the operating policies set forth in the Cash Flow Certificate and the various Series Program Determinations. A Cash Flow Certificate shall be filed at least annually with the Trustee and each Rating Agency.

Tax Covenants

The Authority shall at all times perform the applicable tax covenants contained in any applicable Series Resolution.

Books and Records

The Trustee shall keep proper books of record and account in which complete and correct entries shall be made of all transactions relating to the receipts, disbursements, allocations and applications of all money received by the Trustee under the General Resolution, and such books shall be available for inspection by the Authority and any Bondowner during business hours, upon reasonable notice and under reasonable conditions.

On or before the tenth business day of each month the Trustee shall furnish to the Authority a written statement of the Funds and Accounts held pursuant to the General Resolution and any Series Resolution.

The Authority shall keep proper books of record and account for all its transactions, other than those recorded in the books maintained by the Trustee described above, and such books shall be available for inspection by the Trustee and any Bondowner during business hours and upon reasonable notice.

Annual Audit and Report

Within 120 days of the end of each fiscal year of the Authority, the Authority shall file with the Trustee and each Rating Agency a copy of its audited financial statements for its previous Fiscal Year, accompanied by the related report of an Accountant.

Program Covenants

The Authority covenants (a) that no Mortgage Loan shall be financed by the Authority under the Program unless the Mortgage Loan complies in all respects with the Act in effect on the date of financing and (b) to comply with the applicable Series Program Determinations and Authority Program Determinations.

Events of Default

An "Event of Default" occurs if:

(a) payment of interest on or the principal or Redemption Price of any of the Bonds is not made when due and payable; or

(b) default in the due and punctual performance of any other covenants or agreements contained in the Bonds or in the General Resolution or any Series Resolution and such default continues for 90 days after written notice requiring the same to be remedied has been given to the Authority by the Trustee. The Trustee may give such notice in its discretion and shall give such notice at the written request of the owners of not less than 25 percent in aggregate principal amount of the Bonds then Outstanding. However, if such default can be remedied, so long as following such notice the Authority is diligently taking actions to remedy such default, such default shall not be an Event of Default.

An Event of Default with respect to Subordinate Bonds is not an Event of Default on Bonds that are not Subordinate Bonds. For purposes of determining the percentages of Owners of Bonds as provided in the General Resolution, only Bonds other than Subordinate Bonds shall be taken into account unless the Event of Default relates only to Subordinate Bonds in which case the percentage relates only to Subordinate Bonds. In the case of an Event of Default relating only to Subordinate Bonds, any acceleration or other remedy shall relate only to Subordinate Bonds.

Except upon the happening of an Event of Default specified in clause (a) above, the Trustee shall not be obliged to take notice or be deemed to have notice of any Event of Default unless specifically notified in writing of such Event of Default by the Authority or by the Owners of not less than 25 percent in aggregate principal amount of the Outstanding Bonds.

Acceleration of Maturity

Upon the happening and continuance of any Event of Default under clause (a) above (except as may be limited in a Series Resolution), then and in every such case the Trustee may and, subject to the Trustee's right to indemnification, upon the written direction of the Owners of not less than two-thirds in aggregate principal amount of the Bonds then Outstanding shall, by notice in writing to the Authority, declare the principal of all the Bonds then Outstanding (if not then due and payable) to be due and payable immediately. Upon such declaration, the principal of all Bonds then Outstanding shall become immediately due and payable, anything contained in the Bonds or in the General Resolution to the contrary notwithstanding. However, if at any time after the principal of the Bonds shall have been so declared to be due and payable, and before the entry of final judgment or decree in any suit, action or proceeding instituted on account of such Event of Default, or before the completion of the enforcement of any other remedy under this Resolution, money shall have accumulated in the Debt Service Account sufficient to pay the principal of all matured Bonds and all arrears of interest, if any, upon all the Outstanding Bonds (except the principal and interest of any Bonds that have become due and payable by reason of such declaration and except the principal of any Bonds not then due and payable by their terms and the interest accrued on such Bonds since the last interest payment date), and the charges, compensation, expenses, disbursements, advances and liabilities of the Trustee and the Authority and all other amounts then payable by the Authority under the General Resolution have been paid or a sum sufficient to make that payment has been deposited with the Trustee, and every other default known to the Trustee in the observance or performance of any covenant, condition or agreement or provision contained in the Bonds or in this Resolution (except a default in the payment of the principal of such Bonds then due and payable only because of a declaration under this paragraph) has been remedied to the satisfaction of the Trustee, then and in every such case

the Trustee may, and upon the written request of the Owners of not less than two-thirds in aggregate principal amount of the Outstanding Bonds not then due and payable by their terms shall, by written notice to the Authority, rescind and annul such declaration and its consequences. No such rescission or annulment shall extend to or affect any subsequent default or impair any right consequent to it.

Enforcement of Remedies

Upon the happening and continuance of any Event of Default under the General Resolution, then and in every such case the Trustee may, and upon the written request of the Owners of not less than 25 percent in aggregate principal amount of the Bonds then Outstanding shall proceed, subject to the right of the Trustee to indemnification, to protect and enforce its rights and the rights of the Bondowners under applicable laws and under the General Resolution by such suits, actions or special proceedings in equity or at law, or by proceedings in the office of any board or officer having jurisdiction, either for the specific performance of any covenant or agreement contained in the General Resolution or in aid or execution of any power granted in the General Resolution or for the enforcement of any proper legal or equitable remedy, as the Trustee, being advised by counsel, shall deem most effectual to protect and enforce such rights.

In the enforcement of any remedy under the General Resolution the Trustee shall be entitled to sue for, enforce payment of unpaid and recover judgment for in its own name as Trustee of an express trust, any and all amounts then or after any default becoming, and at any time remaining, due from the Authority for unpaid principal, premium, if any, interest or otherwise under any of the provisions of the General Resolution or the Bonds, with, to the extent permitted by the applicable law, interest on overdue payments of principal of and interest at the rate or rates of interest specified in the Bonds, together with any and all costs and expenses of collection and of all proceedings under the General Resolution and under the Bonds, without prejudice to any other right or remedy of the Trustee or of the Bondowners, and (2) to recover and enforce any judgment or decree against the Authority, but solely as provided in the General Resolution, the Series Resolution, and in the Bonds, for any portion of such amounts remaining unpaid and interest, costs and expenses as above provided, and to collect, in any manner provided by law, the money adjudged or decreed to be payable.

Regardless of the happening of an Event of Default, the Trustee may, and, subject to the right of indemnification, if requested in writing by the Owners of not less than 25 percent in aggregate principal amount of the Bonds then Outstanding (other than Subordinate Bonds), shall institute and maintain such suits and proceedings as it may be advised are necessary or expedient (i) to prevent any impairment of the Pledged Property by any acts that may be unlawful or in violation of the General Resolution or of any Series Resolution or (ii) to preserve or protect the interests of the Bondowners, *provided* that such request is in accordance with law and the provisions of the General Resolution and, in the sole judgment of the Trustee, is not unduly prejudicial to the interests of the Owners of Bonds not making such request.

Pro Rata Application of Funds

Anything in the General Resolution to the contrary notwithstanding, if at any time the money in the Funds and Accounts is not sufficient to pay the principal of or interest on the Bonds as they become due and payable (either by their terms or by acceleration) such money, together

with any money then or later available for such purpose shall be applied, following the satisfaction of any payments due to the Trustee and payment of such Expenses as the Trustee concludes shall enhance the value of the Pledged Property, as follows:

(a) If the principal of all the Bonds has not become or has not been declared due and payable, all such money shall be applied:

FIRST: to the payment of all installments (other than interest on overdue principal) of interest on Bonds, other than Subordinate Bonds, then accrued and unpaid in the chronological order in which such installments accrued and, if the amount available is not sufficient to pay in full any particular installment, then to the payment, ratably, according to the amounts due on such installment, on Bonds other than Subordinate Bonds, without any discrimination or preference except as to any difference in the respective rates of interest specified in the Bonds, other than Subordinate Bonds:

SECOND: to the payment of the unpaid principal of any of the Bonds, other than Subordinate Bonds, which have become due and payable (except Bonds other than Subordinate Bonds called for redemption for the payment of which money is held pursuant to the provisions of the General Resolution) in the order of their stated payment dates, with interest on the principal amount of such Bonds, other than Subordinate Bonds, at the respective rates specified in such Bonds from the respective dates upon which such Bonds, other than Subordinate Bonds, became due and payable, and, if the amount available is not sufficient to pay in full the principal of the Bonds, other than Subordinate Bonds, by their stated terms due and payable on any particular date, together with such interest, then (1) to the payment first of such interest, ratably, according to the amount of such interest due on such date, and (2) to the payment of such principal, ratably, according to the amount of such principal due on such date of Bonds, other than Subordinate Bonds, without any discrimination or preference except as to any difference in the respective rates of interest specified in the Bonds, other than Subordinate Bonds:

THIRD: to the payment of the interest on and the principal of the Bonds, other than Subordinate Bonds, to the purchase and retirement of Bonds, other than Subordinate Bonds, all in accordance with the provisions of the General Resolution governing redemption of Bonds;

FOURTH: to the payment of interest (except interest on overdue principal) on Subordinate Bonds then accrued and unpaid in the chronological order in which such installments of interest accrued and, if the amount available is not sufficient to pay in full any particular installment, then to the payment, ratably, according to the amounts due on such installment, of Subordinate Bonds, without any discrimination or preference except as to any difference in the respective rates of interest specified in the Subordinate Bonds;

FIFTH: to the payment of the unpaid principal of any of the Subordinate Bonds that has become due and payable (except Subordinate Bonds called for

redemption for the payment of which, money is held pursuant to the provisions of the General Resolution) in order of their stated payment dates, with interest on the principal amount of such Subordinate Bonds at the respective rates specified in such Subordinate Bonds from the respective dates upon which such Subordinate Bonds became due and payable, and, if the amount available is not sufficient to pay in full the principal of the Subordinate Bonds by their stated terms due and payable on any particular date, together with such interest, then to the payment first of such interest, ratably, according to the amount of such interest due on such date on such Subordinate Bonds, and then to the payment of such principal, ratably, according to the amount of such principal due on such date, of Subordinate Bonds, without any discrimination or preference except as to any difference in the respective rates of interest specified in the Subordinate Bonds; and

SIXTH: to the payment of the interest on and the principal of the Subordinate Bonds, to the purchase and retirement of Subordinate Bonds and to the redemption of Subordinate Bonds.

- If the principal of all the Bonds has become or has been declared due and (b) payable, all such money shall be applied first, to the payment of the principal and premium, if any, and interest then accrued and unpaid upon the Bonds that are not Subordinate Bonds, without preference or priority of principal over interest or of interest over principal, or of any daily accrual of interest over any other daily accrual of interest, or of any Bond that is not a Subordinate Bond over any other Bond that is not a Subordinate Bond, ratably, according to the amounts due respectively for principal and interest, without any discrimination or preference except as to the respective rates of interest specified in the Bonds that are not Subordinate Bonds, and second, to the payment of the principal and premium, if any, and interest then accrued and unpaid upon the Subordinate Bonds, without preference or priority of principal over interest or of interest over principal, or of any daily accrual of interest over any other daily accrual of interest, or of any Subordinate Bond over any other Subordinate Bond, ratably, according to the amounts due respectively for principal and interest, without any discrimination or preference except as to the respective rates of interest specified in the Subordinate Bonds.
- (c) If the principal of all the Bonds has been declared due and payable and if such declaration has been rescinded and annulled under the provisions of the General Resolution, then, subject to the provisions of clause (b) above, if the principal of all the Bonds later becomes or is declared to be due and payable, the money remaining in and later accruing to the Debt Service Account, any Subordinate Bond Debt Service Account of the Revenue Fund and the Reserve Fund, together with any other money held by the Trustee under this Resolution, shall be applied in accordance with the provisions of clause (a) above.

In case the time for payment of interest on any Bond is extended, such interest so extended shall not be entitled, in the case of a default, to the benefit or security of the General Resolution except upon the prior payment in full of the principal of all Bonds then outstanding and of all interest the time for payment of which shall not have been extended.

Restrictions Upon Actions by Individual Bondowner

No Owner of any of the Bonds shall have any right to institute any suit, action or proceeding in equity or at law on any Bond or to enforce the General Resolution or enforce any Series Resolution unless such Owner previously has given to the Trustee written notice of the Event of Default on account of which such suit, action or proceeding is to be instituted, and unless also the Owners of not less than 15 percent in aggregate principal amount of the Bonds then Outstanding (other than Subordinate Bonds) have made written request of the Trustee after the right to exercise such powers or right of action, as the case may be, has accrued, and have afforded the Trustee a reasonable opportunity either to proceed to exercise the powers granted in the General Resolution or to institute such action, suit or proceeding in its or their name, and unless, also, there shall have been offered to the Trustee reasonable security and indemnity against the costs, expenses and liabilities to be incurred therein or thereby, and the Trustee shall have refused or neglected to comply with such request within a reasonable time. Such notification, request and offer of indemnity are declared in every such case, at the option of the Trustee, to be conditions precedent to the execution of the powers and trusts of the General Resolution or to any other remedy under the General Resolution; provided, however, that notwithstanding the foregoing and without complying therewith, the Owners of not less than 25 percent in aggregate principal amount of the Bonds then Outstanding may institute any such suit, action or proceeding in their own names for the benefit of all owners of Bonds.

Notwithstanding the foregoing paragraph, nothing shall affect or impair the right of any Bondowner to enforce the payment of the principal of and interest on that Owner's Bond, or obligation of the Authority to pay the principal of and interest on each Bond to its Owner at the time and place expressed in such Bond.

Trustee Entitled to Indemnity

The Trustee shall be under no obligation to institute any suit, or to take any remedial proceeding under the General Resolution, or to enter any appearance or in any way defend in any suit in which it may be made defendant, or to take any steps in the execution of the trusts created by the General Resolution or in the enforcement of any rights and powers, until it is indemnified to its satisfaction against any and all costs and expenses, outlays and counsel fees and other reasonable disbursements, and against all liability. The Trustee may, nevertheless, begin suit, or appear in and defend suit, or do anything else in its judgment proper to be done by it as such Trustee, without indemnity. In such case the Authority shall reimburse the Trustee for all costs and expenses, outlays and counsel fees and other reasonable disbursements properly incurred in connection therewith.

Limitation of Obligations and Responsibilities of Trustee

The Trustee shall be under no obligation (a) to effect or maintain insurance or to renew any policies of insurance or to inquire as to the sufficiency of any policies of insurance carried by the Authority, (b) to report, or make or file claims or proof of loss for, any loss or damage insured against or which may occur or (c) to keep itself informed or advised as to the payment of any taxes or assessments, or to require any such payment to be made. The Trustee shall be under no obligation to record or file the General Resolution, or any other security instruments and financing statements, or continuation statements with respect to it, except pursuant to directions

from the Authority, in form and substance satisfactory to the Trustee, set forth in an Authority Request. The Trustee and the Fiscal Agent shall have no responsibility in respect of the validity, sufficiency, due execution or acknowledgment by the Authority of the General Resolution, or in respect of the validity of the Bonds or their due execution or issuance. The Trustee and the Fiscal Agent shall be under no obligation to see that any duties imposed upon the Authority or any party other than itself, or any covenants on the part of any party other than itself to be performed, be done or performed, and the Trustee and the Fiscal Agent shall be under no obligation for failure to see that any such duties or covenants are so done or performed.

Compensation and Indemnification of Trustee

Subject to the provisions of any contract between the Authority and the Trustee relating to the compensation of the Trustee, the Authority shall pay, from the Pledged Property, to the Trustee reasonable compensation for all services performed by it and also all its reasonable expenses, charges and other disbursements and those of its attorneys, agents and employees incurred in and about the administration and execution of the trusts created and the performance of its powers and duties, and, from such source only, shall indemnify and save the Trustee harmless against any liabilities, losses, damages, costs and expenses (including attorney's fees and expenses of the Trustee), causes of action, suits, claims, demands and judgments at any kind of nature, which it may incur in the exercise and performance of its powers and duties. Payment of compensation for the Fiscal Agent shall be by separate agreement.

Resignation and Removal of Trustee

No resignation or removal of the Trustee and no appointment of a successor Trustee pursuant to the General Resolution shall become effective until the acceptance of appointment by the successor Trustee as described below. Subject to the foregoing, the Trustee may resign by notice in writing to be given to the Authority and mailed, first class, postage prepaid, to all Bondowners not less than 60 days before such resignation is to take effect, but such resignation shall take effect immediately upon the appointment of a new Trustee.

Subject to the first sentence of the prior paragraph, the Trustee may be removed at any time by an instrument in writing executed by the Owners of not less than a majority in aggregate principal amount of the Bonds then Outstanding and filed with the Authority. The Trustee may also be removed at any time for any breach of trust or for acting or proceeding in violation of, or for failing to act or proceed in accordance with, any applicable provision of the General Resolution by any court of competent jurisdiction upon the application of the Authority pursuant to resolution or of the owners of not less than 10 percent of the Bonds then Outstanding. The Trustee may be removed at any time by the Authority if an Event of Default, or any event which upon the passage of time would be an Event of Default, has not occurred and is continuing.

Appointment of Successor Trustee

If the Trustee shall resign, be removed or otherwise become incapable of acting, or the bank or trust company acting as Trustee is taken over by any governmental official, agency, department or board, the position of Trustee shall become vacant. If the position of Trustee becomes vacant, the Authority shall appoint a Trustee to fill such vacancy and shall cause notice of such appointment to be mailed, first class, postage prepaid, to all Owners of Bonds at their

addresses as they appear on the registration books kept by the Fiscal Agent. At any time within one year after any vacancy has occurred, the Owners of a majority in aggregate principal amount of the Bonds then Outstanding may, by an instrument in writing, executed by such Bondowners and filed with the Authority, appoint a successor Trustee, which shall supersede any Trustee theretofore appointed by the Authority prior to that filing. Any successor Trustee must be a bank or trust company having its principal office in the State, duly authorized to exercise corporate trust powers and subject to examination by federal or State authority, of good standing, and having at the time of its appointment, a combined capital and surplus of not less than \$50 million.

Successor Fiscal Agent

The Fiscal Agent may at any time resign and be discharged of the duties and obligations created by the General Resolution by giving at least 60 days' written notice to the Authority and the Trustee. The Fiscal Agent may be removed at any time by an instrument filed with it and the Trustee and signed by an Authorized Officer of the Authority. Any successor Fiscal Agent shall be appointed by the Authority and shall be a bank or trust company organized under the laws of any state of the United States or a national banking association, having a capital and surplus aggregating at least \$5 million and willing and able to accept the office of Fiscal Agent on reasonable and customary terms and authorized by law to perform all the duties imposed upon it by the General Resolution.

Supplemental Resolutions

The Authority may, from time to time and at any time, adopt Supplemental Resolutions that shall be effective without the consent of Bondowners:

- (a) to cure any ambiguity or defect or omission in the General Resolution, or
- (b) to grant to or confer upon the Trustee for the benefit of the Bondowners any additional rights, remedies, powers, authority or security that may lawfully be granted to or conferred upon the Bondowners or the Trustee, or
- (c) to include as Revenues or Pledged Property any additional amounts, receipts or property, or
- (d) to cure any ambiguity, to correct or supplement any provision of the General Resolution that may be inconsistent with any other provision thereof, or to make any other provisions with respect to matters or questions arising under the General Resolution that are not inconsistent with the provisions thereof, *provided* such action shall not materially adversely affect the interests of the Bondowners, or
- (e) to add to the covenants and agreements of the Authority in the General Resolution additional covenants and agreements to be observed by the Authority or to surrender any right or power reserved to or conferred upon the Authority, or
- (f) to modify any of the provisions of the General Resolution in any respect whatever; *provided, however,* that (i) such modification shall apply only to Series of

Bonds issued after the effective date of the Supplemental Resolution and shall not materially adversely affect the interests of the owners of Bonds of any Series Outstanding on the effective date of the Supplemental Resolution or (ii) (a) such modification shall be, and be expressed to be, effective only after all Bonds of any Series Outstanding at the date of the adoption of such Supplemental Resolution shall cease to be Outstanding and (b) such Supplemental Resolution shall be specifically referred to in the text of all Bonds of any Series authenticated and delivered after the date of the adoption of such Supplemental Resolution and of Bonds issued in exchange for, or in place of, such Bonds; or

- (g) to modify, amend or supplement the General Resolution or any Supplemental Resolution in such manner as to permit, if presented, the qualification hereof and thereof under the Trust Indenture Act of 1939 or any similar federal statute hereafter in effect or under any state Blue Sky Law, or
- (h) to surrender any right, power or privilege reserved to or conferred upon the Authority by the terms of the General Resolution, *provided* that the surrender of such right, power or privilege is not contrary to or inconsistent with the covenants and agreements of the Authority contained in the General Resolution or a Series Resolution, or
- (i) to add to the definition of Investment Obligations pursuant to the last proviso of the definition thereof, or
- (j) to modify, amend or supplement the General Resolution or any Supplemental Resolution in such manner as to permit a trustee (other than the Trustee) with respect to any Subordinated Bonds issued under the General Resolution, or
- (k) to make any other change that, in the judgment of the Trustee, does not materially adversely affect the interest of the Bondowners.

The General Resolution may be modified, supplemented or amended by a Supplemental Resolution in ways not described above as provided in this paragraph. No such Supplemental Resolution shall be effective except upon the consent of (i) the Owner of greater than 50 percent in aggregate principal amount of Outstanding Bonds; (ii) if less than all of the Outstanding Bonds are affected, of the Owners of greater than 50 percent in principal amount of Bonds so affected then Outstanding and (iii) in case the terms of any Sinking Fund Requirements are changed, of the Owners of greater than 50 percent in principal amount of the Outstanding Bonds of the particular Series and maturity entitled to such Sinking Fund Requirements. However, without the consent of all adversely affected Bondowners, no Supplemental Resolution shall (a) change the terms of redemption or of the maturity of the principal of or the interest on any Bond, or (b) reduce the principal amount of any Bond or the redemption premium or the rate of interest on it, or (c) create or grant a pledge, assignment, lien or security interest of the Pledged Property, or any part of it, other than as created or permitted by the General Resolution without the Supplemental Resolution, or (d) create a preference or priority of any Bond or Bonds over any other Bond or Bonds, except as may be permitted by the General Resolution or (e) reduce the aggregate principal amount or classes of the Bonds required for consent to such Supplemental Resolution. If any such modification, supplement or amendment will by its terms, not take effect so long as any Bonds of any specified Series and maturity remain Outstanding, the consent of the Owners of those Bonds shall not be required and such Bonds shall not be deemed to be Outstanding for the purpose of any calculation of Outstanding Bonds under this paragraph. For the purpose of this paragraph, a Series shall be deemed to be affected by a modification or amendment of the General Resolution if it adversely affects or diminishes the rights of the Owner of Bonds of such Series. The Trustee may in its discretion determine whether Bonds of any particular Series and maturity would be affected by any modification, supplement or amendment of the General Resolution or a Supplemental Resolution and any such determination shall be binding and conclusive on the Authority and all Owners of Bonds.

Defeasance

If, when the Bonds secured by the General Resolution shall have become due and payable in accordance with their terms or otherwise as provided in the General Resolution, or shall have been duly called for redemption or irrevocable instructions to call the Bonds for redemption shall have been given by the Authority to the Trustee, and the whole amount of the principal of, Redemption Price, and the interest on all of the Bonds then Outstanding shall be paid or the Trustee or Fiscal Agent shall hold either money and/or Government Obligations sufficient to pay the principal of, redemption premium, if any, and interest on all Outstanding Bonds or which when due will provide sufficient moneys, together with other money held by the Trustee or Fiscal Agent, to pay the principal of, redemption premium, if any, and interest on such Bonds, and provisions shall also be made for paying all other sums payable under the General Resolution by the Authority, then and in that case, the Trustee shall pay over or deliver to the Authority all money or securities held by it pursuant to the General Resolution that are no longer required for the payment or redemption of Bonds not already then surrendered for such payment or redemption.

TAX MATTERS

Summary of Bond Counsel Opinions

In the opinions of Foley & Lardner LLP, and of Burke, Burns and Pinelli, Ltd., Bond Counsel, interest on the Offered Bonds is not included in the gross income of their owners for federal income tax purposes under Section 103 of the Internal Revenue Code, under present law, and thus is exempt from federal income taxes based on gross income, if there is continuing compliance by the Authority with its covenants described below.

The anticipated form of the opinions of Bond Counsel with respect to the Offered Bonds is attached as Appendix D to this Official Statement. The opinions are to be delivered at the issuance of the Offered Bonds.

Bond Counsel are also of the opinion that (i) interest on the 2006 Subseries C-1 Bonds is not an item of tax preference for purposes of computation of the alternative minimum tax for individuals or corporations and (ii) interest on the 2006 Subseries C-2 Bonds is an item of tax preference for purposes of computation of the alternative minimum tax for individuals or corporations. Interest on each 2006 Series C Bond is taken into account in determining adjusted

gross earnings for the purpose of determining the alternative minimum tax imposed on certain corporations.

Bond Counsel are also of the opinion that, under the Act, in its present form, interest on the Offered Bonds is exempt from Illinois income tax.

The Bond Counsel opinions are based on an examination of a certified copy of the record of proceedings relating to the Offered Bonds and certifications of facts made to Bond Counsel by the Authority, the underwriters and others. Bond Counsel do not undertake independently to investigate or verify the factual matters set forth in the record of proceedings or certifications.

Under the 2006 Series C Resolution and the Authority's Tax Certificate and Agreement relating to the Offered Bonds, certain actions may be taken after the issuance of those Offered Bonds only upon the approving opinion of nationally recognized bond counsel. Bond Counsel will express no opinion as to the effect on the exemption of interest on Offered Bonds from gross income of their owners for federal income tax purposes of any such actions.

The opinions of Bond Counsel constitute statements of professional judgment; they are not a guarantee of a result. The opinions of Bond Counsel apply only with respect to the law and factual matters certified to Bond Counsel as of the date of the original issue of the Offered Bonds.

Continuing Legal Requirements

Federal tax law imposes a number of requirements that must be met for interest on the Offered Bonds to be excluded from gross income of their owners for federal income tax purposes. These requirements include, among other things, restrictions relating to the mortgage loans to be acquired with the proceeds of the Offered Bonds, the investment of the proceeds of the Offered Bonds and the rebate of certain investment earnings to the United States.

Covenants

The Authority has covenanted in the 2006 Series C Resolution to take all steps within its power that are required to maintain the status of interest on the Offered Bonds as not included in the gross income of their owners under federal income tax law existing as of the date of their issuance. The Authority's covenant does not require it to prevent interest on the Offered Bonds from becoming subject to, or taken into account with respect to, an alternative minimum tax or any similar tax.

Risk of Non-Compliance with Covenants

IF THE AUTHORITY WERE TO FAIL TO COMPLY WITH REQUIREMENTS OF THE INTERNAL REVENUE CODE, INTEREST ON THE OFFERED BONDS COULD BECOME INCLUDIBLE IN THE GROSS INCOME OF THEIR OWNERS FOR FEDERAL INCOME TAX PURPOSES FROM THE DATE OF THEIR ISSUANCE.

Other Federal Income Tax Consequences

Although Bond Counsel are of the opinion that interest on the Offered Bonds is excluded from gross income for federal income tax purposes, the ownership or disposition of, or the accrual or receipt of interest on, the Offered Bonds may otherwise affect a bondowner's federal tax liability. The nature and extent of these other tax consequences will depend upon the particular tax status of the bondowner or its other items of income or deduction. Bond Counsel will express no opinion regarding any such other tax consequences.

Internal Revenue Service Examination Program

The Internal Revenue Service has a program of examining obligations issued on a taxexempt basis to determine whether, in the view of the Service, the interest on those obligations should be included in the gross income of their owners for federal tax purposes. It cannot be predicted whether the Service will undertake an examination of the Offered Bonds.

If a bond examination is so undertaken, under current procedures, the Service would treat the Authority as the taxpayer for procedural purposes. Bondholders may have no right to participate in that proceeding. Should an examination be undertaken by the Service, the market price or liquidity of the Offered Bonds could be adversely affected, regardless of its ultimate outcome.

Federal Tax Legislation

Legislation affecting the tax-exempt status of municipal bonds is frequently considered by the United States Congress. There can be no assurance that legislation enacted or proposed after the date of issuance of the Offered Bonds would not affect the exclusion of interest on the Offered Bonds from gross income pursuant to the Code, the market price of the Offered Bonds or the timing of optional redemption of the Offered Bonds.

LEGAL MATTERS

The approving opinions of Foley & Lardner LLP and of Burke, Burns & Pinelli, Ltd., Chicago, Illinois, Bond Counsel, will be delivered with the Offered Bonds. The proposed forms of the opinions for the Offered Bonds are included in this Official Statement as Appendix D. Certain legal matters will be passed upon for the Authority by its General Counsel, Mary R. Kenney, Esq., and by its counsel, Mayer Brown Rowe & Maw LLP, Chicago, Illinois. Certain legal matters will be passed upon for the Underwriters by their counsel, Barnes & Thornburg LLP, Chicago, Illinois.

LITIGATION

The Authority is not engaged in and has not been threatened with any litigation of any nature that seeks to restrain or enjoin the issuance, remarketing, sale, execution or delivery of the Offered Bonds or that in any way contests the validity of the Offered Bonds or any proceedings of the Authority taken with respect to their issuance, remarketing or sale or the pledge or

application of any moneys or the security provided for the payment of the Bonds, including the Offered Bonds, or that contests the existence of the Authority.

The Authority may from time to time be a party to litigation incident to the conduct of its programs. The Authority is not engaged in and has not been threatened with any litigation with respect to its statutory powers or otherwise which in the judgment of the Authority is material to the performance of its programs or its obligations with respect to notes and bonds, including the Bonds, of the Authority.

LEGALITY FOR INVESTMENT

Under the Act, the Offered Bonds, in the State, are securities in which all public officers and bodies of the State and all its municipalities and municipal subdivisions, all insurance companies and associations, and other persons carrying on an insurance business, all banks, trust companies, savings banks and savings associations, savings and loan associations, investment companies, all administrators, guardians, executors, trustees and other fiduciaries, and all other persons authorized to invest in bonds or other obligations of the State, may properly and legally invest funds, including capital, in their control or belonging to them. State laws governing specific types of investors may, however, impose restrictions on such investors with respect to the legality of purchases of the Offered Bonds and may also contain limitations that permit purchases of the Offered Bonds only with specified percentages of their assets.

RATINGS

The Offered Bonds have received long term ratings of "AA" from Standard & Poor's Rating Services, a division of The McGraw-Hill Companies, Inc. ("S&P") and "Aa2" from Moody's Investors Service, Inc. ("Moody's"). There is no assurance that the ratings that have been assigned to the Offered Bonds will continue for any given period of time or that they will not be revised or withdrawn entirely by such rating agencies if, in the judgment of the rating agencies, circumstances so warrant. A downward revision or withdrawal of the ratings may have an adverse effect on the market price of the Offered Bonds.

UNDERWRITING

The Offered Bonds are being purchased by the Underwriters listed on the cover page of this Official Statement. The Underwriters will jointly and severally agree to purchase the Offered Bonds at the prices shown on the inside front cover pursuant to the terms of a purchase contract. The obligation to make such purchase is subject to certain terms and conditions and the approval of certain legal matters by counsel. The Underwriters will receive a fee of \$943,429.50 in connection with the sale of the Offered Bonds, to be paid by the Authority. The Underwriters may offer and sell the Offered Bonds offered to the public to certain dealers (including dealers depositing the Offered Bonds into unit investment trusts, certain of which may be sponsored or managed by an Underwriter) and others at prices lower than the public offering prices stated on the inside front cover.

FINANCIAL STATEMENTS

The financial statements of the Authority as of and for the year ended June 30, 2005, included in Appendix A-1, have been audited by KPMG LLP, independent auditors, to the extent and for the period indicated in their report, which is also included in Appendix A-1.

The interim financial statements of the Authority as of and for the nine month period ended March 31, 2006 that are included in Appendix A-2, do not comprise the complete financial statements as they do not contain the relevant notes to the financial statements. These interim financial statements are derived from Authority records and are unaudited.

FINANCIAL MANAGEMENT POLICY

The Authority's management of funds under its control is governed by the Act and the Authority's Financial Management Policy, as amended from time to time. The Act permits the Authority to invest its funds in any investments as may be lawful for fiduciaries in the State of Illinois, for Illinois or nationally chartered banks and savings banks and fiduciaries subject to the Employment Retirement Income Security Act of 1974.

The Authority's Financial Management Policy (the "Policy"), contains the following stated objectives:

- Safety of principal. Preservation and safety of principal is the foremost objective of the Authority's investments. Each investment transaction shall seek to ensure that capital losses within the investment portfolio are avoided, whether they be from securities defaults or erosion of market value.
- Liquidity. The investment portfolio shall remain sufficiently flexible to enable the Authority to meet all operating requirements that may be reasonably anticipated in any fund. This is accomplished by structuring the portfolio so that securities mature concurrent with cash needs to meet anticipated demand.
- Maximum rate of return. The investment portfolio shall be designed with the purpose of regularly exceeding the average return of United States Treasury obligations of comparable maturities. The investment program shall seek to augment returns above this threshold, consistent with risk limitations identified in this Official Statement and prudent investment principles.

In addition, the Policy establishes guidelines for the use and management of all interest rate risk management agreements including, but not limited to, interest rate swaps, swaptions, caps, collars and floors (collectively, "Risk Management Agreements") executed in connection with debt obligations.

For additional information regarding the Authority's investments as of June 30, 2005, see "AUTHORITY ANNUAL FINANCIAL STATEMENTS (AUDITED) - Note C- Cash and Investments" attached as Appendix A-1.

CONTINUING DISCLOSURE

In order to assist the Underwriters in complying with certain amendments to Rule 15c2-12 of the Securities and Exchange Commission, the Authority has agreed in the Resolution to provide to certain parties certain annual financial information and operating data and notices of certain material events. A summary of the Authority's continuing disclosure undertaking is included as Appendix E to this Official Statement. This undertaking may be enforced by any beneficial owner of any Offered Bonds, but the Authority's failure to comply will not be a default under the Resolution.

In addition, pursuant to the General Resolution, the Authority has agreed to file with the Trustee, within 120 days after the close of each Fiscal Year, a copy of its audited financial statements for the previous Fiscal Year, accompanied by the related report of its independent public accountants.

MISCELLANEOUS

All quotations from, and summaries and explanations of, the Constitution of the State, the Act and the Resolution contained in this Official Statement do not purport to be complete and reference is made to the Constitution of the State, the Act and the Resolution for full and complete statements of their provisions. Copies, in reasonable quantity, of the Resolution may be obtained upon request directed to the Authority at 401 North Michigan Avenue, Suite 900, Chicago, Illinois 60611.

Any statements in this Official Statement involving matters of opinion, whether or not expressly so stated, are intended as such and not as representations of facts. This Official Statement is not to be construed as a contract or agreement between the Authority and the purchasers or owners of any of the Offered Bonds. The execution and distribution of this Official Statement have been duly authorized by the Authority.

Dated: July 17, 2006.

ILLINOIS HOUSING DEVELOPMENT AUTHORITY

/s/ Kelly King Dibble

Kelly King Dibble, Executive Director



APPENDIX A-1

AUTHORITY ANNUAL FINANCIAL STATEMENTS (AUDITED)




(A Component Unit of the State of Illinois)

Financial Statements

June 30, 2005

Table of Contents

| l l | Page |
|--|------------|
| Independent Auditors' Report | 1 |
| Management's Discussion and Analysis | 3 |
| Basic Financial Statements: | |
| Government-Wide Financial Statements: | |
| Statement of Net Assets | 12 |
| Statement of Activities | 13 |
| Fund Financial Statements: | |
| Balance Sheet – Governmental Funds | 14 |
| Statement of Revenues, Expenditures, and Changes in Fund Balances – | |
| Governmental Funds | 15 |
| Statement of Net Assets – Proprietary Funds | 16 |
| Statement of Revenues, Expenses, and Changes in Fund Net Assets – Proprietary Funds | 17 |
| Statement of Cash Flows – Proprietary Funds | 18 |
| Notes to Financial Statements | 19 |
| Supplementary Information | |
| Combining Schedule of Net Assets – Mortgage Loan Program Fund | 52 |
| Combining Schedule of Revenues, Expenses, and Changes in Fund Net Assets – Mortgage Loan | |
| Program Fund | 53 |
| Combining Calculate of Carlo Flame Montana Lang Burana Front | <i>5</i> 1 |
| Combining Schedule of Cash Flows – Mortgage Loan Program Fund | 54 |
| Combining Schedule of Net Assets – Single Family Program Fund | 55 |
| Combining Schedule of Revenues, Expenses, and Changes in Fund Net Assets – Single Family | |
| Program Fund | 56 |
| Combining Schedule of Cash Flows – Single Family Program Fund | 57 |





KPMG LLP 303 East Wacker Drive Chicago, IL 60601-5212

Independent Auditors' Report

The Honorable William G. Holland, Auditor General of the State of Illinois, and the Members of the Illinois Housing Development Authority:

As Special Assistant Auditors for the Auditor General, we have audited the accompanying financial statements of the governmental activities, the business-type activities, and each major fund of the Illinois Housing Development Authority (the Authority), a component unit of the State of Illinois, as of and for the year ended June 30, 2005, which collectively comprise the Authority's basic financial statements as listed in the accompanying table of contents. These financial statements are the responsibility of the Authority's management. Our responsibility is to express opinions on these financial statements based on our audit.

We conducted our audit in accordance with auditing standards generally accepted in the United States of America. Those standards require that we plan and perform the audit to obtain reasonable assurance about whether the financial statements are free of material misstatement. An audit includes consideration of internal control over financial reporting as a basis for designing audit procedures that are appropriate in the circumstances, but not for the purpose of expressing an opinion on the effectiveness of the Authority's internal control over financial reporting. Accordingly, we express no such opinion. An audit includes examining, on a test basis, evidence supporting the amounts and disclosures in the financial statements. An audit also includes assessing the accounting principles used and the significant estimates made by management, as well as evaluating the overall financial statement presentation. We believe that our audit provides a reasonable basis for our opinions.

In our opinion, the financial statements referred to above present fairly, in all material respects, the respective financial position of the governmental activities, the business-type activities, and each major fund of the Authority, as of June 30, 2005, and the respective changes in financial position and cash flows, where applicable, thereof for the year then ended in conformity with accounting principles generally accepted in the United States of America.

The management's discussion and analysis on pages 3 through 10 is not a required part of the basic financial statements but is supplementary information required by accounting principles generally accepted in the United States of America. We have applied certain limited procedures, which consisted principally of inquiries of management regarding the methods of measurement and presentation of the required supplementary information. However, we did not audit the information and express no opinion on it.



Our audit was conducted for the purpose of forming opinions on the financial statements that collectively comprise the Authority's basic financial statements. The Combining Mortgage Loan Program Fund and the Combining Single Family Program Fund Schedules are presented for purposes of additional analysis and are not a required part of the basic financial statements. The Combining Mortgage Loan Program Fund and the Combining Single Family Program Fund Schedules have been subjected to the auditing procedures applied in the audit of the basic financial statements and, in our opinion, are fairly stated in all material respects in relation to the basic financial statements taken as a whole.

KPMG LLP

October 28, 2005

(A Component Unit of the State of Illinois)

Management's Discussion and Analysis
June 30, 2005

This section of the Illinois Housing Development Authority's (Authority) annual financial report presents management's discussion and analysis of the Authority's financial performance during the fiscal year that ended on June 30, 2005. Please read it in conjunction with the Authority's financial statements, which follow this section.

Financial Highlights

- Net assets of the Authority increased \$59.8 million, to \$702.2 million as of June 30, 2005, from increases in both the Authority's governmental (\$45.3 million) and business-type (\$14.5 million) activities.
- Operating income of the Authority's business-type activities increased \$14.5 million from the prior year operating loss as a decrease in interest expense (\$19.0 million) and an increase in investment income (\$1.6 million), were only partially offset by lower interest on program loans (\$6.7 million).
- The Authority's debt outstanding of \$1,493.0 million as of June 30, 2005 increased \$3.3 million from the amount outstanding as of June 30, 2004. Debt issuances for the year totaled \$453.7 million.
- Loan originations for the year totaled \$221.0 million and \$35.8 million in the Authority's business-type and governmental activities, respectively.

Overview of the Financial Statements

The financial statements consist of three parts – management's discussion and analysis (this section), the basic financial statements, and supplementary information. The basic financial statements include two kinds of statements that present different views of the Authority:

- The first two statements are government-wide financial statements that provide information about the Authority's overall financial position and operations. These statements, which are presented on an accrual basis, consist of the Statement of Net Assets and the Statement of Activities.
- The remaining statements are fund financial statements of the Authority's two governmental funds, for which activities are funded primarily from State appropriations and for which the Authority follows a modified accrual basis of accounting, and of the Authority's major proprietary funds, which operate similar to business activities and for which the Authority follows an accrual basis of accounting.
- The basic financial statements also include a "Notes to Financial Statements" section, that explains some of the information in the Authority-wide and fund financial statements and provides more detailed data.

The remainder of this overview section of management's discussion and analysis explains the structure and contents of each of these statements. The prior year results referred to throughout this section for comparison purposes are as previously reported.

The government-wide statements report information about the Authority as a whole using accounting methods similar to those used by private sector companies. The Statement of Net Assets includes all of the Authority's assets and liabilities. All of the current year's revenues and expenses are accounted for in the Statement of Activities regardless of when cash is received or paid. Most of the Authority's activities are business-type and are reported in its proprietary funds.

A1-3 (Continued)

(A Component Unit of the State of Illinois)

Management's Discussion and Analysis June 30, 2005

Fund Financial Statements

The fund financial statements provide more detailed information about the Authority's most significant funds and not the Authority as a whole. The Authority has two kinds of funds:

- Governmental funds The Authority has two governmental funds. The Authority is the administrator of these funds, the revenues of which are appropriated to the Illinois Department of Revenue for the purpose of making housing grants and loans. These fund statements focus on how cash and other financial assets flowing into the funds have been used. Revenues converted to long-term loans comprise a substantial portion of the funds' net assets.
- Proprietary funds The Authority's primary activities are in its proprietary funds, which activities are accounted for in a manner similar to businesses operating in the public sector. Funding has primarily arisen through the issuances of bonds, both tax-exempt and taxable, the proceeds of which are primarily used to make various types of loans to finance low and moderate-income housing. The net assets of these funds represent accumulated earnings since their inception and are generally restricted for program purposes.

A1-4 (Continued)

(A Component Unit of the State of Illinois)

Management's Discussion and Analysis
June 30, 2005

Financial Analysis of the Authority as a Whole

Net Assets – The combined net assets of the Authority increased by \$59.8 million, or 9.3%, from the June 30, 2004 amount. The following table shows a summary of changes from prior year amounts.

Net Assets
(In millions of dollars)

| | (| Governmenta | al activities | Business-typ | e activities | Tot | al | Inc./(Dec.) | | |
|-------------------------------------|----|-------------|---------------|--------------|--------------|---------|---------|-------------|--------|--|
| | | 2005 | 2004 | 2005 | 2004 | 2005 | 2004 | Amount | % | |
| Current assets: | | | | | | | | | | |
| Cash and investments – unrestricted | \$ | 87.8 | 70.5 | 86.0 | 94.9 | 173.8 | 165.4 | 8.4 | 5.1 | |
| Program loans receivable | - | 8.3 | 8.4 | 33.8 | 34.8 | 42.1 | 43.2 | (1.1) | (2.5) | |
| Other current assets | _ | (0.5) | (0.6) | 10.3 | 14.5 | 9.8 | 13.9 | (4.1) | (29.5) | |
| Total current assets | | 95.6 | 78.3 | 130.1 | 144.2 | 225.7 | 222.5 | 3.2 | 1.4 | |
| Investments – restricted | | _ | _ | 685.0 | 634.6 | 685.0 | 634.6 | 50.4 | 7.9 | |
| Net program loans receivable | | 308.4 | 280.4 | 1,139.9 | 1,145.7 | 1,448.3 | 1,426.1 | 22.2 | 1.6 | |
| Other assets | _ | | | 31.5 | 56.4 | 31.5 | 56.4 | (24.9) | (44.1) | |
| Total assets | _ | 404.0 | 358.7 | 1,986.5 | 1,980.9 | 2,390.5 | 2,339.6 | 50.9 | 2.2 | |
| Current liabilities: | | | | | | | | | | |
| Bonds and notes payable | | _ | _ | 154.1 | 126.7 | 154.1 | 126.7 | 27.4 | 21.6 | |
| Deposits held in escrow | | _ | _ | 142.9 | 151.3 | 142.9 | 151.3 | (8.4) | (5.6) | |
| Other current liabilities | _ | | | 52.4 | 56.2 | 52.4 | 56.2 | (3.8) | (6.8) | |
| Total current liabilities | | _ | _ | 349.4 | 334.2 | 349.4 | 334.2 | 15.2 | 4.5 | |
| Bonds and notes payable | _ | | | 1,338.9 | 1,363.0 | 1,338.9 | 1,363.0 | (24.1) | (1.8) | |
| Total liabilities | _ | <u> </u> | | 1,688.3 | 1,697.2 | 1,688.3 | 1,697.2 | (8.9) | (0.5) | |
| Net assets: | | | | | | | | | | |
| Invested in capital assets-net | | _ | _ | 0.5 | 0.6 | 0.5 | 0.6 | (0.1) | (16.7) | |
| Restricted | | 123.9 | 111.6 | 221.4 | 195.3 | 345.3 | 306.9 | 38.4 | 12.5 | |
| Unrestricted | _ | 280.1 | 247.1 | 76.3 | 87.8 | 356.4 | 334.9 | 21.5 | 6.4 | |
| Total net assets | \$ | 404.0 | 358.7 | 298.2 | 283.7 | 702.2 | 642.4 | 59.8 | 9.3 | |

Governmental Activities

Net assets of the Authority's governmental activities increased \$45.3 million, or 12.6% to \$404.0 million. Total program loans receivable (current and non-current), which are funded by a portion of the State Real Estate Transfer Tax and federal funds and for which there is no repayment liability, increased by \$27.9 million, or 9.6% to \$316.7 million. Cash and investments increased by \$17.3 million, or 24.5% as revenues and repayments of loans exceeded loan and grant payouts, plus administrative expenses. State statute restricts the use of the Affordable Housing Trust Fund and the HOME programs to program activities.

Business-Type Activities

Net assets of the Authority's business-type activities increased by \$14.5 million, to \$298.2 million. Net assets of the Authority's multi-family lending programs increased \$11.1 million from operating income of \$5.9 million and the annual transfer (\$5.2 million) from the Affordable Housing Trust Fund. Program loans receivable

A1-5 (Continued)

(A Component Unit of the State of Illinois)

Management's Discussion and Analysis
June 30, 2005

(current and non-current) decreased \$6.8 million, or .6% to \$1,173.7 million due mainly to decreases in both the Authority's Mortgage Loan Program (\$67.5 million) and Administrative Funds (\$4.6 million), partially offset by an increase in the Authority's Single Family Program (\$65.3 million) Fund. Cash and investments (current and non-current) increased \$41.5 million, or 5.7% due to a fiscal year 2005 reclassification (\$30.2 million) of the Authority's carrying value in a real estate investment (Lakeshore Plaza) from real estate owned, and investment of bond proceeds within the Authority's Single Family Program prior to their being used to originate loans. Total bonds and notes payable (current and non-current) increased \$3.3 million, or .2%, from a \$109.5 million increase with the Single Family Program, nearly offset by declines in the Authority's Multi-Family Program.

Restricted net assets of the Authority's business-type activities increased \$26.1 million, or 13.4%. The increases in net assets within the Authority's bond funds were \$24.8 million, all of which are classified as restricted. The remaining restricted increases in net assets were from the FAF program, earnings of which are recorded in the Authority's Administrative Fund.

Statement of Activities

The statement of activities shows the sources of the Authority's changes in net assets as they arise through its various programs and functions. Two programs, the Illinois Affordable Housing Trust Fund and the HOME program, are shown as governmental activities, and three programs are shown as business-type activities. The business-type activities include two housing lending programs, the results of which are primarily recorded within the funds comprising the two major bond funds (the Mortgage Loan Program Fund and the Single Family Program Fund), federal assistance activities, which involve the allocation of various federal subsidy funds directly to certain of the Authority's borrowers, and the tax credit authorization and monitoring, and FAF lending programs, both of which activities are recorded in the Authority's Administrative Fund.

A1-6 (Continued)

(A Component Unit of the State of Illinois)

Management's Discussion and Analysis
June 30, 2005

A condensed summary of activities for the fiscal year ended June 30, 2005 is shown in the following table.

Covernmental activities

Changes in Net Assets

(In millions of dollars)

Rusiness type activities

Total

| | | Governmenta | il activities | Business-type | e activities | Tota | otal | |
|----------------------------------|----|-------------|---------------|---------------|--------------|-------|-------|--|
| | _ | 2005 | 2004 | 2005 | 2004 | 2005 | 2004 | |
| Revenues: | | | | | | | | |
| Program revenues: | | | | | | | | |
| Charges for services | \$ | 3.8 | 3.0 | 102.5 | 108.9 | 106.3 | 111.9 | |
| Operating/grant/federal revenues | | 23.3 | 17.4 | 155.0 | 160.0 | 178.3 | 177.4 | |
| General revenues: | | | | | | | | |
| Investment income | | _ | _ | 2.0 | 0.5 | 2.0 | 0.5 | |
| Real estate transfer taxes | _ | 53.5 | 43.1 | | | 53.5 | 43.1 | |
| Total revenues | _ | 80.6 | 63.5 | 259.5 | 269.4 | 340.1 | 332.9 | |
| Expenses: | | | | | | | | |
| Direct | | 30.1 | 21.2 | 238.5 | 262.2 | 268.6 | 283.4 | |
| Administrative | _ | | | 11.7 | 12.4 | 11.7 | 12.4 | |
| Total expenses | _ | 30.1 | 21.2 | 250.2 | 274.6 | 280.3 | 295.8 | |
| Excess (deficit) before | | | | | | | | |
| transfers | | 50.5 | 42.3 | 9.3 | (5.2) | 59.8 | 37.1 | |
| Transfers | _ | (5.2) | (5.2) | 5.2 | 5.2 | | | |
| Increase in net assets | \$ | 45.3 | 37.1 | 14.5 | | 59.8 | 37.1 | |
| | _ | | | | | | | |

Governmental Activities

Revenues of the Authority's governmental activities increased by \$17.1 million from the prior year mainly from a \$10.4 million increase in real estate transfer taxes, and a \$5.9 million increase in federal program funds. Direct expenses, which consisted of a payment to the State of Illinois General Revenue Fund (\$5.1 million), grants (\$19.1 million), allocations of expenses incurred (\$3.4 million) to administer the programs and provisions for estimated losses on program loans receivable (\$2.5 million) increased \$8.9 million from the prior year due to a \$10.5 million increase in grants and a \$2.0 million increase in the provision for estimated losses for program loans receivable, partially offset by a \$3.7 million decrease in the payment to the State of Illinois General Revenue Fund. The transfer (\$5.2 million) from the governmental activities to the Authority's business-type activities represents an annual transfer, pursuant to the Illinois Affordable Housing Act, from the Illinois Affordable Housing Trust Fund to the Multi-Family Mortgage Loan Programs.

Business-Type Activities

Revenues of the Authority's business-type activities declined \$9.9 million from the prior year primarily from a \$6.4 million decrease in charges for services, which consist primarily of interest income on program loans (\$71.1 million), program investment income (\$16.5 million) and servicing fee and application fee income. Program investment income is that income earned within the Authority's bond funds, the investments and the income of which is restricted to those funds. Interest income on program loans (\$6.7 million) accounted for the decrease compared to prior year.

A1-7 (Continued)

(A Component Unit of the State of Illinois)

Management's Discussion and Analysis
June 30, 2005

Direct expenses of the Authority's business-type activities, which consist primarily of interest expense (\$78.5 million) on Authority debt incurred to fund its various lending programs and the pass-through of federal assistance programs' funds (\$153.8 million), declined \$23.7 million from the prior year, primarily from lower interest expense (\$19.0 million) and the pass through of federal assistance programs' funds (\$5.0 million). The direct expenses also include Administrative Fund allocations of expenses of Authority departments directly involved in the production or monitoring activities associated with the programs, as well as certain costs, both internally and externally incurred, associated with these programs. Administrative expenses, which are incurred within the Authority's Administrative Fund and which includes all other administrative and supportive functions and all overhead expenses, were \$.7 million below the prior year.

The Authority's business-type activities also generated \$2.0 million of unrestricted investment income, which was used primarily to partially offset its administrative costs. Program revenues of the Multi-Family Mortgage Loan Programs exceeded direct expenses by \$16.6 million (See the Statement of Activities) and thus provided most of the Authority's increase in net assets. Direct expenses of the Single-Family Mortgage Loan Program exceeded program revenues by \$.7 million, compared to the prior year shortfall of \$7.2 million. The prior year results were adversely affected by a high level of prepayments of higher coupon mortgage loans, which were then reinvested, prior to the redemption of underlying bonds, at rates lower than the underlying bond interest rates.

A1-8 (Continued)

(A Component Unit of the State of Illinois)

Management's Discussion and Analysis
June 30, 2005

Proprietary Fund Results

Net assets of the Authority's proprietary funds increased from the June 30, 2004 amount by \$14.5 million, to \$298.2 million. The following table summarizes the statement of revenues, expenses, and changes in net assets of the Authority's proprietary funds for the fiscal years ended June 30, 2005 and 2004.

Changes in Net Assets/Proprietary Funds

(In millions of dollars)

| | Administrat | Administrative Fund | | Program Fund | Single Family Program Fund | | |
|----------------------------------|-------------|----------------------------|-------|--------------|----------------------------|-------|--|
| | 2005 | 2004 | 2005 | 2004 | 2005 | 2004 | |
| Operating revenues: | | | | | | | |
| Interest earned on program loans | 3.5 | 3.5 | 37.2 | 44.2 | 30.3 | 30.0 | |
| Investment income | 1.9 | 0.5 | 7.9 | 7.3 | 8.6 | 9.0 | |
| Federal assistance programs | 151.5 | 153.7 | 5.2 | 5.1 | _ | _ | |
| Service fees | 9.4 | 9.0 | _ | _ | _ | _ | |
| Development fees | 0.5 | 0.5 | _ | _ | _ | _ | |
| HUD savings | 1.3 | 1.3 | _ | _ | _ | _ | |
| Other | 2.7 | 2.3 | 2.3 | 3.1 | | | |
| Total operating revenues | 170.8 | 170.8 | 52.6 | 59.7 | 38.9 | 39.0 | |
| Operating expenses: | | | | | | | |
| Interest expense | _ | _ | 40.4 | 52.5 | 38.0 | 45.0 | |
| Federal assistance programs | 151.5 | 153.7 | 5.2 | 5.1 | _ | _ | |
| Salaries and benefits | 11.2 | 11.3 | _ | _ | _ | _ | |
| Professional fees | 1.3 | 1.9 | _ | _ | 0.1 | 0.1 | |
| Other general and administrative | 3.3 | 3.4 | _ | _ | _ | 0.1 | |
| Financing costs | 0.3 | 0.6 | 0.7 | 0.6 | 0.5 | 0.4 | |
| Provision for losses on program | | | | | | | |
| loans receivable | | | 0.4 | | | | |
| Total operating expenses | 167.6 | 170.9 | 46.7 | 58.2 | 38.6 | 45.6 | |
| Operating income | 3.2 | (0.1) | 5.9 | 1.5 | 0.3 | (6.6) | |
| Transfers in (out) | (13.5) | 0.5 | 5.2 | 5.2 | 13.5 | (0.5) | |
| Change in net assets | (10.3) | 0.4 | 11.1 | 6.7 | 13.8 | (7.1) | |
| Net assets at beginning of year | 111.3 | 110.9 | 140.6 | 133.9 | 31.7 | 38.8 | |
| Net assets at end of year | 101.0 | 111.3 | 151.7 | 140.6 | 45.5 | 31.7 | |

Net assets of the Administrative Fund decreased by \$10.3 million, compared to the prior year increase of \$.4 million. The Authority during fiscal year 2005 transferred \$13.5 million of net assets, including \$10.0 million to be used for the purchase of mortgages, to the Homeowners' Bond Fund. This offset operating earnings of \$3.2 million, compared to a \$0.1 million operating loss for the prior year. The improvement in operating earnings was primarily from increased investment income (\$1.4 million), service and other fees (\$.8 million) and lower operating expenses, primarily professional fees (\$.6 million) and financing costs (\$.3 million).

A1-9 (Continued)

(A Component Unit of the State of Illinois)

Management's Discussion and Analysis
June 30, 2005

Net assets of the Mortgage Loan Program Fund increased \$11.1 million, or \$4.4 million above the prior year's \$6.7 million increase. Results were favorably affected by lower interest expense (\$12.1 million) due to lower debt outstanding, primarily from loan pre-payments and the resulting bond redemptions, only partially being offset by lower interest income (\$7.0 million). Investment income increased \$.6 million, despite lower amounts invested, from a net increase in the fair value of investments (\$.9 million), while in fiscal year 2004 investment income was decreased \$1.6 million due to a net decrease in the fair value of investments.

Net assets of the Single Family Program Fund increased \$13.8 million, compared to a \$7.1 million decrease of the prior year. The increase arose primarily from the previously cited \$13.5 million transfer of net assets from the Authority's Administrative funds. The prior year operating results were adversely affected by a high rate of prepayments of higher coupon loans, the reinvestment of prepayments at rates below their underlying debt until the debt could be extinguished, and accelerations of the amortization of bond issuance and loan origination costs due to high prepayment rates. In fiscal year 2005 operating results stabilized as mortgage interest rates rose, loan prepayments decelerated, and the Authority's mortgage portfolio grew from the prior year-end amounts. Interest expense declined \$7.0 million in fiscal year 2005 while interest on program loans increased \$.3 million.

Authority Debt


Authority debt issuances during fiscal year 2005 totaled \$453.7 million, with activity arising from the Single Family Program (\$337.0 million), and the Mortgage Loan Program Fund (\$116.7 million). Debt retirements within these funds were \$228.9 million and \$223.3 million, respectively. Total bonds and notes payable increased \$3.3 million as debt issuances slightly offset retirements of debt, primarily special redemptions necessitated by mortgage prepayments within both the Authority's Single Family Program and Mortgage Loan Program Funds. For additional information, see note F, Bonds and Notes Payable in the Notes to Financial Statements.

During fiscal year 2005, the Authority's Issuer Credit Ratings remained at A+/A1/A+ by Fitch Ratings, Moody's Investors Service and Standard & Poor's Ratings Services respectively.

Contacting the Authority's Financial Management

This financial report is designed to provide the citizens of Illinois, our constituents and investors with a general overview of the Authority's finances and to demonstrate the Authority's financial accountability over its resources. If you have questions about this report or need additional financial information, contact the Controller at the Illinois Housing Development Authority, 401 North Michigan Ave, Suite 900, Chicago, IL 60611 or visit our website at: www.ihda.org.

A1-10 (Continued)



ILLINOIS HOUSING DEVELOPMENT AUTHORITY (A Component Unit of the State of Illinois)

Statement of Net Assets

June 30, 2005

| | , | Governmental activities | Business-type activities | Total |
|---|-----|-------------------------|---------------------------|----------------------------|
| Assets: | | | | |
| Current assets: | | | | |
| Cash and cash equivalents | \$ | 623,597 | 16,068,821 | 16,692,418 |
| Funds held by State Treasurer | | 48,266,988 | (0.020,(00 | 48,266,988 |
| Investments Investment income receivable | | 38,885,620 | 69,930,699 570,273 | 108,816,319 570,273 |
| Investment income receivable - restricted | | | 3,024,110 | 3,024,110 |
| Program loans receivable | | 8,316,000 | 33,814,000 | 42,130,000 |
| Grant receivable | | 320,335 | , , | 320,335 |
| Interest receivable on program loans | | 170,764 | 5,712,814 | 5,883,578 |
| Interfund accounts receivable (payable) | | (943,938) | 943,938 | |
| Total current assets | | 95,639,366 | 130,064,655 | 225,704,021 |
| Noncurrent assets: | | | | |
| Investments – restricted | | 222 065 406 | 685,042,491 | 685,042,491 |
| Program loans receivable, net of current portion | | 322,865,486 | 1,162,829,494 | 1,485,694,980 |
| Less allowance for estimated losses Net program loans receivable | , | (14,500,000) | (22,965,000) | (37,465,000) |
| 1 0 | | 308,303,480 | 1,139,864,494 | 1,448,229,980 |
| Unamortized bond issuance costs | | | 20,453,108 | 20,453,108 |
| Real estate held for sale, net | | | 1,061,416 498,089 | 1,061,416 498,089 |
| Capital assets, net Other | | | 9,433,617 | 9,433,617 |
| Total noncurrent assets | • | 308,365,486 | 1,856,353,215 | 2,164,718,701 |
| Total assets | | 404,004,852 | 1,986,417,870 | 2,390,422,722 |
| | | 101,001,032 | 1,500,117,070 | 2,370,122,722 |
| Liabilities: Current liabilities: | | | | |
| Bonds and notes payable | | | 154,095,000 | 154,095,000 |
| Accrued interest payable | | | 26,431,467 | 26,431,467 |
| Deposits held in escrow | | | 142,848,284 | 142,848,284 |
| Accrued liabilities and other | | | 25,940,510 | 25,940,510 |
| Total current liabilities | | | 349,315,261 | 349,315,261 |
| Noncurrent liabilities: | | | | |
| Bonds and notes payable, net of | | | | |
| current portion | | | 1,338,907,435 | 1,338,907,435 |
| Total liabilities | | | 1,688,222,696 | 1,688,222,696 |
| Net assets: | | | 400.000 | 400.000 |
| Invested in capital assets, net | | | 498,089 | 498,089 |
| Restricted for bond resolution purposes Restricted for loan and grant programs | | 123,959,430 | 197,199,903 24,208,679 | 197,199,903 148,168,109 |
| Unrestricted | | 280,045,422 | 76,288,503 | 356,333,925 |
| Total net assets | \$ | 404,004,852 | 298,195,174 | 702,200,026 |
| | - 1 | , , | 7 1 - 7 - 7 | ,,- |

(A Component Unit of the State of Illinois)

Statement of Activities

Year ended June 30, 2005

| | | Program Charges for | revenues Operating | | Net (expenses)/revenues and changes in net assets | | | |
|--|--|---|--|----------------------------|--|--|--|--|
| Functions/programs | Expenses | services and interest income | grant/federal revenues | Governmental activities | Business-type activities | Total | | |
| Governmental activities: Illinois Affordable Housing Trust Fund HOME Program | \$ 18,404,699 11,705,220 | 2,570,461 1,222,329 | 500,000 22,859,448 | (15,334,238) 12,376,557 | | (15,334,238) 12,376,557 | | |
| Total governmental activities | 30,109,919 | 3,792,790 | 23,359,448 | (2,957,681) | | (2,957,681) | | |
| Business-type activities: Administrative Multi-Family Mortgage Loan Programs Multi-Family Federal Assistance Programs Single-Family Mortgage Loan Programs Tax Credit Authorization and Monitoring FAF Lending Program Total business-type activities Total Authority | 11,645,426 43,922,895 156,733,957 40,287,627 524,104 253,114,009 283,223,928 | 13,206 60,543,210 39,589,757 2,287,763 95,259 102,529,195 106,321,985 | 156,733,957 1,195,572 157,929,529 181,288,977 | (2,957,681) | (11,632,220) 16,620,315 ———————————————————————————————————— | (11,632,220) 16,620,315 ———————————————————————————————————— | | |
| | Real estate transfe Unrestricted inves Transfers | | | 53,486,272 (5,200,000) | 1,950,743 5,200,000 | 53,486,272 1,950,743 | | |
| | | Total general revenues and transfers Change in net assets | 3 | 48,286,272 45,328,591 | 7,150,743 | 55,437,015 59,824,049 | | |
| | Net assets at begin | C | | 358,676,261 | 283,699,716 | 642,375,977 | | |
| | Net assets at end of | | | 404,004,852 | 298,195,174 | 702,200,026 | | |
| | | | | | | | | |

ILLINOIS HOUSING DEVELOPMENT AUTHORITY (A Component Unit of the State of Illinois)

Governmental Funds

Balance Sheet

June 30, 2005

| Assets | _ | Illinois Affordable Housing Trust Fund | HOME Program Fund | Total |
|--|---------|--|--|---|
| Current assets: Cash Funds held by State Treasurer Investments Program loans receivable Grant receivable Interest receivable on program loans Due from other funds | \$ | 623,597 48,008,527 38,885,620 4,901,000 90,661 | 258,461 3,415,000 320,335 80,103 3,613 | 623,597 48,266,988 38,885,620 8,316,000 320,335 170,764 3,613 |
| Total current assets | - | 92,509,405 | 4,077,512 | 96,586,917 |
| Noncurrent assets: Program loans receivable, net of current portion Less allowance for estimated losses | _ | 198,659,620 (10,500,000) | 124,205,866 (4,000,000) | 322,865,486 (14,500,000) |
| Net program loans receivable | _ | 188,159,620 | 120,205,866 | 308,365,486 |
| Total noncurrent assets | _ | 188,159,620 | 120,205,866 | 308,365,486 |
| Total assets | \$ _ | 280,669,025 | 124,283,378 | 404,952,403 |
| Liabilities and Fund Balances | | | | |
| Current liabilities: Deferred revenue Due to other funds | \$ | 90,661 623,603 | 80,103 323,948 | 170,764 947,551 |
| Total current liabilities | _ | 714,264 | 404,051 | 1,118,315 |
| Total liabilities | _ | 714,264 | 404,051 | 1,118,315 |
| Fund balances: Reserved for loans receivable Unreserved | | 188,159,620 91,795,141 | 120,205,866 3,673,461 | 308,365,486 95,468,602 |
| Total fund balances | | 279,954,761 | 123,879,327 | 403,834,088 |
| Total liabilities and fund balances | \$ | 280,669,025 | 124,283,378 | |
| Amounts reported for governmental activities in the net assets are different due to interest receivable | 170,764 | | | |
| Net assets of governmental activities | | | | \$ 404,004,852 |

(A Component Unit of the State of Illinois)

Governmental Funds

Statement of Revenues, Expenditures, and Changes in Fund Balances Year ended June 30, 2005

| | _ | Illinois Affordable Housing Trust Fund | HOME Program Fund | | Total |
|---|------|---|-------------------------|----|----------------------|
| Revenues: | | | | | |
| Real estate transfer taxes | \$ | 53,486,272 | | | 53,486,272 |
| Federal HOME funds Interest and investment income | | 2 510 969 | 22,859,448 | | 22,859,448 |
| Private donation | | 2,519,868 500,000 | 1,211,318 | | 3,731,186 500,000 |
| Application fees | | 34,375 | | | 34,375 |
| Total revenues | _ | 56,540,515 | 24,070,766 | | 80,611,281 |
| Expenditures: | | | | | |
| Grants | | 8,485,371 | 10,582,806 | | 19,068,177 |
| General and administrative | | 2,258,901 | 1,122,414 | | 3,381,315 |
| Payment to State of Illinois General Revenue Fund | | 5,160,427 | | | 5,160,427 |
| Provision for estimated losses on program | | 0,100,.27 | | | 2,100,127 |
| loans receivable | _ | 2,500,000 | | | 2,500,000 |
| Total expenditures | _ | 18,404,699 | 11,705,220 | | 30,109,919 |
| Excess of revenues over | | | | | |
| expenditures | | 38,135,816 | 12,365,546 | | 50,501,362 |
| Other financing uses: | | | | | |
| Transfer out | _ | (5,200,000) | | | (5,200,000) |
| Net change in fund balances | | 32,935,816 | 12,365,546 | | 45,301,362 |
| Fund balances at beginning of year | _ | 247,018,945 | 111,513,781 | _ | |
| Fund balances at end of year | \$_ | 279,954,761 | 123,879,327 | _ | |
| Amounts reported for governmental activities in the | | | | _ | |
| activities are different due to interest on program | loar | ns receivable | | _ | 27,229 |
| Change in net assets of governmental a | acti | vities | | \$ | 45,328,591 |

ILLINOIS HOUSING DEVELOPMENT AUTHORITY (A Component Unit of the State of Illinois)

Proprietary Funds

Statement of Net Assets

June 30, 2005

| Carcan assets: | | Administrative Fund | Mortgage Loan Program Fund | Single Family Program Fund | Total |
|--|---|------------------------|-------------------------------------|-------------------------------------|---|
| Cash and cash equivalents | Assets: | | | | |
| Investment income receivable 570,273 570,273 1 | | | | | |
| Program loans receivable Interest receivable on program loans 764,000 143,2552 2,227,667 3,052,595 5,712,814 224,801,582 20,072,547 224,801,582 20,072,547 224,801,582 20,072,547 224,801,582 20,072,547 224,801,582 20,072,547 224,801,582 20,072,547 224,801,582 20,072,547 224,801,582 20,072,547 224,801,582 20,072,547 223,273,447 314,821,317 685,042,491 27,072,072,072,072,072,072,072,072,072,0 | Investments | \$ 69,930,699 | 2,102,064 | 699,082 | 69,930,699 570,273 |
| Noncurrent assets: Investments = restricted 146,947,727 223,273,447 314,821,317 685,042,491 Program loans receivable, net of current portion 38,834,023 535,530,069 588,465,402 1,162,829,494 (22,965,000) (14,150,000) (14,150,000) (22,965,000) (22,965,000) (22,965,000) (23,965,000) (2 | Program loans receivable Interest receivable on program loans | 432,552 | 19,287,000 2,227,667 | 13,763,000 | 33,814,000 5,712,814 |
| Investments - restricted 146,947,727 223,273,447 314,821,317 685,042,491 Program loans receivable, net of current portion Less allowance for estimated losses 8,815,000 (14,150,000) (14,150,000) (22,965,000) Net program loans receivable 30,019,023 521,380,069 588,465,402 1,139,864,494 Unamortized bond issuance costs 11,202,380 9,250,728 20,453,108 Real estate held for sale, net 65,779 995,637 1,061,416 498,089 | Total current assets | 89,694,234 | 45,047,446 | 19,180,619 | 153,922,299 |
| Unamortized bond issuance costs 65,779 11,202,380 9,250,728 20,453,108 Real estate held for sale, net 65,779 498,089 995,637 1,061,416 Capital assets, net 498,089 19,414,179 19,438 913,533,084 1,856,353,215 Total noncurrent assets 186,944,797 755,875,334 913,533,084 1,856,353,215 Total assets 276,639,031 800,922,780 932,713,703 2,010,275,514 Liabilities: Bonds and notes payable 17,620,000 136,475,000 154,095,000 Accrued interest payable 12,303,315 14,128,152 26,431,467 Deposits held in escrow 142,848,284 24,204,8783 2,272,411 25,940,510 Due to other funds 20,076,160 3,146,930 634,554 23,857,644 Total current liabilities 175,643,760 44,019,028 153,510,117 373,172,905 Noncurrent liabilities 175,643,760 649,220,984 887,215,596 1,712,080,340 Net assets: 1 498,089 151,701,796 <t< td=""><td>Investments – restricted Program loans receivable, net of current portion</td><td>38,834,023</td><td>535,530,069</td><td></td><td>1,162,829,494</td></t<> | Investments – restricted Program loans receivable, net of current portion | 38,834,023 | 535,530,069 | | 1,162,829,494 |
| Real estate held for sale, net Capital assets, net Capital assets, net Other 65,779 498,089 498,089 9414,179 995,637 498,089 949,000 498,089 94,000 | Net program loans receivable | 30,019,023 | 521,380,069 | 588,465,402 | 1,139,864,494 |
| Total assets 276,639,031 800,922,780 932,713,703 2,010,275,514 | Real estate held for sale, net Capital assets, net | 498,089 | | - , , | 1,061,416 498,089 |
| Liabilities: Current liabilities: Bonds and notes payable 17,620,000 136,475,000 154,095,000 Accrued interest payable 12,303,315 14,128,152 26,431,467 Deposits held in escrow 142,848,284 142,848,284 142,848,284 2,272,411 25,940,510 Due to other funds 20,076,160 3,146,930 634,554 23,857,644 Total current liabilities 175,643,760 44,019,028 153,510,117 373,172,905 Noncurrent liabilities: 605,201,956 733,705,479 1,338,907,435 Total liabilities 175,643,760 649,220,984 887,215,596 1,712,080,340 Net assets: Invested in capital assets, net 498,089 498,089 498,089 Restricted for bond resolution purposes 151,701,796 45,498,107 197,199,903 Restricted for loan and grant programs 24,208,679 24,208,679 24,208,679 Unrestricted 76,288,503 76,288,503 76,288,503 | Total noncurrent assets | 186,944,797 | 755,875,334 | 913,533,084 | 1,856,353,215 |
| Current liabilities: Bonds and notes payable 17,620,000 136,475,000 154,095,000 Accrued interest payable 12,303,315 14,128,152 26,431,467 Deposits held in escrow 142,848,284 142,848,284 142,848,284 Accrued liabilities and other 12,719,316 10,948,783 2,272,411 25,940,510 Due to other funds 20,076,160 3,146,930 634,554 23,857,644 Total current liabilities 175,643,760 44,019,028 153,510,117 373,172,905 Noncurrent liabilities: 80,501,956 733,705,479 1,338,907,435 1,712,080,340 Net assets: 11,000,000 154,000,000 154,000,000 154,000,000 154,000,000 154,000,000 154,000,000 154,000,000 154,000,000 162,000,000 162,000,000 162,000,000 162,000,000 162,000,000 162,000,000 162,000,000 154,000,000 154,000,000 154,000,000 154,000,000 154,000,000 154,000,000 152,000,000 162,000,000 162,000,000 162,000,000 162,000,000 162,000,000 162,000,000 162,000,000 162,000,000 162,000,000 <td>Total assets</td> <td>276,639,031</td> <td>800,922,780</td> <td>932,713,703</td> <td>2,010,275,514</td> | Total assets | 276,639,031 | 800,922,780 | 932,713,703 | 2,010,275,514 |
| Noncurrent liabilities: 605,201,956 733,705,479 1,338,907,435 Total liabilities 175,643,760 649,220,984 887,215,596 1,712,080,340 Net assets: Invested in capital assets, net 498,089 498,089 Restricted for bond resolution purposes 151,701,796 45,498,107 197,199,903 Restricted for loan and grant programs 24,208,679 24,208,679 24,208,679 Unrestricted 76,288,503 76,288,503 | Current liabilities: Bonds and notes payable Accrued interest payable Deposits held in escrow Accrued liabilities and other | 12,719,316 | 12,303,315 10,948,783 | 14,128,152 2,272,411 | 26,431,467 142,848,284 25,940,510 |
| Bonds and notes payable, net of current portion 605,201,956 733,705,479 1,338,907,435 Total liabilities 175,643,760 649,220,984 887,215,596 1,712,080,340 Net assets: Invested in capital assets, net 498,089 498,089 Restricted for bond resolution purposes 151,701,796 45,498,107 197,199,903 Restricted for loan and grant programs 24,208,679 24,208,679 24,208,679 Unrestricted 76,288,503 76,288,503 | Total current liabilities | 175,643,760 | 44,019,028 | 153,510,117 | 373,172,905 |
| Net assets: 498,089 498,089 Invested in capital assets, net 498,089 151,701,796 45,498,107 197,199,903 Restricted for loan and grant programs 24,208,679 24,208,679 24,208,679 Unrestricted 76,288,503 76,288,503 | | | 605,201,956 | 733,705,479 | 1,338,907,435 |
| Invested in capital assets, net 498,089 498,089 Restricted for bond resolution purposes 151,701,796 45,498,107 197,199,903 Restricted for loan and grant programs 24,208,679 24,208,679 Unrestricted 76,288,503 76,288,503 | Total liabilities | 175,643,760 | 649,220,984 | 887,215,596 | 1,712,080,340 |
| Total net assets \$ 100,995,271 151,701,796 45,498,107 298,195,174 | Invested in capital assets, net Restricted for bond resolution purposes Restricted for loan and grant programs | 24,208,679 | 151,701,796 | 45,498,107 | 197,199,903 24,208,679 |
| | Total net assets | \$ 100,995,271 | 151,701,796 | 45,498,107 | 298,195,174 |

(A Component Unit of the State of Illinois)

Proprietary Funds

Statement of Revenues, Expenses, and Changes in Fund Net Assets

Year ended June 30, 2005

| | | Administrative Fund | Mortgage Loan Program Fund | Single Family Program Fund | Total |
|---|----|------------------------|-------------------------------------|-------------------------------------|------------------------|
| Operating revenues: | ø | 1 469 707 | 7.040.966 | 9.046.761 | 16 565 224 |
| Interest and other investment income Net increase in fair value of | \$ | 1,468,707 | 7,049,866 | 8,046,761 | 16,565,334 |
| investments | | 482,036 | 877,861 | 489,983 | 1,849,880 |
| Total investment income | | 1,950,743 | 7,927,727 | 8,536,744 | 18,415,214 |
| Interest earned on program loans | | 3,550,755 | 37,212,331 | 30,316,513 | 71,079,599 |
| Federal assistance programs | | 151,548,544 | 5,185,413 | | 156,733,957 |
| Service fees | | 9,371,623 | | | 9,371,623 |
| Development fees | | 498,920 | | | 498,920 |
| HUD savings Other | | 1,290,831 2,692,784 | 2,326,539 | | 1,290,831 5,019,323 |
| | | | | | |
| Total operating revenues | | 170,904,200 | 52,652,010 | 38,853,257 | 262,409,467 |
| Operating expenses: | | | | | |
| Interest expense | | | 40,422,293 | 38,076,493 | 78,498,786 |
| Federal assistance programs | | 151,548,544 | 5,185,413 | | 156,733,957 |
| Salaries and benefits | | 11,228,953 | | | 11,228,953 |
| Professional fees | | 1,325,244 | 12,000 | 45,000 | 1,382,244 |
| Other general and administrative | | 3,282,486 | 727.060 | 23,552 | 3,306,038 |
| Financing costs Provision for estimated losses | | 337,984 | 727,869 | 498,178 | 1,564,031 |
| on program loans receivable | | | 400,000 | | 400,000 |
| Total operating expenses | | 167,723,211 | 46,747,575 | 38,643,223 | 253,114,009 |
| Operating income | | 3,180,989 | 5,904,435 | 210,034 | 9,295,458 |
| Transfers in | | 276,894 | 5,458,147 | 13,552,035 | 19,287,076 |
| Transfers out | | (13,810,182) | (275,000) | (1,894) | (14,087,076) |
| Total transfers | | (13,533,288) | 5,183,147 | 13,550,141 | 5,200,000 |
| Change in net assets | | (10,352,299) | 11,087,582 | 13,760,175 | 14,495,458 |
| Net assets at beginning of year | | 111,347,570 | 140,614,214 | 31,737,932 | 283,699,716 |
| Net assets at end of year | \$ | 100,995,271 | 151,701,796 | 45,498,107 | 298,195,174 |

ILLINOIS HOUSING DEVELOPMENT AUTHORITY (A Component Unit of the State of Illinois)

Proprietary Funds

Statement of Cash Flows

Year ended June 30, 2005

| | | Administrative Fund | Mortgage Loan Program Fund | Single Family Program Fund | Total |
|--|------|---|---|--|---|
| Cash flows from operating activities: | - | | | | |
| Cash received from interest, service fees, and principal on program loans Cash payments for loaned amounts Cash received from federal assistance programs Cash payments for federal assistance programs Cash payments for operating expenses Interest on investments | \$ | 17,057,548 (1,038,564) 149,198,655 (143,900,434) (18,185,238) | 165,469,703 (56,498,888) 5,185,413 (5,185,413) | 131,110,717 (163,480,414) (1,932,591) | 313,637,968 (221,017,866) 154,384,068 (149,085,847) (20,117,829) |
| Other | | 1,522,834 (15,565,845) | 8,277,118 2,295,107 | 10,616,426 (1,481,381) | 20,416,378 (14,752,119) |
| Net cash provided by (used in) operating activities | - | (10,911,044) | 119,543,040 | (25,167,243) | 83,464,753 |
| Cash flows from noncapital financing activities: Proceeds from sale of revenue bonds and notes Principal paid on revenue bonds and notes Interest paid on revenue bonds and notes Transfers in Transfers out Other | _ | 276,894 (13,810,182) | 116,760,000 (223,266,949) (42,556,263) 5,458,147 (275,000) (3,747,496) | 338,433,372 (228,870,000) (36,715,338) 13,552,035 (1,894) (2,553,052) | 455,193,372 (452,136,949) (79,271,601) 19,287,076 (14,087,076) (6,300,548) |
| Net cash provided by (used in) noncapital financing activities | | (12 522 200) | (147.627.561) | 92 945 122 | (77.215.726) |
| 5 | - | (13,533,288) | (147,627,561) | 83,845,123 | (77,315,726) |
| Cash flows from investing activities: Purchase of investment securities Proceeds from sales and maturities of | | (649,023,846) | (593,836,468) | (977,400,069) | (2,220,260,383) |
| investment securities Developer escrow and other interest | _ | 669,266,692 3,653,977 | 623,769,557 | 918,152,142 | 2,211,188,391 3,653,977 |
| Net cash provided by (used in) investing activities Net increase (decrease) in cash and | _ | 23,896,823 | 29,933,089 | (59,247,927) | (5,418,015) |
| cash equivalents | | (547,509) | 1,848,568 | (570,047) | 731,012 |
| Cash and cash equivalents at beginning of year | | 13,815,184 | 253,496 | 1,269,129 | 15,337,809 |
| Cash and cash equivalents at end of year | \$ | 13,267,675 | 2,102,064 | 699,082 | 16,068,821 |
| Reconciliation of operating income to net cash provided by (used in) operating activities: Operating income Adjustments to reconcile operating income to | \$ | 3,180,989 | 5,904,435 | 210,034 | 9,295,458 |
| net cash provided by (used in) operating activities: Interest expense Depreciation and amortization Provision for estimated losses on program loans receivable Changes in assets and liabilities: | | 202,549 | 40,422,293 800,000 400,000 | 38,076,493 | 78,498,786 1,002,549 400,000 |
| Decrease (increase) in investment income receivable Decrease (increase) in program loan and | | (287,637) | 452,020 | 786,357 | 950,740 |
| interest receivable Increase (decrease) in due to/from other funds Decrease in other liabilities Decrease (increase) in other assets Other | _ | 4,662,293 (3,057,650) (8,020,051) (3,594,739) (3,996,798) | 67,491,537 4,978,307 (705,155) 1,393,611 (1,594,008) | (62,989,462) (1,375,190) (31,043) 155,568 | 9,164,368 545,467 (8,756,249) (2,045,560) (5,590,806) |
| Total adjustments | | (14,092,033) | 113,638,605 | (25,377,277) | 74,169,295 |
| Net cash provided by (used in) operating activities | \$ _ | (10,911,044) | 119,543,040 | (25,167,243) | 83,464,753 |

(A Component Unit of the State of Illinois)

Notes to Financial Statements

June 30, 2005

Note A —Authorizing Legislation

The Illinois Housing Development Authority (the Authority) is a body politic and corporate of the State of Illinois (the State) created by the Illinois Housing Development Act, as amended (the Act), for the purposes of assisting in the financing of decent, safe, and sanitary housing for persons and families of low and moderate income in the State and assisting in the financing of residential mortgages in the State. To accomplish its purposes, the Authority is authorized by the Act to make mortgage or other loans to nonprofit corporations and limited-profit entities for the acquisition, construction, or rehabilitation of dwelling accommodations and to acquire, and to contract and enter into advance commitments to acquire, residential mortgage loans from lending institutions. The Act also authorizes the Authority to issue its bonds and notes to fulfill corporate purposes, including the financing of mortgage and construction loans, the acquisition of residential mortgage loans and the making of loans for housing related commercial facilities. The Authority has issued various bonds and notes to finance mortgage loans and construction loans, to purchase residential mortgage loans from lending institutions and to make loans to private lending institutions for making new residential mortgage loans.

The bonds and notes outstanding as of June 30, 2005, as shown on the Authority's financial statements consist of both general and special limited obligations of the Authority (see note F). The full faith and credit of the Authority are pledged for payment of general obligation bonds and notes. The Authority has the power under the Act to have up to \$3,600,000,000 of general and special limited obligation bonds and notes outstanding, excluding those issued to refund outstanding bonds and notes. At June 30, 2005, amounts outstanding against this limitation were approximately \$1,800,000,000.

Note B—Summary of Significant Accounting Policies

The following summarizes the significant accounting policies of the Authority:

Reporting Entity

As defined by accounting principles generally accepted in the United States established by the Governmental Accounting Standards Board (GASB), the financial reporting entity consists of the primary government, as well as its component units, which are legally separate organizations for which the elected officials of the primary government are financially accountable. Financial accountability is defined as:

- (a) Appointment of a voting majority of the component unit's board, and either a) the ability of the primary government to impose its will, or b) the possibility that the component unit will provide a financial benefit to or impose a financial burden on the primary government; or
- (b) Fiscal dependency on the primary government.

For financial reporting purposes, the Authority is a component unit of the State of Illinois. The Authority has no component units.

A1-19 (Continued)

(A Component Unit of the State of Illinois)

Notes to Financial Statements
June 30, 2005

Basis of Presentation

Government-Wide Statements – The government-wide statement of net assets and statement of activities report the overall financial activity of the Authority. Eliminations have been made to minimize the double-accounting of internal activities of the Authority. These statements distinguish between the *governmental* and *business-type* activities of the Authority. Governmental activities generally are financed through taxes, intergovernmental revenues and other nonexchange transactions. Business-type activities are financed in whole or in part by fees charged to external parties.

The statement of activities presents a comparison between direct expenses and program revenues for the different business-type activities of the Authority and for each function of the Authority's governmental activities. Direct expenses are those that are clearly identifiable with a specific function. Program revenues include (a) charges paid by the recipients for goods or services offered by the programs and (b) grants and contributions that are restricted to meeting the operational or capital requirements of a particular program. Revenues that are not classified as program revenues, including all taxes, are presented as general revenues.

Fund Financial Statements – The fund financial statements provide information about the Authority's funds. Separate statements for each fund category, governmental and proprietary, are presented. The emphasis on fund financial statements is on major governmental and proprietary (enterprise) funds, each displayed in a separate column. Proprietary fund operating revenues, such as charges for services, result from exchange transactions associated with the principal activity of the fund including interest income, service fees, and development fees. Exchange transactions are those in which each party receives and gives up essentially equal values.

The Authority reports the following major governmental funds:

Illinois Affordable Housing Trust Fund

The Authority is designated administrator of the Illinois Affordable Housing Program. The program is funded by the Illinois Affordable Housing Trust Fund with funds generated from a portion of the State real estate transfer tax collected by the Illinois Department of Revenue and held within the State Treasury. The funds are appropriated to the Illinois Department of Revenue by the General Assembly. In accordance with State statute, the Authority makes grants and low or no interest mortgages or other loans, some with deferred repayment terms, to acquire, construct, rehabilitate, develop, operate, insure, and retain affordable single family and multi-family housing for low and very low income households.

HOME Investment Partnerships Program

The Authority is designated program administrator for the HOME Investment Partnerships Program (HOME Program) for the State, the funds of which are appropriated to the Department of Revenue by the General Assembly. Under this program, the Authority seeks applicants and approves funding commitments for federal affordable housing funds made available under the HOME Program provisions of the 1990 National Affordable Housing Act.

A1-20 (Continued)

(A Component Unit of the State of Illinois)

Notes to Financial Statements
June 30, 2005

The Authority reports the following major proprietary funds:

Administrative Fund

Development fee and financing fee income related to multi-family mortgage loans, income from service fees and operating expenses of the Authority are accounted for in the Administrative Fund. In addition, the Administrative Fund has provided for supplemental financing of certain developments through residual income loans and below market financing for various developments through the Authority's Housing Partnership Program (see note E), and its lending program in conjunction with a debt service savings sharing agreement (the FAF Savings Program) with the United States Department of Housing and Urban Development (HUD) (see note K).

The Administrative Fund net assets that are classified as restricted by contractual agreement consist of the FAF Savings Program and income from insurance proceeds that was required to be disbursed as a loan to Lake Grove Village (ML-248).

Mortgage Loan Program Fund

The Mortgage Loan Program Fund accounts for the financing of low and moderate income housing developments from the proceeds of Multi-Family Housing Bonds, Multi-Family Program Bonds, Multi-Family Variable Rate Demand Bonds, Multi-Family Housing Revenue Bonds, Housing Bonds, Housing Finance Bonds, Multifamily Housing Revenue Bonds (Marywood), Multifamily Bonds (Turnberry) and Affordable Housing Program Trust Fund Bonds, and for the retirement of such obligations.

The Authority holds first mortgage liens on such developments. Affordable Housing Trust Fund Bond accounts include a transfer of funds from the Illinois Affordable Housing Trust Fund.

Single Family Program Fund

The Single Family Program Fund accounts for the proceeds of Homeowner and Residential Bonds issued to provide funds for the purchase from lending institutions of mortgage loans on owner-occupied, one to four unit dwellings acquired by eligible buyers.

The use of tax exempt financing to provide eligible borrowers with below market-rate mortgage loans involves federal restrictions on expenses chargeable to the program. Any expenses incurred in the program in excess of such maximum amounts are absorbed by the Administrative Fund.

Basis of Accounting

The government-wide and proprietary fund financial statements are reported using the economic resources measurement focus and the accrual basis of accounting. Revenues are recorded when earned and expenses are recorded at the time liabilities are incurred, regardless of when the related cash flow takes place. Nonexchange transactions, in which the Authority receives value without directly giving equal value in exchange, include revenues from federal assistance programs. Revenue from these sources is recognized in the fiscal year in which all eligibility requirements have been met.

A1-21 (Continued)

(A Component Unit of the State of Illinois)

Notes to Financial Statements
June 30, 2005

Governmental funds are reported using the current financial resources measurement focus and the modified accrual basis of accounting. Revenues are recognized as soon as they are both measurable and available. Revenues are considered to be available when they are collectible within the current period or soon enough thereafter to pay liabilities of the current period. For this purpose, the Authority considers revenues to be available if they are collected within 60 days of the end of the current fiscal year.

Separate fund financial statements are provided for governmental and proprietary funds. Major individual governmental funds and proprietary funds are reported as separate columns in the fund financial statements.

The Authority applies all GASB pronouncements for the Authority's proprietary funds, as well as the following pronouncements issued on or before November 30, 1989, unless those pronouncements conflict with or contradict GASB pronouncements: Statements and Interpretations of the Financial Accounting Standards Board, Accounting Principles Board Opinions, and Accounting Research Bulletins of the Committee on Accounting Procedure.

Fund Equity

In the fund financial statements, governmental funds report reservations of fund balance for amounts that are not available for appropriation or are legally restricted by outside parties for use for a specific purpose. Designations of fund balance represent tentative plans by the Authority for financial resource utilization in a future period as documented in the minutes or budgeting process for a succeeding year. Such plans are subject to change from original authorizations and may never result in expenditures.

The designations of the Authority's Administrative Fund unrestricted net assets and net assets invested in capital assets as of June 30, 2005 are as follows:

| Housing Partnership Program | \$ | 7,500,000 |
|--|-----|------------|
| To pay expenses for programs under commitment or contract | | 1,000,000 |
| To pay possible losses arising in the Multi-Family Bond Fund | | |
| Program attributable, but not limited to, delinquencies or defaults on | | |
| uninsured or unsubsidized loans | | 13,000,000 |
| Provide funds to purchase single family mortgage loans which will | | |
| eventually be purchased with proceeds from future issuances of | | |
| IHDA bonds | | 25,000,000 |
| Provide funds and reserves to support the Mortgage Participation | | |
| Certificate Program | | 30,000,000 |
| | \$_ | 76,500,000 |

A1-22 (Continued)

(A Component Unit of the State of Illinois)

Notes to Financial Statements
June 30, 2005

The designations of the Administrative Fund unrestricted net assets may be amended or rescinded by the Members of the Authority.

Net Assets

In the government-wide and proprietary fund financial statements, equity is displayed in three components as follows:

Invested in Capital Assets, Net of Related Debt – This consists of capital assets, net of accumulated depreciation, less the outstanding balances of any bonds, mortgages, notes, or other borrowings that are attributable to the acquisition, construction, or improvement of those assets.

Restricted – This consists of net assets that are legally restricted by outside parties or by outside parties or by law through constitutional provisions or enabling legislation. When both restricted and unrestricted resources are available for use, generally it is the Authority's policy to use restricted resources first, then unrestricted resources when they are needed.

The use of assets of each of the program funds is restricted by the related bond and note resolutions of the Authority. Certain amounts in the above program funds are considered subject to the restriction that they be applied to the financing of housing for the respective program purposes or to the retirement of obligations issued for such purposes; these amounts may include certain investment earnings attributable to the respective fund net assets. State statute restricts the use of the Illinois Affordable Housing Trust Fund and the HOME Program as noted above. Accordingly, fund balances of these governmental funds are reserved for loans not due within one year. All net assets of the governmental activities column of the Authority-wide financial statements are restricted with respect to the use of cash investments and loan amounts that are to be repaid to the Authority. (See note E for schedules of aging for the loans made under these programs. In addition, see the governmental funds - balance sheet, fund balance).

Unrestricted – This consists of net assets that do not meet the definition of "restricted" or "invested in capital assets, net of related debt."

A1-23 (Continued)

(A Component Unit of the State of Illinois)

Notes to Financial Statements
June 30, 2005

Use of Estimates

The preparation of financial statements in conformity with accounting principles generally accepted in the United States of America requires management to use estimates and assumptions that affect the reported amounts of assets and liabilities at the date of the financial statements and the reported amounts of revenues, expenses, and expenditures during the reporting period. Actual results could differ from the estimates.

Risks and Uncertainties

The Authority invests in various investment securities. Investment securities are exposed to various risks such as interest rate, market, and credit risks. Due to the level of risk associated with certain investment securities, it is at least reasonably possible that changes in the values of investment securities will occur in the near term and that such changes could materially affect the amounts reported in the balance sheet and the statements of net assets.

The allowances for estimated losses are reported based on certain assumptions pertaining to the Authority's periodic review and evaluation of the loan portfolio, which is subject to change. Due to uncertainties inherent in the estimations and assumptions process, it is at least reasonably possible that changes in these estimates and assumptions in the near term would be material to the financial statements.

Cash and Cash Equivalents

For purposes of the statement of cash flows, the Authority considers all cash, certificates of deposits, time deposits, and short-term repurchase agreements to be cash equivalents.

Investments

Investments of the Authority, which are generally held to maturity, are reported at fair value, with the exceptions of nonparticipating investment contracts (demand repurchase agreements), which are reported at cost, and money market investments that have a remaining maturity at time of purchase of one year or less, which are reported at amortized cost. Fair value is determined by reference to public market prices and quotations from a securities pricing service.

The real estate investment is reported at the lower of amortized cost or fair value. The determination of fair value is based upon periodic valuations that consider changes in market condition, development and disposition costs, and estimated holding period. Net operating income of ML-181 is recorded as other income and is applied primarily toward the Authority's debt service obligations of the bonds issued to refinance the development.

The investment of funds is restricted by various bond and note resolutions of the Authority and the Act, generally, to direct obligations of the United States government; specific bank obligations, certain of which are fully secured as required by the bond and note resolutions; and obligations of other governmental entities which meet defined standards. The type of collateral instruments that secure the demand repurchase agreements held by the Authority is subject to the same restrictions described above. Generally, collateral instruments are held by third party institutions.

A1-24 (Continued)

(A Component Unit of the State of Illinois)

Notes to Financial Statements
June 30, 2005

Program Loans Receivable

Program loans receivable include mortgage loans receivable, advances receivable and residual income loans receivable. Mortgage loans receivable include initial development fees and certain amounts of interest and service fees that have been charged by the Authority and added to the loan balance. The due dates for advances and residual income loans receivable are dependent upon future events as specified in the related loan or advance agreements. All loans are reported at undiscounted face value.

Capital Assets

Capital assets of the Authority consist of investments in furniture, fixtures, and equipment, computer hardware and computer software and are defined by the Authority as assets with an initial, individual cost of \$5,000 or more. Depreciation or amortization is on a straight-line basis over a period of five to ten years, depending upon the nature of the asset. Depreciation and amortization expenses for fiscal year 2005 were approximately \$207,000.

Real Estate Held for Sale

Real estate held for sale arises from foreclosures or other mortgage default-related actions on properties pledged as collateral on mortgage loans. Real estate held for sale in connection with the Single Family Program Fund is recorded at the unpaid principal balance of the loans. Since substantially all such loans are covered by pool insurance, based on the Authority's past experience, it is anticipated that the Authority will recover substantially all of the unpaid principal balances of the loans through proceeds arising from the sale of such property and certain insurance proceeds.

Bond Discount and Issuance Costs

Discount on bonds is deferred and amortized using a method approximating the effective interest method. Debt issuance costs are deferred in the corresponding bond accounts and amortized over the life of the related bonds using a method approximating the effective interest method. When these costs exceed the designated amounts per the bond agreements, the excess bond issuance costs are expensed to the Administrative Fund.

Operations

Development fee and financing fee income are deferred and amortized over the contractual life of the loan as a yield adjustment using a method approximating the effective interest method. Such amortized fees are recognized as interest income. Fees earned on loans, which the Authority does not directly originate, such as loans financed through Other Financings (see note F), are recognized as income in the Administrative Fund generally at the time of initial closing.

Annual service fees charged by the Authority to loan recipients, which are deposited in the respective program funds or added to program loans receivable, are recorded as income in the Administrative Fund through interfund accounts.

Operating expenses include general and administrative expenses of the Authority; salaries and benefits; costs and expenses incurred in connection with the amortization, issuance and sale of

A1-25 (Continued)

(A Component Unit of the State of Illinois)

Notes to Financial Statements
June 30, 2005

certain bonds and notes; fees and expenses of trustees and depository and paying agents; and costs related to analyses, surveys, appraisals and other matters pertaining to maintenance and evaluation of program loans receivable. Operating costs and expenses are charged to expense as incurred, except those directly related to loan or program originations, which are deferred, netted against fee income for loans originated, and amortized over the contractual life of the related loan or program.

A portion of the Authority's operating expenses of administering the Illinois Affordable Housing Trust Fund and the HOME Program is absorbed by these programs. Similarly, related resolutions of various bonds issued allow for the bond accounts to absorb a certain level of operating expenses. Expenses in excess of the allowable ceilings set forth in the resolutions are charged to the Administrative Fund.

Direct expenses as shown in the statement of activities include allocations of Administrative Fund expenses of Authority departments directly involved in the production or monitoring activities associated with the programs, as well as certain costs, both internally and externally incurred, associated with these programs. Administrative costs include certain administrative and supportive functions and all overhead expenses.

Compensated Absences

The Authority grants vacation and sick leave to all employees and accrues for unused compensated absences. Vacations are allotted on a calendar year basis and are intended to be taken during that year. Unused sick leave allowance is carried forward and accumulated. In the event of termination, employees are paid for all earned but unused vacation time and, within a maximum time limit, for one half of accumulated sick leave earned. At June 30, 2005, unused compensated absences, which are included in other liabilities, were \$486,169. The Authority has no other post-employment benefits.

Provision for Estimated Losses on Program Loans

The Authority provides for estimated losses on program loans in its proprietary and governmental funds based upon the periodic review and evaluation of the loan portfolio and provides additional amounts, if it deems necessary, for estimated losses for individual loans in the funds. In making such review and evaluation, the Authority considers current economic conditions, occupancy and rental level projections, financial statement analyses, on-site inspections, independent appraisals of certain developments, insurance coverages and such other factors as it deems necessary.

Note C—Cash and Investments

The Authority's Financial Management Policy (the "Policy") contains the following stated objectives:

• Safety of principal – Preservation and safety of principal is the foremost objective of the Authority's investments. Each investment transaction shall seek to ensure that capital losses within the investment portfolio are avoided, whether they be from securities defaults or erosion of market value.

A1-26 (Continued)

(A Component Unit of the State of Illinois)

Notes to Financial Statements
June 30, 2005

- Liquidity The investments portfolio shall remain sufficiently flexible to enable the Authority to meet all operating requirements which may be reasonably anticipated in any fund. This is accomplished by structuring the portfolio so that securities mature concurrent with cash needs to meet anticipated demand.
- Maximum rate of return The investment portfolio shall be designed with the purpose of regularly exceeding the average return of United States Treasury obligations of comparable maturities. The investment program shall seek to augment returns above this threshold, consistent with risk limitations identified herein and prudent investment principles.

Interest Rate Risk

The Authority's policy does not limit the maturity of investments as a means of managing its exposure to fair value losses arising from an increasing rate environment.

As of June 30, 2005, the Authority had the following investments, maturities, and credit quality.

| | | Investment maturities (in years) | | | | | | | |
|--------------------------------------|-----------------|----------------------------------|------------|---------|--------------|-----------------------|--|--|--|
| Investment | Carrying amount | Less than 1 | 1-5 | 6-10 | More than 10 | Custodial credit risk | | | |
| Demand Repurchase Agreements | \$ 152,299,976 | 618,916 | _ | _ | 151,681,060 | _ | | | |
| United States Agency Obligations | 561,493,016 | 509,693,902 | 47,572,746 | _ | 4,226,368 | _ | | | |
| United States Government Obligations | 47,713,263 | 20,749,335 | 12,643,205 | 383,597 | 13,937,126 | _ | | | |
| Municipal Obligations and Other | 2,115,140 | | 303,692 | 495,507 | 1,315,941 | | | | |
| | \$ 763,621,395 | 531,062,153 | 60,519,643 | 879,104 | 171,160,495 | | | | |

Demand repurchase agreements are collateralized by obligations of the United States Government or its agencies, or direct investments of such obligations and have one-day demand of funds provisions exercisable at the Authority's option. The market value of securities subject to such agreements must be maintained at least equal to 100% of the principal of and accrued interest on the invested funds by marking to market at least weekly and using an immediate under value cure provision.

Credit Risk

Statutes of the State and resolutions of the Authority authorize the Authority to invest in obligations of the United States Government, agencies and instrumentalities of the United States Government, demand repurchase agreements and other banking arrangements. The Authority may also invest its funds in such investments as may be lawful for fiduciaries in the State. Except for a portion of the funds of the Affordable Housing Trust Fund and HOME Program, all funds are held outside of the State Treasury in various banks and financial institutions.

The Authority's investments in United States Agency Obligations and Municipal Obligations and Other are all rated Aaa by Moody's and/or AAA by Standard & Poor's.

A1-27 (Continued)

(A Component Unit of the State of Illinois)

Notes to Financial Statements

June 30, 2005

The counterparties to the demand repurchase agreements are institutions whose unsecured debt securities are rated at least equal to the ratings on the Authority's debt, or in the case of short-term program fund investments, the highest short-term rating category. The counterparties, carrying amount of the repurchase agreements and ratings as of June 30, 2005 are listed below.

| Counterparty | Rating (Outlook) S&P / Moody's | Carrying amount |
|---------------------------|--------------------------------|---------------------|
| Bayerische Landesbank | AAA (Negative) / Aaa | \$ 30,005,121 |
| Morgan Guaranty Trust | Aa- (Stable) / Aa2 | 42,684,807 |
| Morgan Stanley & Co. Inc. | A+ (Negative) / Aa3 | 8,824,122 |
| HSBC Bank | AA- (Stable) / Aa2 | 4,854,786 |
| Société Générale | AA- (Stable) / Aa2 | 6,730,837 |
| Trinity Plus Funding Co. | AAA (Stable) / Aaa | 6,120,459 |
| Westdeutsche Landesbank | AA- (Negative) / Aa2 | 53,079,844 |

Concentration of Credit Risk

The Authority places no limit on the amount the Authority may invest in one issuer. Investments which comprise more than 5% of the Authority's investments as of June 30, 2005 are as follows:

| Investment | Carrying amount |
|--|---------------------|
| Federal Home Loan Bank | \$ 259,110,036 |
| Federal Home Loan Mortgage Corporation | 116,307,231 |
| Federal National Mortgage Corporation | 171,755,060 |

Investment in Real Estate

The Authority's investments also include the net carrying value of Lakeshore Plaza (ML-181) totaling \$30,237,415 at June 30, 2005. The Authority acquired the real estate by deed in lieu of foreclosure on April 27, 1990.

The Authority records depreciation against ML-181 on a straight-line basis over forty years, as past market conditions did not allow for a sale of the property. At June 30, 2005, the net carrying value of ML-181 was \$30,237,415 and accumulated depreciation was \$9,411,000.

It is the intent of the Authority to continue to own and operate ML-181 until the Authority determines that a sale or other disposition of the development would be in the best interests of the Authority. The Authority cannot predict at this time as to the dates on which, or the circumstances pursuant to which, such determinations might be made.

A1-28 (Continued)

(A Component Unit of the State of Illinois)

Notes to Financial Statements
June 30, 2005

Note D-Interfund Receivables, Payables, and Transfers

Interfund Balances

The Authority reports interfund balances among its funds. These balances generally consist of accruals for various revenues or expenses due to a fund, but received or paid to another, and subsidy transfers between funds. These amounts are generally paid or received within the subsequent fiscal year.

Interfund accounts receivable (payable) balances at June 30, 2005 consisted of the following:

| | _ | Payable From | | | | | | | | |
|-----------------------|-----|--|-----------------|----------------|-----------------------------|-----------------------------|------------|--|--|--|
| Receivable To | | Illinois Affordable Housing Trust | HOME Program | Administrative | Mortgage Loan Program | Single Family Program | Total | | | |
| Administrative | \$ | 623,603 | 323,948 | _ | 3,146,930 | 634,554 | 4,729,035 | | | |
| Home Program | | _ | _ | 3,613 | _ | _ | 3,613 | | | |
| Mortgage Loan Program | _ | | | 20,072,547 | | | 20,072,547 | | | |
| | \$_ | 623,603 | 323,948 | 20,076,160 | 3,146,930 | 634,554 | 24,805,195 | | | |

Interfund accounts receivable (payable) between the Mortgage Loan Program and the Administrative Fund primarily consists of a fiscal year 2000 operating transfer of \$10.4 million to the Multi-Family Housing Revenue Bond Accounts made from the Administrative Fund in conjunction with the issuance of the Multi-Family Housing Revenue Bonds, Series 2000A (Lakeshore Plaza Development) and the corresponding transfer of the carrying value of the real estate investment, ML-181, to these accounts. This interfund receivable is expected to be reduced over a period of successive fiscal years.

The Authority records transfers between program funds for various purposes including fund closings, earnings transfers, program subsidies, and equity contributions for the initial financing of the Authority's programs.

A1-29 (Continued)

(A Component Unit of the State of Illinois)

Notes to Financial Statements
June 30, 2005

Transfers

Transfers for the year ended June 30, 2005 consisted of the following:

| | Transfers Out | | | | | | |
|--|--|-----------------------|-----------------------------|-----------------------------|------------------------------------|--|--|
| Transfer In | Illinois Affordable Housing Trust | Administrative | Mortgage Loan Program | Single Family Program | Total | | |
| Administrative Mortgage Loan Program Single Family Program | \$ 5,200,000 — | 258,147 13,552,035 | 275,000 — — | 1,894 | 276,894 5,458,147 13,552,035 | | |
| | \$ 5,200,000 | 13,810,182 | 275,000 | 1,894 | 19,287,076 | | |

Pursuant to the Illinois Affordable Housing Act, amounts up to \$10,000,000 in any fiscal year may be transferred, following an annual Authority certification to the Illinois Department of Revenue of the amounts required to be withdrawn, from the Illinois Affordable Housing Trust Fund to the Affordable Housing Program Trust Fund Bond Accounts. The amounts transferred during the year ended June 30, 2005 totaled \$5,200,000. The transfers out from the Administrative Fund were to provide \$10.0 million to the Homeowner Mortgage Revenue Bond Accounts for the purpose of acquiring single family loans and to pay approximately \$3.5 million of issuance and other costs of certain bond issuances.

Note E—Program Loans Receivable

The Authority has loans throughout the State, of which approximately two-thirds are in the Chicago metropolitan area.

Loans receivable in the Mortgage Loan Program Fund are secured by first mortgage liens on the related developments. Each development is subject to a regulatory agreement under which the Authority has certain powers relating to rents, profits, occupancy, management, and operations. Monies are required to be deposited in reserve accounts monthly by all mortgagors for real estate tax reserves and by substantially all mortgagors for insurance and replacement reserves. See note G regarding these reserves and other deposits held in escrow.

The ability of the mortgagors to make required payments on the mortgage loans receivable depends principally upon the related developments achieving and sustaining sufficient occupancy and rental levels to support such payments. With respect to most developments financed from proceeds of Multi-Family Housing Bonds and Multi-Family Program Bonds, the Authority, HUD and the owners of the developments have entered into agreements whereby HUD will make, under its Section 8 Program, housing assistance payments for the developments. With respect to a portion of loans within its Housing Bond accounts, the Authority has made loans to finance developments entitled to interest reduction payments by HUD under Section 236 of the National Housing Act for all or a portion of the dwelling units

A1-30 (Continued)

(A Component Unit of the State of Illinois)

Notes to Financial Statements
June 30, 2005

in the developments. Such federal subsidies, together with the rents to be paid by the tenants, are estimated by the Authority, prior to its issuing an initial mortgage loan commitment, to provide sufficient funds to pay the costs of operation, maintenance, administration, mortgage payments, and Authority fees with respect to each of the developments.

At June 30, 2005, for loans financed under the Mortgage Loan Program Fund, amounts in arrears equal to more than two months debt service payments and required deposits to tax and insurance and/or replacement reserves were \$699,580 and \$404,510, respectively.

For certain past delinquencies, the related developments have not been able to generate net rental income sufficient to pay scheduled debt service and reserve deposits in full. In the opinion of the Authority, these deficiencies of net rental income have arisen for various reasons including (i) the existence of physical defects in the development which have caused operational problems, (ii) higher than anticipated operating expenses of the development and (iii) depressed rental market conditions in the development's local area.

In certain cases, cash deficiencies of developments, including certain developments as to which the related mortgage loans are not delinquent as to scheduled debt service payments or required reserve deposits, have been funded in part by advances from the owners of the respective developments. However, there generally can be no assurance that the owners will make additional advances for this purpose. For certain mortgage loans, the Authority holds reserve deposits and letters of credit that may be applied toward delinquencies.

The Authority has pursued actions available under the mortgage and regulatory agreements to cure certain delinquencies. With respect to some developments, the need for capital improvements, repairs, marketing campaigns and other expenditures may be indicated. Where necessary and appropriate, the Authority has committed and/or advanced residual income loans from the Administrative Fund or mortgage loan increases from the related program account to finance these expenditures. In certain instances the Authority has initiated actions to effect necessary changes in the management of the developments. In addition, the Authority has, in some cases, filed suit against the applicable general contractors and/or bonding companies seeking corrections of the development's physical defects and has instituted foreclosure proceedings for certain developments.

The Authority has a second mortgage agreement relating to a \$6.1 million first mortgage for Innsbruck Apartments, ML-19. Under this agreement, upon the development's payment of a debt service amount as set forth in the agreement, the Authority, from its Administrative Fund, was obligated to subsidize debt service payments related to the first mortgage up to a maximum of \$6.2 million. The subsidy payments were applied to receivables within the Mortgage Loan Program. The maximum subsidy amount was reached in May 1999, after which the development became fully obligated for debt service of the receivables of the above bond accounts. The development is obligated to reimburse the Administrative Fund debt service subsidy payments from a portion of residual receipts generated from the development.

The Authority's policy for converting mortgage loans to non-accrual status is based upon the recording of a specifically identifiable allowance for estimated loss. Throughout fiscal year 2005, the accrual of interest and service fee income was suspended on approximately \$9.6 million of mortgage loans in the Mortgage Loan Program Fund and \$7.0 million of mortgage loans in the Administrative Fund for which allowances for estimated losses had been provided, and such income was recognized only as received. Interest and service fee income due but not accrued was approximately \$519,000 in the Administrative Fund at

A1-31 (Continued)

(A Component Unit of the State of Illinois)

Notes to Financial Statements
June 30, 2005

June 30, 2005. In addition, the Authority does not accrue interest income on approximately \$15.6 million of mortgage loans recorded in the Administrative Fund. Payments made on such loans, which generally are payable from residual receipts, if any, of the affected development funds, are recognized only as received. The annual amount of interest on these loans is approximately \$299,000.

The Authority, through its Housing Partnership Program, provides loans to not-for-profit organizations, community groups and cities to finance the rehabilitation of existing housing and for the construction of new housing for low and moderate income persons and families. The program's activities are recorded in the Administrative Fund. At June 30, 2005, loans receivable under this program were approximately \$7.4 million.

In June 1994, the Authority entered into a Risk Sharing Agreement (Agreement) with HUD that permitted the Authority to participate in HUD's Pilot Risk Sharing Program, which has since been converted to a permanent program. Under this program, HUD will insure certain mortgage loans on multi-family housing developments (Risk Sharing Loans). HUD has authorized the Authority to make an unlimited amount of loans for such developments. Under the Agreement, the Authority will underwrite Risk Sharing Loans following its underwriting guidelines. HUD will insure the Risk Sharing Loans and will bear 10 to 90% of the loss, as elected by the Authority, in the event of a foreclosure. The Authority will bear the remainder of the risk.

The Authority, as of June 30, 2005, has entered into 28 Risk Sharing Loans totaling \$144,172,148 and elected that HUD assume 10% to 50% of the loss with respect to those loans. Except for three loans totaling \$16,591,000 which were financed through the issuance of the Authority's Housing Finance Bonds, one loan in the amount of \$15,460,000 which was financed through the issuance of the Authority's Multi-Family Housing Revenue Bonds (Marywood) and two loans totaling \$10,993,148 which were financed through the issuance of the Authority's Multi-Family Housing Bonds, these loans are not included in the Authority's financial statements as the Authority sold 100% participation interests in the loans to outside parties. The program's service and insurance fee incomes are recorded in the Administrative Fund.

In December 2000, the Authority received a commitment from Ambac Assurance Corporation (Ambac) under which Ambac will insure mortgage loans (Ambac Loans) on multi-family housing developments under the Authority's Mortgage Participation Certificate Program. Ambac has guaranteed repayment of principal and interest due on a timely or accelerated basis in accordance with the agreement between the Authority and Ambac. Once Ambac Loans are issued and minimum threshold requirements are met, Ambac and the Authority will enter into a sharing agreement on the remaining principal balance on each mortgage loan. As of June 30, 2005, the Authority has entered into twelve Ambac Loans totaling \$130,751,000.

At June 30, 2005, for loans financed under the Risk Sharing and Mortgage Participation Certificate Programs, there were no amounts in arrears equal to more than two months debt service payments or required deposits to tax and insurance and/or replacement reserves.

With respect to the mortgage loans funded by the Homeowner Mortgage Revenue Bonds, substantially all delinquent mortgage loans receivable at June 30, 2005, were covered by pool insurance, which provides for an aggregate limit equal to 3.5% of the aggregate original principal amount of mortgage loans so

A1-32 (Continued)

(A Component Unit of the State of Illinois)

Notes to Financial Statements
June 30, 2005

covered, less a deductible ranging from 0 to 1.0% of the aggregate of the original amount of all mortgage loans covered.

Loans made through the Illinois Affordable Housing Trust Fund are to acquire, construct, rehabilitate, develop, operate, insure, and retain affordable single family and multi-family housing for low and very low-income households. Interest rates on these loans are set at below market rates and have ranged from 0% to 7.0%, with most rates set at 2.0% or below. Loans have maturities of up to 40 years, with some loans carrying deferred payment terms. The approximate aging of the Illinois Affordable Housing Trust Fund receivables as of June 30, 2005, is as follows:

| | Principal due by June 30 | | | | | | |
|-------------------|------------------------------|--------|---------------------|---------|---------|--|--|
| | | | | After | | | |
| Interest rate – % | 2006 | 2011 | 2021 | 2021 | Total | | |
| | | (Do | llars in thousands) | | | | |
| 0 - 0.99 | \$ 2,837 | 7,676 | 17,142 | 64,401 | 92,056 | | |
| 1 - 1.99 | 1,648 | 9,266 | 25,106 | 62,577 | 98,597 | | |
| 2 - 3.99 | 384 | 1,721 | 3,304 | 6,219 | 11,628 | | |
| 4 - 7.00 | 32 | 209 | 540 | 499 | 1,280 | | |
| | \$ 4,901 | 18,872 | 46,092 | 133,696 | 203,561 | | |

The approximate aging of the receivables of the HOME program as of June 30, 2005, is as follows:

| | Principal due by June 30 | | | | | | |
|-------------------|------------------------------|-------|----------------------|--------|---------|--|--|
| | | | | After | | | |
| Interest rate – % | 2006 | 2011 | 2021 | 2021 | Total | | |
| | | (Do | ollars in thousands) | | | | |
| 0 - 0.99 | \$ 140 | 814 | 4,897 | 31,243 | 37,094 | | |
| 1 - 1.99 | 3,042 | 4,948 | 20,702 | 55,124 | 83,816 | | |
| 2 - 3.99 | 203 | 1,079 | 2,461 | 810 | 4,553 | | |
| 4 - 5.00 | 30 | 152 | 587 | 1,389 | 2,158 | | |
| | \$ 3,415 | 6,993 | 28,647 | 88,566 | 127,621 | | |

The Authority has reviewed each program loan receivable, including those for developments in the construction or rent-up phases, for the purpose of determining ultimate collectibility. The Authority believes that the allowances for estimated losses at June 30, 2005 in the accompanying financial statements are adequate to cover estimated losses of the various funds. For fiscal year 2005, the Authority increased the allowance for estimated losses for the Illinois Affordable Housing Trust Fund by \$2,500,000 and by \$400,000 within the Mortgage Loan Program Fund. No other write-offs or other adjustments were made.

A1-33 (Continued)

(A Component Unit of the State of Illinois)

Notes to Financial Statements

June 30, 2005

Scheduled receipts of principal on proprietary fund program loans receivable in the five years subsequent to June 30, 2005 and thereafter are as follows:

| 2006 | \$ | 33,814,000 |
|------------|----|---------------|
| 2007 | | 37,435,000 |
| 2008 | | 42,384,000 |
| 2009 | | 42,845,000 |
| 2010 | | 41,650,000 |
| After 2010 | _ | 998,515,000 |
| | \$ | 1,196,643,000 |

Note F—Bonds and Notes Payable

Bonds and notes outstanding are general obligations (G.O.) of the Authority with the exception of Homeowner Mortgage Revenue Bonds, Affordable Housing Program Trust Fund Bonds, Multi-Family Variable Rate Demand Bonds, Housing Finance Bonds, Multifamily Housing Revenue Bonds (Marywood), Multifamily Bonds (Turnberry), Multi-Family Housing Bonds, 1995 Series A, and Multi-Family Housing Revenue Bonds, 2000 Series A, which are special limited obligations (S.L.O.) of the Authority, payable from pledged property as defined in their respective general resolutions. The Authority has also pledged its general obligation to the payment of the Affordable Housing Program Trust Fund Bonds to a limited extent and amounts.

Bonds and notes outstanding at June 30, 2005 are as follows. The June 30, 2004 amounts are shown for comparative purposes only.

A1-34 (Continued)

(A Component Unit of the State of Illinois)

Notes to Financial Statements
June 30, 2005

Mortgage Loan Program Fund

Bonds outstanding of the Mortgage Loan Program Fund are as follows:

| | Interest | | | | Amount | | | |
|-----------------------------------|-----------|----------------------|--------|------|----------------|-------------|--|--|
| | Maturity | Iaturity rate | | • | June 30 | | | |
| _ | dates | range-% | class | _ | 2004 | 2005 | | |
| Multi-Family Housing Bonds: | | | | | | | | |
| 1979 Series B | 2019-2023 | 6.00 | G.O. | \$ | 275,000 \$ | _ | | |
| 1982 Series B | 2011-2017 | 7.00 | G.O. | | 18,840,000 | 14,195,000 | | |
| 1982 Series C | 2015-2025 | 5.00 | G.O. | | 22,035,000 | 20,765,000 | | |
| 1983 Series A | 2006-2025 | 10.75 | G.O. | | 1,286,949 | _ | | |
| 1991 Series A | 2005-2016 | 8.13-8.25 | G.O. | | 42,860,000 | 32,985,000 | | |
| 1992 Series A | 2005-2026 | 7.00-7.10 | G.O. | | 34,150,000 | 24,335,000 | | |
| 1993 Series A | 2005-2025 | 6.05-6.13 | G.O. | | 17,085,000 | 11,770,000 | | |
| 1993 Series C | 2005-2028 | 5.80-6.10 | G.O. | | 11,810,000 | 11,590,000 | | |
| 1994 Series B | 2005 | 6.80 | G.O. | | 210,000 | 175,000 | | |
| 1995 Series A | 2005-2021 | 5.20-5.95 | S.L.O. | | 20,580,000 | 19,705,000 | | |
| 2001 Series B | 2005-2043 | 4.60-5.50 | S.L.O. | _ | 10,745,000 | 10,575,000 | | |
| | | | | | 179,876,949 | 146,095,000 | | |
| Less unamortized discount thereon | | | | _ | 15,456,670 | 15,173,044 | | |
| | | | | \$ = | 164,420,279 \$ | 130,921,956 | | |

A1-35 (Continued)

(A Component Unit of the State of Illinois)

Notes to Financial Statements

June 30, 2005

| | | Interest | | Amount |
|--------------------------------|------------------------|------------------------|--------------|---|
| | Maturity | rate | Debt | June 30 |
| _ | dates | range-% | class | 2004 2005 |
| Multi-Family Program Bonds: | | | | |
| Series 1 | 2005-2021 | 6.63-6.75 | G.O. | \$ 45,715,000 \$ 42,470,000 |
| Series 2 (Taxable) | 2005 | 7.85 | G.O. | 2,815,000 |
| Series 3 | 2009-2023 | 6.05-6.20 | G.O. | 72,165,000 52,410,000 |
| Series 4 (Taxable) | 2005 | 7.65 | G.O. | 17,350,000 730,000 |
| Series 5 | 2007-2023 | 6.65-6.75 | G.O. | 74,725,000 18,525,000 |
| Series 6 (Taxable) | 2005-2006 | 8.23-8.28 | G.O. | 9,175,000 1,325,000 |
| | | | | \$ 221,945,000 \$ 115,460,000 |
| Housing Bonds: | | | | |
| 1999 Series A | 2005 2021 | 1 25 5 25 | G.O. | \$ 34,095,000 \$ 32,460,000 |
| 2003 Series A | 2005-2031 | 4.25-5.25 | G.O. | 20,860,000 20,650,000 |
| 2003 Series A 2003 Series B | 2005-2046 2010-2040 | 2.55-5.05 3.30-5.05 | G.O. G.O. | 55,285,000 53,190,000 |
| 2003 Series C | 2005-2034 | 2.05-4.95 | G.O. | 6,275,000 6,055,000 |
| 2004 Series A | 2005-2034 | 2.90-4.70 | G.O. | 25,000,000 24,350,000 |
| 2004 Series B | 2005-2034 | | G.O. | 10,000,000 9,595,000 |
| 2004 Series C | 2005-2034 | 5.00 1.90-5.45 | G.O. | 13,010,000 12,880,000 |
| 2005 Series A | 2005-2045 | 2.40-4.60 | G.O. | — 32,090,000 — 32,090,000 |
| 2005 Series B | 2005-2012 | 3.47-5.02 | G.O. | — 4,810,000 |
| | | | | £ 164.525.000 £ 106.000.000 |
| | | | | \$ <u>164,525,000</u> \$ <u>196,080,000</u> |
| Housing Finance Bonds: | | | | |
| 1999 Series B | 2005-2030 | 5.50-6.30 | S.L.O. | \$ 5,415,000 \$ 5,325,000 |
| 2000 Series A | 2005-2032 | 5.75-6.30 | S.L.O. | 9,205,000 9,075,000 |
| | | | | \$ 14,620,000 \$ 14,400,000 |
| Multi-Family Variable Rate | | | | |
| Demand Bonds: | | | | |
| Series 1996 A (Taxable)(1) | 2026 | 6.06 | S.L.O. | \$ 8,135,000 \$ 8,055,000 |
| Multi-Family Housing | | | | |
| Revenue Bonds: | | | | |
| Series 1997(1) | | 5.75 | G.O. | \$ 14,170,000 \$ 14,170,000 |
| Series 2000 A(1) | | 5.51 | S.L.O. | 41,585,000 40,785,000 |
| | | | | \$ 55,755,000 \$ 54,955,000 |
| | | | | |

⁽¹⁾ Interest rates on the bonds are determined weekly at a rate established by the Remarketing Agents on each Rate Determination Date. The Authority has agreements with liquidity providers to purchase any bonds tendered for purchase in accordance with the indentures with respect to which the Trustee does not, on the date any such tendered bonds are required to be purchased, have sufficient funds to make such purchase. Payment of the principal and interest on the bonds when due is insured by a financial guarantee insurance policy. The Authority has a general obligation to reimburse the insurer for any such payments made.

A1-36 (Continued)

(A Component Unit of the State of Illinois)

Notes to Financial Statements June 30, 2005

| | Interest | | | | Amount | | | |
|---|-----------|-----------|--------|---------|--------------------|-------------|--|--|
| | Maturity | rate | Debt | - | June 30 | | | |
| | dates | range-% | class | | 2004 | 2005 | | |
| Multifamily Housing Revenue Bonds: Marywood Apartment Homes, | | | | | | | | |
| Series 2003 | 2005-2046 | 4.50-5.20 | S.L.O. | \$_ | 15,865,000 \$ | 15,865,000 | | |
| Multifamily Bonds: Turnberry Village II Apartments | 2005-2045 | 4.50-4.75 | S.L.O. | - \$ | 5,320,000 \$ | 5,320,000 | | |
| 1 spartments | 2003 2013 | 1.50 1.75 | D.L.O. | Ψ= | <u>σ,σ2σ,σσσ</u> φ | 3,320,000 | | |
| Affordable Housing Program | | | | | | | | |
| Trust Fund Bonds: | | | | | | | | |
| Series 1994 A | 2004-2021 | 8.13-8.64 | S.L.O. | \$ | 41,380,000 \$ | _ | | |
| Series 1995 A | 2005-2022 | 6.99-7.82 | S.L.O. | | 37,080,000 | 2,855,000 | | |
| Series 2004 | 2005-2026 | 4.55-6.21 | S.L.O. | | _ | 44,430,000 | | |
| Series 2005 A | 2005-2027 | 5.60-6.35 | S.L.O. | _ | | 34,480,000 | | |
| | | | | \$ = | 78,460,000 \$ | 81,765,000 | | |
| Total Mortgage Loan Program Fu | nd | | | \$ | 744,501,949 \$ | 637,995,000 | | |
| Less unamortized discount ther | reon | | | _ | 15,456,670 | 15,173,044 | | |
| | | | | \$_ | 729,045,279 \$ | 622,821,956 | | |

A1-37 (Continued)

(A Component Unit of the State of Illinois)

Notes to Financial Statements

June 30, 2005

Single Family Program Fund

Bonds outstanding of the Single Family Program Fund are as follows:

| | | Interest | | | | Amount | | | |
|-----------------------------|----------|-----------|-------|----|------------|---------|--|--|--|
| | Maturity | rate Debt | | | June 30 | | | | |
| | dates | range-% | class | | 2004 | 2005 | | | |
| Residental Mortgage Revenue | | | | | | | | | |
| Bonds: | | | | | | | | | |
| 1983 Series A | 2015 | 10.872 | G.O | \$ | 1,631 \$ | 1,812 | | | |
| 1983 Series B | 2015 | 10.746 | G.O | | 1,651 | 1,833 | | | |
| 1984 Series B | 2016 | 11.257 | G.O | | 1,406 | 1,568 | | | |
| 1985 Series A | 2017 | 10.75 | G.O | | 1,338 | 1,486 | | | |
| 1987 Series B | 2014 | 8.13 | G.O | | 100,000 | 100,000 | | | |
| 1987 Series C | 2014 | 7.50 | G.O | | 100,000 | 100,000 | | | |
| 1987 Series D | 2017 | 8.65 | G.O | _ | 100,000 | 100,000 | | | |
| | | | | \$ | 306,026 \$ | 306,699 | | | |

The cumulative accretion in value from the date of issuance of the capital appreciation bonds included in the above amounts is summarized as follows:

| | Redemption | Original | _ | Accreted v | alue | Aggregate | | |
|---------------|-----------------|----------|------------|------------|----------|-----------|-------------|--|
| | basis and | | issue | | June 30 |) | value to be | |
| Series | period | | amount (1) | | 2004 | 2005 | redeemed | |
| 1983 Series A | Maturity 2/1/15 | \$ | 180 | \$ | 1,631 \$ | 1,812 \$ | 5,000 | |
| 1983 Series B | Maturity 2/1/15 | | 193 | | 1,651 | 1,833 | 5,000 | |
| 1984 Series B | Maturity 2/1/16 | | 166 | | 1,406 | 1,568 | 5,000 | |
| 1985 Series A | Maturity 2/1/17 | | 190 | | 1,338 | 1,486 | 5,000 | |

⁽¹⁾ Amounts reflect original issue amounts of capital bonds outstanding as of June 30, 2005.

A1-38 (Continued)

(A Component Unit of the State of Illinois)

Notes to Financial Statements

June 30, 2005

| | Maturity | Interest rate | | Amo June | |
|--|-----------|------------------|------------------|--------------|------------|
| | dates | range-% | Debt class | 2004 | 2005 |
| Hamasan Martaga | | | | | |
| Homeowner Mortgage | | | | | |
| Revenue Bonds: 1995 Series B | 2005 2026 | 5.40.6.60 | CIO (| \$ 3.200.000 | |
| | 2005-2026 | 5.40-6.63 | | | 1 710 000 |
| 1995 Series C | 2005-2008 | 5.05-5.35 | S.L.O. | 2,680,000 | 1,710,000 |
| 1995 Series D | 2005-2009 | 5.65-6.15 | S.L.O. | 3,950,000 | 2 007 000 |
| 1996 Series A | 2005-2009 | 5.25-5.65 | S.L.O. | 6,375,000 | 3,085,000 |
| 1996 Series C | 2020 | 5.63 | S.L.O. | 210,000 | |
| 1996 Series E | 2005-2010 | 5.15-5.65 | S.L.O. | 7,205,000 | 2,525,000 |
| 1996 Series F | 2005-2028 | 4.65-5.65 | S.L.O. | 15,235,000 | 13,605,000 |
| 1997 Series A | 2005-2009 | 5.10-5.50 | S.L.O. | 17,350,000 | 3,285,000 |
| 1997 Series B | 2005-2028 | 4.50-5.50 | S.L.O. | 14,135,000 | 12,150,000 |
| (remarketed 4/30/98) | | | | | |
| 1997 Series B | 2005-2028 | 4.50-5.40 | S.L.O. | 19,845,000 | 18,470,000 |
| (remarketed 6/29/98) | | | | | |
| 1997 Series C | 2005-2017 | 4.50-5.55 | S.L.O. | 14,665,000 | 11,030,000 |
| 1997 Series D | 2005-2028 | 4.65-5.65 | S.L.O. | 11,620,000 | 10,715,000 |
| 1997 Series D-3 | | | | | |
| (Taxable) | 2006-2028 | 6.60 | S.L.O. | 2,120,000 | 1,435,000 |
| 1998 Series A (Taxable) | 2005-2028 | 6.45-6.52 | S.L.O. | 4,240,000 | 3,985,000 |
| 1998 Series D | | | | | |
| (remarketed 10/7/98) | 2005-2029 | 4.20-5.20 | S.L.O. | 19,260,000 | 16,740,000 |
| 1998 Series D | | | | | |
| (remarketed 12/17/98) | 2005-2029 | 4.25-5.25 | S.L.O. | 11,070,000 | 9,340,000 |
| 1998 Series D | | | | | |
| (remarketed 4/29/99) | 2005-2020 | 4.25-5.20 | S.L.O. | 22,145,000 | 18,490,000 |
| 1998 Series E (Taxable) | 2005-2029 | 5.66-5.91 | S.L.O. | 9,180,000 | 7,800,000 |
| 1998 Series G | 2005-2029 | 4.25-5.25 | S.L.O. | 17,565,000 | 15,110,000 |
| 1999 Series A | 2005-2010 | 5.25-5.70 | S.L.O. | 6,510,000 | 3,000,000 |
| 1999 Series B | 2005-2021 | 5.25-5.80 | S.L.O. | 4,130,000 | 3,325,000 |
| 1999 Series D | 2005-2029 | 4.80-5.70 | S.L.O. | 23,195,000 | 20,480,000 |
| 1999 Series D-3 (Taxable) | 2005-2030 | 6.70 | S.L.O. | 3,260,000 | 1,750,000 |
| 1999 Series E | 2005-2010 | 5.30-5.60 | S.L.O. | 6,495,000 | 2,335,000 |
| 1999 Series F (Taxable) | 2005-2030 | 8.25 | S.L.O. | 10,455,000 | 2,555,000 |
| 1999 Series G | 2005-2031 | 5.05-5.65 | S.L.O. | 12,935,000 | 3,105,000 |
| 2000 Series B | 2005-2031 | 4.85-5.95 | S.L.O. | 11,690,000 | 7,180,000 |
| 2000 Series B 2000 Series C | 2005-2031 | 5.45-5.80 | S.L.O. S.L.O. | 3,180,000 | 7,180,000 |
| | 2005-2031 | 8.19 | S.L.O. S.L.O. | | 2 605 000 |
| 2000 Series C-4 (Taxable) 2000 Series D | | | | 3,910,000 | 2,605,000 |
| | 2005-2031 | 4.80-6.05 | S.L.O. | 33,365,000 | 15,215,000 |
| 2000 Series E | 2005-2031 | 4.76-5.95 | S.L.O. | 23,620,000 | 18,950,000 |
| 2001 Series A | 2005-2032 | 4.05-5.50 | S.L.O. | 32,825,000 | 30,510,000 |
| 2001 Series C | 2005-2032 | 3.80-5.55 | S.L.O. | 36,625,000 | 33,385,000 |
| 2001 Series D (Taxable) | 2005-2032 | Variable | S.L.O. | 7,090,000 | 5,445,000 |
| 2001 Series E | 2005-2033 | 3.80-5.60 | S.L.O. | 41,740,000 | 35,845,000 |
| 2001 Series F (Taxable) | 2005-2020 | Variable | S.L.O. | 10,000,000 | 10,000,000 |

A1-39 (Continued)

(A Component Unit of the State of Illinois)

Notes to Financial Statements

June 30, 2005

| | Maturity | Interest rate | | | | Amount June 30 | | |
|-------------------------------------|--------------|------------------|------------|------|-------------|-------------------|--|--|
| <u>-</u> | dates | range-% | Debt class | _ : | 2004 | 2005 | | |
| 2002 Series A | 2005-2033 | 3.55-5.63 | S.L.O. | \$ | 38,640,000 | 37,270,000 | | |
| 2002 Series B (Taxable) | 2005-2023 | Variable | S.L.O. | | 9,700,000 | 9,020,000 | | |
| 2002 Series C | 2005-2033 | 3.10-5.40 | S.L.O. | | 47,365,000 | 44,885,000 | | |
| 2003 Series B | 2005-2034 | 1.50-5.15 | S.L.O. | | 49,975,000 | 48,575,000 | | |
| 2004 Series A | 2005-2034 | 1.15-5.50 | S.L.O. | | 50,000,000 | 49,405,000 | | |
| 2004 Serie: C | 2005-2034 | 2.15-5.35 | S.L.O. | | _ | 79,415,000 | | |
| 2004 Series D | 2036 | 1.68 | S.L.O. | | _ | 43,405,000 | | |
| 2005 Series A | 2006-2035 | 2.25-5.00 | S.L.O. | | _ | 75,000,000 | | |
| 2005 Series B | 2017 | 2.30-2.79 | S.L.O. | | _ | 39,805,000 | | |
| 2005 Series C | 2006-2035 | 2.88-5.25 | S.L.O. | _ | | 98,760,000 | | |
| | | | | \$ | 195,680,000 | 868,145,000 | | |
| Plus unamortized premium thereor | 1 | | | _ | 353,728 | 1,728,780 | | |
| | | | | \$ _ | 196,033,728 | 869,873,780 | | |
| Homeowner Mortgage Revenue Note: | | | | | | | | |
| 2004 Series B | 2006 | 0.99-1.04 | S.L.O. | \$_ | 91,290,000 | | | |
| | | | | | | | | |
| | | | | \$ | 760,351,026 | 868,451,699 | | |
| Plus unamortized premium thereon | | | | _ | 353,728 | 1,728,780_ | | |
| Total Single Family | Program Fund | | | \$ | 760,704,754 | 870,180,479 | | |

A1-40 (Continued)

(A Component Unit of the State of Illinois)

Notes to Financial Statements
June 30, 2005

The following summarizes the debt activity for the Authority's proprietary funds for fiscal year 2005:

| | | | | | | Amount Due |
|---------------------------------|------|------------------|----------------|------------------|------------------|-----------------|
| | | June 30, 2004 | Additions | Deductions | June 30, 2005 | Within One Year |
| Multi-Family Housing Bond | \$ | 179,876,949 \$ | 365 \$ | (33,782,314) \$ | 146,095,000 \$ | 5,170,000 |
| Discount on Multi-Family | | | | | | |
| Housing Bonds | | (15,456,670) | _ | 283,626 | (15,173,044) | _ |
| Multi-Family Program Bonds | | 221,945,000 | | (106,485,000) | 115,460,000 | 3,780,000 |
| Housing Bond | | 164,525,000 | 36,900,000 | (5,345,000) | 196,080,000 | 5,150,000 |
| Housing Finance Bond | | 14,620,000 | _ | (220,000) | 14,400,000 | 230,000 |
| Multi-Family Variable | | | | | | |
| Rate Demand Bond | | 8,135,000 | _ | (80,000) | 8,055,000 | _ |
| Multi-Family Housing | | | | | | |
| Revenue Bond | | 55,755,000 | _ | (800,000) | 54,955,000 | 900,000 |
| Multifamily Housing Revenue | | | | | | |
| Bond (Marywood) | | 15,865,000 | _ | _ | 15,865,000 | 95,000 |
| Multifamily Bond (Turnberry II) | | 5,320,000 | _ | _ | 5,320,000 | 45,000 |
| Affordable Housing Program | | | | | | |
| Trust Fund Bond | | 78,460,000 | 79,860,000 | (76,555,000) | 81,765,000 | 2,250,000 |
| Total Mortgage | | | | | | |
| Loan Program | | | | | | |
| Fund | | 729,045,279 | 116,760,365 | (222,983,688) | 622,821,956 | 17,620,000 |
| Residential Mortgage | | | | | | |
| Revenue Bond | | 306,026 | 673 | _ | 306,699 | _ |
| Homeowner Mortgage | | 200,020 | 0,2 | | 200,055 | |
| Revenue Bond | | 668,755,000 | 336,970,000 | (137,580,000) | 868,145,000 | 136,475,000 |
| Premium on Homeowner Mortgage | | ,, | ,-,-, | (,,) | , | ,, |
| Revenue Bonds | | 353,728 | 1,463,372 | (88,320) | 1,728,780 | _ |
| Homeowner Mortgage | | , | ,,. | (,, | ,, | |
| Revenue Note | | 91,290,000 | | (91,290,000) | | |
| Total Single Family | | | | | | |
| Program Fund | | 760,704,754 | 338,434,045 | (228,958,320) | 870,180,479 | 136,475,000 |
| m . 1 p | • | | | | | |
| Total Proprietary | Ф | 1 400 750 022 # | 455 104 410 0 | (451.042.000) # | 1 402 002 425 @ | 154.005.000 |
| Funds | \$: | 1,489,750,033 \$ | 455,194,410 \$ | (451,942,008) \$ | 1,493,002,435 \$ | 154,095,000 |

Other Financings

From time to time the Authority has issued special limited obligations with a claim for repayment solely from payments received with respect to the mortgage loans. The bonds are not general obligations of the Authority, and they are not a debt of the State of Illinois; neither is liable to pay interest and principal on the bonds. Accordingly, the bonds are not included in the Authority's financial statements. The bonds do, however, apply toward the Authority's authorized debt limitation.

A1-41 (Continued)

(A Component Unit of the State of Illinois)

Notes to Financial Statements
June 30, 2005

As of June 30, 2005, there were thirty-one series of such bonds or notes outstanding, with an aggregate principal amount payable of \$293,518,900.

Assets Restricted for Capital and Debt Service Reserves

Pursuant to the Act and various resolutions of the Authority, certain assets (principally investments) are maintained in capital and debt service reserve funds and may be used only for the payment of principal and interest on certain bonds. The reserve funds must be maintained at an amount at least equal to the following:

| Bonds | Requirement |
|---|---|
| Multi-Family Housing Bonds | 7.5% to 13.45%, as defined for each series, of the principal amounts of bonds outstanding provided that the debt service reserve funds for the 1978 Series B Bonds (none of which are outstanding) and subsequent series of bonds cannot be less than a specified percentage (100% except for the 1979 Series B Bonds, for which the percentage is 120%) of the maximum annual debt service on such bonds for the current or any succeeding year until July 1 of the year preceding the final maturity of the bonds of such series. |
| Multi-Family Program Bonds Affordable Housing Program Trust Fund Bonds | Maximum amounts of principal, sinking fund installments and interest due in the then current or any future bond year for all bonds then outstanding. |
| Multi-Family Variable Rate Demand Bonds Multi-Family Housing Revenue Bonds | Three months of adjusted debt service requirements. |
| Housing Bonds | The amount established by each supplemental indenture, currently six months of maximum principal and interest payments. |
| Housing Finance Bonds | 50% of the maximum annual principal and interest. |
| Multifamily Housing Revenue Bonds (Marywood) | Six months of maximum annual interest. |
| Homeowner Mortgage Revenue Bonds Residential Mortgage Revenue Bonds | The sum of all amounts established by each series resolution, but such amount cannot be less than 2% for the Homeowner Mortgage Revenue Bonds, and 4% for the Residential Mortgage Revenue Bonds, of the sum of (i) the outstanding principal balance of related mortgage loans and (ii) the amount on deposit to the credit of series program accounts of the program fund. |

A1-42 (Continued)

(A Component Unit of the State of Illinois)

Notes to Financial Statements
June 30, 2005

The amounts of such reserves, for measurement purposes against the various bond resolution reserve requirements, are valued at book value or par, or, if purchased at less than par, at their cost to the Authority. At June 30, 2005, these amounts, which were not less than the amounts required, are as follows:

| \$ | 29,920,434 |
|----|------------|
| | 14,633,712 |
| | 8,560,501 |
| | 519,000 |
| | 359,511 |
| | 808,623 |
| | 405,549 |
| _ | 25,808,815 |
| \$ | 81,016,145 |
| | |

In addition to the above, the debt service reserve requirement of the Affordable Housing Program Trust Fund Bonds \$7,231,723 at June 30, 2005, is satisfied through the Authority's holding of a surety bond.

Debt service on the Multifamily Bonds, Series 2003 (Turnberry Village II Apartments) is supported by the Authority's issuance of a participation certificate. The full and complete payment of all scheduled payments of principal and interest due under the participation certificate are unconditionally and irrevocably guaranteed pursuant to a surety bond.

A1-43 (Continued)

(A Component Unit of the State of Illinois)

Notes to Financial Statements
June 30, 2005

Other Maturity Information

Bonds maturing on or after the following dates are redeemable at the option of the Authority at prescribed redemption prices greater than 100%, decreasing periodically, expressed as a percentage of the principal amount, as follows:

| Issue | Maturity on or after | Redemption price | | | | |
|--|----------------------|------------------|----|-------|--|--|
| Multi-Family Housing Bonds: | | 40-04 | | 1000/ | | |
| 1994 Series B and 1995 Series A | July 1, 2005 | 102% | to | 100% | | |
| Multi-Family Program Bonds: | | | | | | |
| Series 3 | July 1, 2005 | 101 | to | 100 | | |
| Series 5 | July 1, 2005 | 102 | to | 100 | | |
| Housing Bonds, 1999 A | Mar. 1, 2009 | 101 | to | 100 | | |
| Homeowner Mortgage Revenue Bonds: | | | | | | |
| 1995 Series C | Oct. 1, 2006 | 102 | to | 100 | | |
| 1996 Series A | Feb. 1, 2006 | 102 | to | 100 | | |
| 1996 Series E | Aug. 1, 2006 | 102 | to | 100 | | |
| 1997 Series A | Feb. 1, 2007 | 102 | to | 100 | | |
| 1997 Series B remarketed April 30, 1998 | May 1, 2008 | 102 | to | 100 | | |
| 1997 Series B remarketed June 29, 1998 | July 1, 2008 | 102 | to | 100 | | |
| 1997 Series C | Aug. 1, 2007 | 102 | to | 100 | | |
| 1997 Series D and 1996 Series F | Jan. 1, 2008 | 102 | to | 100 | | |
| 1998 Series A | April 1, 2008 | 101 | to | 100 | | |
| 1998 Series D remarketed | | | | | | |
| October 7, 1998 and 1998 Series E | Oct. 1, 2008 | 101 | to | 100 | | |
| 1998 Series D remarketed | | | | | | |
| December 17, 1998 | Dec. 1, 2008 | 101 | to | 100 | | |
| 1998 Series D remarketed April 29, 1999 | April 1, 2009 | 101 | to | 100 | | |
| 1998 Series G | Aug. 1, 2005 | 101 | to | 100 | | |
| 1999 Series A and B | Jan. 1, 2010 | 101 | to | 100 | | |
| Affordable Housing Program Trust Fund Bonds: | | | | | | |
| Series 1995 A | July 1, 2005 | 102 | to | 100 | | |

A1-44 (Continued)

(A Component Unit of the State of Illinois)

Notes to Financial Statements
June 30, 2005

Debt service requirements (in \$ millions) through 2010 and in five-year increments thereafter to maturity for the Authority's proprietary funds are as follows:

| | | Mortgage Loan Pr | Single Family Program Fund | | | | Total | | | |
|----------------------------|-----|------------------|----------------------------|------------|-----|----------|-------|------------|----------|--|
| | | Principal | Interest | Principal* | | Interest | _ | Principal* | Interest | |
| Year ending June 30: | e. | 17.6 | 25.7 0 | 70.1 | ¢. | 40.2 | Ф | 05.7 | 76.0 | |
| 2006 | \$ | 17.6 \$ | 35.7 \$ | | Þ | 40.3 | Э | 95.7 \$ | 76.0 | |
| 2007 | | 18.7 | 34.7 | 47.3 | | 38.6 | | 66.0 | 73.3 | |
| 2008 | | 19.7 | 33.6 | 22.9 | | 37.3 | | 42.6 | 70.9 | |
| 2009 | | 22.5 | 32.5 | 23.0 | | 36.3 | | 45.5 | 68.8 | |
| 2010 | | 26.6 | 31.2 | 21.1 | | 35.2 | | 47.7 | 66.4 | |
| Five years ending June 30: | | | | | | | | | | |
| 2011-2015 | | 158.5 | 130.3 | 115.9 | | 161.2 | | 274.4 | 291.5 | |
| 2016-2020 | | 140.0 | 84.5 | 122.6 | | 130.4 | | 262.6 | 214.9 | |
| 2021-2025 | | 103.2 | 50.2 | 130.1 | | 100.3 | | 233.3 | 150.5 | |
| 2026-2030 | | 72.5 | 22.7 | 177.5 | | 59.3 | | 250.0 | 82.0 | |
| 2031-2035 | | 23.1 | 12.1 | 124.8 | | 16.2 | | 147.9 | 28.3 | |
| 2036-2040 | | 20.3 | 6.8 | 5.2 | | 0.1 | | 25.5 | 6.9 | |
| 2041-2045 | | 13.6 | 2.3 | _ | | _ | | 13.6 | 2.3 | |
| 2046-2050 | | 1.7 | 0.1 | | _ | | _ | 1.7 | 0.1 | |
| | \$_ | 638.0 \$ | 476.7 \$ | 868.5 | \$_ | 655.2 | \$_ | 1,506.5 \$ | 1,131.9 | |

Derivatives

The incurring of obligations by the Authority involves a variety of interest rate payments and other risks, for which a variety of financial instruments are available to offset, hedge, or reduce these payments and risks. It is the policy of the Authority to utilize Risk Management Agreements to better manage its assets and liabilities. The Authority may execute Risk Management Agreements if the transaction can be expected to result in at least one of, but not limited to the following:

- a) The reduction of exposure to changes in interest rates on a particular financial transaction;
- b) A lower net cost of borrowing with respect the Authority's debt;
- c) The management of variable interest rate exposure consistent with prudent debt practices;
- d) The achievement of more flexibility meeting overall financial and programmatic objectives that cannot be achieved in conventional markets.

A1-45 (Continued)

^{*} Includes capital appreciation bonds at their final redemption values.

(A Component Unit of the State of Illinois)

Notes to Financial Statements June 30, 2005

The Authority, as of June 30, 2005 has six active swap contracts and two interest rate caps. Details are shown in the following table.

| Associated | Notional | Effective | Fixed rate | Variable | Fair | Termi- nation | Counter- party |
|--|--------------|-----------|------------|---------------------------|-------------|------------------|-------------------|
| bond issue | amounts | date | paid | rate received | values(2) | date | credit rating |
| Swap contracts: MVRDB*: | | | | | | | |
| Series 1996A | \$ 5,135,000 | 12/98 | 6.41% | 30 day nonfinancial CP \$ | (419,158) | 12/2008 | A+Aa3 |
| Series 1996A | 2,915,428 | 12/03 | 5.467 | 1 mo LIBOR \$ | (284,206) | 08/2026 | AAA/Aa2 |
| MHRB**: | | | | | | | |
| Series 2000A | 40,785,000 | 06/00 | 5.51 | Actual bond rate \$ | (335,106) | 07/2027 | AAA/Aaa |
| (Lakeshore Plaza) | (1) | | | | | | |
| HMRB***: | | | | | | | |
| Series 2001 D | 5,735,000 | 07/01 | 6.13 | 1 mo LIBOR +30bp \$ | (322,364) | 02/2010 | AAA/Aaa |
| Series 2001 F | 10,000,000 | 01/02 | 6.615 | 1 mo LIBOR +40bp \$ | (1,972,263) | 08/2020 | A+/Aa3 |
| Series 2002 B | 9,020,000 | 05/02 | 6.145 | 1 mo LIBOR +41.5bp \$ | (655,167) | 02/2023 | AAA/Aaa |
| Interest Rate Cap: MHRB**: Series 1997 | | | | | | | |
| (Camelot | | | | | | | |
| Development) HB****: | 14,170,000 | 11/97 | 5.75 | N/A \$ | (94,300) | 12/2007 | AA-/Aa3 |
| Series 2004 B | 9,595,000 | 03/04 | 5.00 | N/A \$ | 43,885 | 04/2012 | AAA/A aa |

^{*}Multi-Family Variable Rate Demand Bonds

To protect against the potential of rising interest rates, the Authority has entered into six pay-fixed, receive variable interest rate swap agreements, the objective of which is to achieve a synthetic fixed interest rate on the underlying bonds at a cost anticipated to be less than the amounts paid had the Authority issued fixed-rate debt. In addition, the Authority has entered into interest rate cap agreements, the objective of which are to establish a maximum debt service which may be paid over the life of the underlying bonds.

The terms, fair values, and credit ratings of the outstanding agreements as of June 30, 2005 are shown in the above table. The notional amounts of the swaps match the principal amounts of the associated debt. The Authority's swap agreements contain scheduled reductions to outstanding notional amounts that are expected to approximately follow scheduled or anticipated reductions in the associated bonds payable category.

Because interest rates have declined since the implementation of the swap and cap agreements, all currently active swaps and cap agreements, except for Housing Bonds Series 2004B, had a negative fair value as of June 30, 2005. The negative fair values may be countered by reductions in total

A1-46 (Continued)

^{**}Multi-Family Housing Revenue Bonds

^{***}Homeowner Mortgage Revenue Bonds

^{****}Housing Bonds

^{(1) \$550,000} premium received September 17, 1998. Par termination rights at Authority's option beginning July 1, 2005.

⁽²⁾ includes accrued interest.

(A Component Unit of the State of Illinois)

Notes to Financial Statements
June 30, 2005

interest payments required under the variable-rate bonds, creating lower synthetic interest rates. Because the coupons on the Authority's variable rate bonds adjust to changing interest rates, the bonds do not have corresponding fair value changes.

As of June 30, 2005, the Authority was not exposed to credit risk because of the negative fair values of the swaps. Should interest rates change and the fair values become positive, the Authority would be exposed to credit risk in the amount of the swaps fair value. Fair value is a factor only upon termination.

Basis risk on swaps occurs when the variable payment received is based on an index other than the index on the underlying bonds. The Authority believes its swap agreements have been structured to minimize or eliminate this risk.

The Authority or the counter-party may terminate any of the swap agreements if the other party fails to perform under the terms of the agreements. If a swap is insured, a termination event occurs if the insurer fails to meet its obligations under the agreement.

The Authority is not exposed to rollover risk on its swap agreements.

As of June 30, 2005, debt service requirements of the Authority's outstanding variable-rate debt and net swap payments, assuming current interest rates remain the same, for their term are as follows:

Illinois Housing Development Authority Swap Payments and Associated Debt

| | Variable | ate bonds | | Interest Rate | | |
|----------------------------|------------------|-----------|------------|---------------|------------|-------------------|
| | Principal | | Interest | | Swaps, Net | Total |
| Year ending June 30: | | | | | | |
| 2006 | \$ 2,230,000 | \$ | 3,373,725 | \$ | 1,584,316 | \$ 7,188,041 |
| 2007 | 2,360,000 | | 3,293,925 | | 1,548,309 | 7,202,234 |
| 2008 | 2,395,000 | | 3,212,175 | | 1,511,294 | 7,118,469 |
| 2009 | 7,590,000 | | 3,013,350 | | 1,433,895 | 12,037,245 |
| 2010 | 2,610,000 | | 2,810,963 | | 1,354,952 | 6,775,915 |
| Five years ending June 30: | | | | | | |
| 2015 | 11,920,000 | | 12,705,338 | | 6,118,625 | 30,743,963 |
| 2020 | 21,085,000 | | 9,983,738 | | 4,550,865 | 35,619,603 |
| 2025 | 15,725,000 | | 6,315,113 | | 2,390,017 | 24,430,130 |
| 2030 | 28,675,000 | | 2,207,888 | | 561,403 | 31,444,291 |
| 2035 | 2,480,000 | | 184,163 | | 24,735 | 2,688,898 |
| Total | \$ 79,885,000 | \$ | 31,396,240 | \$ | 13,645,645 | \$ 124,926,885 |

As rates vary, variable-rate bond interest payments and net swap payments will vary.

A1-47 (Continued)

(A Component Unit of the State of Illinois)

Notes to Financial Statements
June 30, 2005

Note G—Deposits Held in Escrow

Deposits from developers, which are held in escrow in the Administrative Fund may be used when necessary to pay principal and interest payments and fund construction cost overruns, change orders, tax and insurance payments and capital improvements (see note E). In addition, on certain developments, letters of credit and assignments of syndication proceeds are held by the Authority for similar purposes and to fund potential operating deficits of the related developments. Investment income earned on deposited funds is credited to the respective developer's escrow accounts.

Note H—Leases

The Authority leases office facilities under a lease which extends through July 31, 2006, and which provides the Authority an option to extend the lease five years beyond that date and, during certain time periods, to lease additional office facilities.

The office lease provides for annual base rent of approximately \$921,000 for the fiscal year 2005 and escalates by approximately \$29,000 annually throughout the lease period, plus payments totaling approximately \$1,001,000 in fiscal year 2005 for the Authority's 8.04% share of ownership taxes and operating expenses, which also are subject to adjustment, based on the actual costs incurred by the lessor.

For fiscal year 2005, total rent expense of the Authority was \$1,909,770.

Note I—Other Liabilities

Included in Other Liabilities at June 30, 2005 is \$13,229,494 in undisbursed Ambac Loan proceeds.

The bonds issued by the Authority after 1980 are subject to a variety of Internal Revenue Service (IRS) regulations which limit the amount of income which may be earned with nonmortgage investments to an amount not greater than the amount which would have been earned had the funds been invested at the yield on the bonds as defined by the IRS.

Excess earnings must be rebated annually, or every five years, depending on the date and type of bond issue. Included in Other Liabilities at June 30, 2005, is an estimated rebate liability of \$4,298,310.

The Authority is a defendant in various legal actions arising from normal business activities. Management believes, after consultation with legal counsel, that the ultimate liability, if any, resulting from these legal actions will not materially affect the Authority's financial position or results of operations.

The Authority carries commercial insurance for directors' and officers' liability, general liability, workers' compensation, and automobile ownership and usage. Settled claims resulting from these risks have not exceeded commercial insurance coverage in any of the past three fiscal years.

Note J—Retirement Plan

The Authority provides a defined contribution retirement plan for the benefit of its employees. In a defined contribution plan, benefits depend solely on amounts contributed to the plan plus investment earnings. Full time employees are eligible to participate in and are fully vested in the plan from the date of employment. All plan assets and investments are administered by a trustee, which maintains an individual account for

A1-48 (Continued)

(A Component Unit of the State of Illinois)

Notes to Financial Statements
June 30, 2005

each participant. The Authority contributes 6% of its employees' salaries and employees, at their option, may contribute up to 19% (within a maximum dollar limit) of their salaries to the plan. In addition, the Authority, under the provisions of the Economic Growth and Tax Relief Act of 2001, permits additional contributions each calendar year for those employees who attain age 50 (or higher) during the calendar year. The plan may be amended or terminated by the Authority at any time and for any reason in the future, but no such action can deprive employees of their vested interests.

The Authority's total payroll in fiscal year 2005 was \$10,690,751. The Authority's contributions were calculated using the base salary amount of \$10,643,550. The Authority contributed \$638,613 or 6% of the base salary amount, in fiscal year 2005. Employee contributions amounted to \$778,407 in fiscal year 2005, or 7.3% of the base salary amount.

Note K—Commitments

At June 30, 2005 unexpended bond proceeds held by the Authority in the form of cash and investments amounting to \$125,635,048 in the Homeowner Mortgage Revenue Bond accounts were identified for the purpose of purchasing various mortgage loans.

At June 30, 2005, the Authority had authorized commitments for loans and grants totaling \$64,488,926 and \$8,621,497, respectively, of the Illinois Affordable Housing Trust Fund.

Under the HOME Program, \$279.2 million and \$24.1 million for federal fiscal years 1992 through 2004 and 2005, respectively, have been allocated to the State, to be administered by the Authority, under the HOME Program provisions of the 1990 National Affordable Housing Act. In fiscal year 1994, the Authority was allocated \$10.2 million of additional HOME funds to be used for flood disaster relief. At June 30, 2005, the Authority had authorized commitments for loans and grants of \$16,194,919 and \$12,413,517, respectively, for the HOME Program.

In accordance with an agreement entered into by the Authority and HUD at the time of delivery of the Authority's Multi-Family Housing Bonds, 1982 Series A, 1982 Series B and 1983 Series A, annual Section 8 contributions payable to HUD with respect to the developments financed by these bonds would be reduced to the extent of the debt service savings resulting from the early redemptions of these Bonds.

These redemptions were accomplished through the issuance of the Authority's Multi-Family Housing Bonds, 1991 Series A and B, 1992 Series A and B and 1993 Series A and B. Pursuant to federal legislation and a written agreement with the Authority, HUD has agreed to share a portion of such savings (the FAF Savings Program) with the Authority in order to create and maintain affordable housing opportunities for individuals of "very low income" (as such term is defined in the 1937 Housing Act) in the State. These savings, which are to be used solely for the purpose stated above, became available beginning in fiscal year 1992 for the 1991 Series A and B Bonds and in fiscal year 1994 for the 1993 Series A and B Bonds, and are recorded as other income of the Administrative Fund. At June 30, 2005, loans receivable under this program were approximately \$18.1 million.

Note L—Contingencies

HUD's Office of General Counsel (OGC) has expressed the opinion that certain language used in the form of Housing Assistance Payments (HAP) Contracts in use prior to February 1980 for State Agency projects

A1-49 (Continued)

(A Component Unit of the State of Illinois)

Notes to Financial Statements
June 30, 2005


with mortgages that were not insured by FHA, has the effect of terminating those HAP Contracts upon refinancing of the related project mortgages. While only expressed in the form of an internal memorandum, this opinion has been communicated by HUD to the public. The position expressed in the opinion has not been promulgated in any official form, nor has HUD taken any action to impose consequences that might arise from the opinion on projects that were previously refinanced. The Authority has determined that 60 of the Section 8 projects that it has financed have been refinanced in a fashion that might cause a termination of the related HAP Contracts under such OGC opinion.

Were HUD to stop HAP payments to affected projects and/or attempt to recover previously made payments, such action could adversely affect project income, the Authority's revenues from those projects and, as a consequence thereof, the Authority's financial position. However, in Congressional testimony and in public discussions with industry participants, HUD officials have expressed the desire to prevent its position regarding the pre-1980 HAP form contract language from having an adverse impact upon the affected projects and State Agencies. In addition, HUD has offered to approve an amendment to the affected HAP contracts that would amend the language at issue to clarify that the term of the form HAP contract extends to the originally scheduled maturity date of the original HFA financing. Of the 60 Authority-financed projects that have refinanced, 52 of these projects have executed such amendments, and these amendments have been approved by HUD. One other project has entered into a long-term renewal HAP contract. Further, while it is not possible to predict with certainty the outcome of any litigation, the Authority has been advised by counsel that if HUD were to attempt to recover previously made payments under the HAP contracts related to these projects, HUD would be unlikely to prevail.

Note M—Subsequent Events

On August 18, 2005, the Authority issued its Housing Bonds, 2005 Series C (Victory Centre of Bartlett SLF), in the aggregate principal amount of \$10,665,000, maturing in 2007 through 2042, at initial interest rates of 4.375% to 5.000%. These bonds are special limited obligations of the Authority.

On October 12, 2005, the Authority issued its Housing Bonds, 2005 Series D (Liberty Arms Senior Apartments), in the aggregate principal amount of \$6,550,000, maturing in 2008 through 2047, at an initial interest rate of 4.875%. These bonds are special limited obligations of the Authority.



ILLINOIS HOUSING DEVELOPMENT AUTHORITY (A Component Unit of the State of Illinois)

Mortgage Loan Program Fund Combining Schedule of Net Assets June 30, 2005

Multifamily

Affordable

| Sample Current sests: | | Multi-Family Housing Bonds | Multi-Family Program Bonds | Housing Bonds | Housing Finance Bonds | Multi-Family Variable Rate Demand Bonds | Multi-Family Housing Revenue Bonds | Housing Revenue Bonds (Marywood) | Multifamily Bonds (Turnberry) | Housing Program Trust Fund Bonds | Total | |
|--|---|----------------------------------|----------------------------------|-----------------------------------|-----------------------------|--|---|---|-------------------------------------|----------------------------------|--------------------------------------|-------------|
| Cash and eash equivalents | | | | | | | | | | | | |
| Noncurrent assets: | Cash and cash equivalents Investment income receivable - restricted Program loans receivable Interest receivable on program loans | 714,037 4,986,000 | 471,106 4,397,000 2,896 | 111,414 5,975,000 1,265,269 | 225,000 | 8,936 65,000 | 2,599 28,709 | 7,858 88,000 | 43,000 25,834 | 23,589 3,508,000 | 1,358,168 19,287,000 2,227,667 | |
| Investments - restricted 77,252,834 29,510,768 53,859,033 1,126,254 2,614,485 37,580,451 1,456,705 162,143 19,710,774 223,273,447 Program loans receivable 121,404,593 97,155,675 188,956,970 13,633,413 7,953,673 9,796,400 14,753,084 5,256,405 76,619,855 535,550,069 Less allowance for estimated losses 119,504,593 97,155,675 186,306,970 13,633,413 7,853,673 9,796,400 13,253,084 5,256,405 68,619,856 521,380,069 Unamortized bond-issuance costs 2,912,562 2,088,058 111,185 977,593 97,9640 13,253,084 5,256,405 68,619,856 521,380,069 Unamortized bond-issuance costs 2,912,562 2,088,058 111,185 977,593 97,9640 13,253,084 5,256,405 68,619,856 521,380,069 Unamortized bond-issuance costs 199,669,899 126,666,443 242,254,061 14,759,667 10,579,343 48,354,444 14,709,789 5,418,548 93,463,050 755,875,334 Total assets 199,669,899 126,666,443 242,254,061 14,759,667 10,579,343 48,354,444 14,709,789 5,418,548 93,463,050 755,875,334 Total assets 205,657,764 133,965,974 254,756,525 15,079,003 11,043,524 61,852,722 14,846,429 5,509,333 98,211,956 800,922,780 Liabilities | Total current assets | 5,987,775 | 7,299,531 | 12,502,464 | 319,336 | 464,181 | 13,497,828 | 136,640 | 90,785 | 4,748,906 | 45,047,446 | |
| Unamortized bond-issuance costs Other 2,912,562 Other 2,088,058 Other 111,185 Other 977,593 Other 5,112,982 Other 11,202,380 Other Total noncurrent assets 199,669,989 Other 126,666,443 Other 242,254,061 Other 14,759,667 Other 10,579,343 Other 48,354,444 Other 14,709,789 Other 5,418,548 Other 93,463,050 Other 755,875,334 Other Total assets 205,657,64 Other 133,965,974 Other 254,756,525 Other 15,079,003 Other 11,043,524 Other 14,846,429 Other 5,509,333 Other 98,211,956 Other 800,922,780 Other Current liabilities Current liabilities Bonds and notes payable Accrued interest payable Accrued i | Investments – restricted Program loans receivable, net of current portion | 121,404,593 | | 188,956,970 | | 7,953,673 | | 14,753,084 | | 76,619,856 | 535,530,069 | |
| Other 19,669,889 126,666,443 242,254,061 14,759,667 10,579,343 48,354,444 14,709,789 5,418,548 93,463,050 755,875,334 Total assets 205,657,64 133,965,974 254,756,525 15,079,003 11,043,524 61,852,272 14,846,429 5,509,333 98,211,956 800,922,780 Liabilities: Current liabilities Bonds and notes payable 5,170,000 3,780,000 5,150,000 230,000 990,000 95,000 45,000 2,250,000 17,620,000 Accrued interest payable 4,796,690 2,492,334 3,796,863 298,203 20,851 110,536 268,611 82,413 436,814 12,033,315 Accrued liabilities and other 6,885,479 1,539,438 1,691,845 20,000 974,449 6,518 12,674 111,844 3,146,930 Total current liabilities 17,314,372 8,219,376 10,877,277 553,646 926,477 1,984,985 370,129 166,093 3,606,673 44,019,028 <td colsp<="" td=""><td>Net program loans receivable</td><td>119,504,593</td><td>97,155,675</td><td>186,306,970</td><td>13,633,413</td><td>7,853,673</td><td>9,796,400</td><td>13,253,084</td><td>5,256,405</td><td>68,619,856</td><td>521,380,069</td></td> | <td>Net program loans receivable</td> <td>119,504,593</td> <td>97,155,675</td> <td>186,306,970</td> <td>13,633,413</td> <td>7,853,673</td> <td>9,796,400</td> <td>13,253,084</td> <td>5,256,405</td> <td>68,619,856</td> <td>521,380,069</td> | Net program loans receivable | 119,504,593 | 97,155,675 | 186,306,970 | 13,633,413 | 7,853,673 | 9,796,400 | 13,253,084 | 5,256,405 | 68,619,856 | 521,380,069 |
| Total assets 205,657,764 133,965,974 254,756,525 15,079,003 11,043,524 61,852,722 14,846,429 5,509,333 98,211,956 800,922,780 Liabilities: Current liabilities Bonds and notes payable 5,170,000 3,780,000 5,150,000 230,000 95,000 45,000 2,250,000 17,620,000 Accrued interest payable 4,796,690 2,492,334 3,796,863 298,203 20,851 110,536 268,611 82,413 436,814 12,303,315 Accrued liabilities and other 6,885,479 1,539,438 1,691,845 26,006 806,015 10,948,783 Due to other funds 462,203 407,604 238,569 25,443 905,626 974,449 6,518 12,674 113,844 3,146,930 Total current liabilities Total current liabilities: Bonds and notes payable, net of current portion 125,751,956 111,680,000 190,930,000 14,170,000 8,055,000 54,055,000 15,770,000 5,275,000 79,515,000 605,201,956 | | 2,912,562 | | 2,088,058 | | 111,185 | 977,593 | | | | | |
| Liabilities: Current liabilities Bonds and notes payable 5,170,000 3,780,000 5,150,000 230,000 900,000 95,000 45,000 2,250,000 17,620,000 Accrued interest payable 4,796,690 2,492,334 3,796,863 298,203 20,851 110,536 268,611 82,413 436,814 12,303,315 Accrued liabilities and other 6,885,479 1,539,438 1,691,845 26,006 806,015 10,948,783 Due to other funds 462,203 407,604 238,569 25,443 905,626 974,449 6,518 12,674 113,844 3,146,930 Noncurrent liabilities: 17,314,372 8,219,376 10,877,277 553,646 926,477 1,984,985 370,129 166,093 3,606,673 44,019,028 Noncurrent liabilities: Bonds and notes payable, net of current portion 125,751,956 111,680,000 190,930,000 14,170,000 8,055,000 54,055,000 15,770,000 5,275,000 79,515,000 605,201,956 | Total noncurrent assets | 199,669,989 | 126,666,443 | 242,254,061 | 14,759,667 | 10,579,343 | 48,354,444 | 14,709,789 | 5,418,548 | 93,463,050 | 755,875,334 | |
| Current liabilities Current liabilities S,170,000 3,780,000 5,150,000 230,000 290,000 95,000 45,000 2,250,000 17,620,000 Accrued interest payable 4,796,690 2,492,334 3,796,863 298,203 20,851 110,536 268,611 82,413 436,814 12,303,315 Accrued liabilities and other 6,885,479 1,539,438 1,691,845 26,006 806,015 10,948,783 Due to other funds 462,203 407,604 238,569 25,443 905,626 974,449 6,518 12,674 113,844 3,146,930 Noncurrent liabilities 17,314,372 8,219,376 10,877,277 553,646 926,477 1,984,985 370,129 166,093 3,606,673 44,019,028 Noncurrent liabilities: Bonds and notes payable, net of current portion 125,751,956 111,680,000 190,930,000 14,170,000 8,055,000 54,055,000 15,770,000 5,275,000 79,515,000 605,201,956 | Total assets | 205,657,764 | 133,965,974 | 254,756,525 | 15,079,003 | 11,043,524 | 61,852,272 | 14,846,429 | 5,509,333 | 98,211,956 | 800,922,780 | |
| Accrued interest payable 4,796,690 2,492,334 3,796,863 298,203 20,851 110,536 268,611 82,413 436,814 12,303,315 Accrued liabilities and other 6,885,479 1,539,438 1,691,845 20,400 407,604 238,569 25,443 905,626 974,449 6,518 12,674 113,844 3,146,930 Total current liabilities 17,314,372 8,219,376 10,877,277 553,646 926,477 1,984,985 370,129 166,093 3,606,673 44,019,028 Noncurrent liabilities: Bonds and notes payable, net of current portion 125,751,956 111,680,000 190,930,000 14,170,000 8,055,000 54,055,000 15,770,000 5,275,000 79,515,000 605,201,956 | Current liabilities | 5,170,000 | 3,780,000 | 5,150,000 | 230,000 | | 900,000 | 95,000 | 45,000 | 2,250,000 | 17,620,000 | |
| Total current liabilities 17,314,372 8,219,376 10,877,277 553,646 926,477 1,984,985 370,129 166,093 3,606,673 44,019,028 Noncurrent liabilities: Bonds and notes payable, net of current portion 125,751,956 111,680,000 190,930,000 14,170,000 8,055,000 54,055,000 15,770,000 5,275,000 79,515,000 605,201,956 | Accrued interest payable Accrued liabilities and other | 6,885,479 | 1,539,438 | 1,691,845 | | , , , , , , , , , , , , , , , , , , , | | * | 26,006 | 806,015 | 10,948,783 | |
| Bonds and notes payable, net of current portion 125,751,956 111,680,000 190,930,000 14,170,000 8,055,000 54,055,000 15,770,000 5,275,000 79,515,000 605,201,956 | | | | | | | | | | | | |
| Total liabilities 143 066 328 119 899 376 201 807 277 14 723 646 8 981 477 56 039 985 16 140 129 5 441 093 83 121 673 649 220 984 | | | | | 14,170,000 | ŕ | 54,055,000 | , | , | 79,515,000 | 605,201,956 | |
| 10,000,020 117,077,010 0,701,111 00,007,000 10,110,1127 0,110,1127 0,110,1127 0,110,1127 | Total liabilities | 143,066,328 | 119,899,376 | 201,807,277 | 14,723,646 | 8,981,477 | 56,039,985 | 16,140,129 | 5,441,093 | 83,121,673 | 649,220,984 | |
| Net assets: Restricted for bond resolution purposes 62,591,436 14,066,598 52,949,248 355,357 2,062,047 5,812,287 (1,293,700) 68,240 15,090,283 151,701,796 | | 62,591,436 | 14,066,598 | 52,949,248 | 355,357 | 2,062,047 | 5,812,287 | (1,293,700) | 68,240 | 15,090,283 | 151,701,796 | |
| Total net assets \$ 62,591,436 | Total net assets | \$ 62,591,436 | 14,066,598 | 52,949,248 | 355,357 | 2,062,047 | 5,812,287 | (1,293,700) | 68,240 | 15,090,283 | 151,701,796 | |

ILLINOIS HOUSING DEVELOPMENT AUTHORITY (A Component Unit of the State of Illinois)

Mortgage Loan Program Fund

Combining Schedule of Revenues, Expenses, and Changes in Fund Net Assets

Year ended June 30, 2005

| | Multi-Family Housing Bonds | Multi-Family Program Bonds | Housing Bonds | Housing Finance Bonds | Multi-Family Variable Rate Demand Bonds | Multi-Family Housing Revenue Bonds | Multifamily Housing Revenue Bonds (Marywood) | Multifamily Bonds (Turnberry) | Affordable Housing Program Trust Fund Bonds | Total |
|---|----------------------------------|----------------------------------|---------------------------------|-----------------------------|--|---|--|-------------------------------------|---|--------------------------------------|
| Operating revenues: Interest and other investment income Net increase (decrease) in fair value of investments | \$ 2,363,710 870,803 | 2,298,015 | 1,132,863 21,444 | 60,269 | 77,317 (16,538) | 162,866 (53) | 54,757 2,205 | 2,017 | 898,052 | 7,049,866 877,861 |
| Total investment income | 3,234,513 | 2,298,015 | 1,154,307 | 60,269 | 60,779 | 162,813 | 56,962 | 2,017 | 898,052 | 7,927,727 |
| Interest earned on program loans Federal assistance programs Other | 10,942,460 153,169 | 10,321,528 | 10,632,025 5,032,244 | 869,786 | 597,905 | 265,515 2,326,539 | 808,000 | 293,624 | 2,481,488 | 37,212,331 5,185,413 2,326,539 |
| Total operating revenues | 14,330,142 | 12,619,543 | 16,818,576 | 930,055 | 658,684 | 2,754,867 | 864,962 | 295,641 | 3,379,540 | 52,652,010 |
| Operating expenses: Interest expense Federal assistance programs Professional fees | 10,050,876 153,169 | 10,903,519 | 7,694,166 5,032,244 9,000 | 899,787 3,000 | 509,935 | 2,588,522 | 805,834 | 247,238 | 6,722,416 | 40,422,293 5,185,413 12,000 |
| Financing costs Provision for (reversal of) estimated losses on program loans receivable | 29,139 (1,600,000) | | 106,574 | 3,278 | 53,370 | 294,418 | 7,463 1,500,000 | 5,500 | 228,127 500,000 | 727,869 400,000 |
| Total operating expenses | 8,633,184 | 10,903,519 | 12,841,984 | 906,065 | 563,305 | 2,882,940 | 2,313,297 | 252,738 | 7,450,543 | 46,747,575 |
| Operating income (loss) Transfers in Transfers out | 5,696,958 | 1,716,024 (275,000) | 3,976,592 258,147 | 23,990 | 95,379 | (128,073) | (1,448,335) | 42,903 | (4,071,003) 5,200,000 | 5,904,435 5,458,147 (275,000) |
| Total transfers | _ | (275,000) | 258,147 | | _ | | _ | _ | 5,200,000 | 5,183,147 |
| Change in net assets | 5,696,958 | 1,441,024 | 4,234,739 | 23,990 | 95,379 | (128,073) | (1,448,335) | 42,903 | 1,128,997 | 11,087,582 |
| Net assets at beginning of year | 56,894,478 | 12,625,574 | 48,714,509 | 331,367 | 1,966,668 | 5,940,360 | 154,635 | 25,337 | 13,961,286 | 140,614,214 |
| Net assets at end of year | \$ 62,591,436 | 14,066,598 | 52,949,248 | 355,357 | 2,062,047 | 5,812,287 | (1,293,700) | 68,240 | 15,090,283 | 151,701,796 |

ILLINOIS HOUSING DEVELOPMENT AUTHORITY (A Component Unit of the State of Illinois)

Mortgage Loan Program Fund

Combining Schedule of Cash Flows

Year ended June 30, 2005

| | | Multi-Family Housing Bonds | Multi-Family Program Bonds | Housing Bonds | Housing Finance Bonds | Multi-Family Variable Rate Demand Bonds | Multi-Family Housing Revenue Bonds | Multifamily Housing Revenue Bonds (Marywood) | Multifamily Bonds (Turnberry) | Affordable Housing Program Trust Fund Bonds | Total |
|-------------|---|--|--|--|-----------------------------|--|--|--|-------------------------------------|---|---|
| | Cash flows from operating activities: Cash received from interest, service fees, and principal on program loans Cash payments for loaned amounts Cash received from federal assistance programs Cash payments for federal assistance programs | \$ 33,099,116 153,169 (153,169) | 101,507,033 | 22,785,297 (52,862,268) 5,032,244 (5,032,244) | 1,088,268 | 684,344 | 249,532 | (3,636,620) | 306,559 | 5,749,554 | 165,469,703 (56,498,888) 5,185,413 (5,185,413) |
| Car A1-5 | Interest on investments Other | 3,245,733 (22,119) | 2,627,668 | 1,095,686 (1,482,068) | 59,977 (4,806) | 77,335 | 160,266 3,554,284 | 65,186 (174,983) | 2,017 (114,612) | 943,250 539,411 | 8,277,118 2,295,107 |
| | Net cash provided by (used in) operating activities | 36,322,730 | 104,134,701 | (30,463,353) | 1,143,439 | 761,679 | 3,964,082 | (3,746,417) | 193,964 | 7,232,215 | 119,543,040 |
| | Cash flows from noncapital financing activities: Proceeds from sale of revenue bonds and notes Principal paid on revenue bonds and notes Interest paid on revenue bonds and notes Transfers in Transfers out Other | (33,781,949) (10,465,125) | (106,485,000) (13,356,774) (275,000) | 36,900,000 (5,345,000) (6,697,115) 258,147 | (220,000) (903,929) | (80,000) (491,350) | (800,000) (2,464,056) | (805,834) | (247,238) | 79,860,000 (76,555,000) (7,124,842) 5,200,000 (3,747,496) | 116,760,000 (223,266,949) (42,556,263) 5,458,147 (275,000) (3,747,496) |
| | Net cash provided by (used in) noncapital financing activities | (44,247,074) | (120,116,774) | 25,116,032 | (1,123,929) | (571,350) | (3,264,056) | (805,834) | (247,238) | (2,367,338) | (147,627,561) |
| | Cash flows from investing activities: Purchase of investment securities Proceeds from sales and maturities of investment securities | (163,592,068) _171,543,767 | (146,640,139) 162,640,781 | (207,509,223) 213,567,436 | (1,068,353) 1,048,843 | (8,577,677) 8,699,685 | (20,378,998) 19,807,793 | (3,634,386) 8,184,822 | (309,334) 361,911 | (42,126,290) 37,914,519 | (593,836,468) 623,769,557 |
| | Net cash provided by (used in) investing activities | 7,951,699 | 16,000,642 | 6,058,213 | (19,510) | 122,008 | (571,205) | 4,550,436 | 52,577 | (4,211,771) | 29,933,089 |
| | Net increase (decrease) in cash and cash equivalents | 27,355 | 18,569 | 710,892 | _ | 312,337 | 128,821 | (1,815) | (697) | 653,106 | 1,848,568 |
| | Cash and cash equivalents at beginning of year | 83,428 | 1,615 | 58,621 | | 27,816 | 76,705 | 4,603 | 708 | | 253,496 |
| | Cash and cash equivalents at end of year | \$110,783 | 20,184 | 769,513 | | 340,153 | 205,526 | 2,788 | 11 | 653,106 | 2,102,064 |
| R | Reconciliation of operating income (loss) to net cash provided by (used in) operating activities: Operating income (loss) Adjustments to reconcile operating income (loss) to net cash provided by (used in) operating activities: Interest expense Depreciation and amortization | \$ 5,696,958 10,050,876 | 1,716,024 10,903,519 | 3,976,592 7,694,166 | 23,990 899,787 | 95,379 509,935 | (128,073) 2,588,522 800,000 | (1,448,335) 805,834 | 42,903 247,238 | (4,071,003) 6,722,416 | 5,904,435 40,422,293 800,000 |
| | Provision for (reversal of) estimated losses on program loans receivable | (1,600,000) | | | | | | 1,500,000 | | 500,000 | 400,000 |
| | Changes in assets and liabilities Decrease (increase) in investment income receivable Decrease (increase) in program loan and interest receivable Increase (decrease) in due to/from other funds Increase (decrease) in other liabilities Decrease in other assets Other | 119,916 22,319,587 (154,213) 677,168 (787,562) | 329,653 86,360,767 4,910,262 (85,524) | (50,303) (41,022,171) (188,290) (852,515) (20,832) | (292) 218,341 1,613 | 18 85,189 54,619 | (2,599) (15,983) 288,918 1,233,245 (799,948) | 10,429 (3,674,614) 6,101 (943,627) (2,205) | (5,239) 12,674 (103,612) | 45,198 3,225,660 46,623 602,955 160,366 | 452,020 67,491,537 4,978,307 (705,155) 1,393,611 (1,594,008) |
| | Total adjustments | 30,625,772 | 102,418,677 | (34,439,945) | 1,119,449 | 666,300 | 4,092,155 | (2,298,082) | 151,061 | 11,303,218 | 113,638,605 |
| | Net cash provided by (used in) operating activities | \$ 36,322,730 | 104,134,701 | (30,463,353) | 1,143,439 | 761,679 | 3,964,082 | (3,746,417) | 193,964 | 7,232,215 | 119,543,040 |
| | | | | | | | | | | | |

(A Component Unit of the State of Illinois)

Single Family Program Fund

Combining Schedule of Net Assets

June 30, 2005

| | | Homeowner Mortgage Revenue Bonds | Residential Mortgage Revenue Bonds | Total |
|---|--------|--|---|--|
| Assets: | - | | | |
| Current assets: Cash and cash equivalents Investment income receivable - restricted Program loans receivable Interest receivable on program loans | \$ | 698,768 1,657,554 13,763,000 3,052,595 | 314 8,388 | 699,082 1,665,942 13,763,000 3,052,595 |
| Total current assets | _ | 19,171,917 | 8,702 | 19,180,619 |
| Noncurrent assets: Investments – restricted Program loans receivable, net of current portion Unamortized bond-issuance costs Real estate held for sale, net | | 314,373,667 588,465,402 9,250,728 995,637 | 447,650 | 314,821,317 588,465,402 9,250,728 995,637 |
| Total noncurrent assets | _ | 913,085,434 | 447,650 | 913,533,084 |
| Total assets | | 932,257,351 | 456,352 | 932,713,703 |
| Liabilities: Current liabilities: Bonds and notes payable Accrued interest payable Accrued liabilities and other Due to other funds | - | 136,475,000 14,118,037 2,272,411 592,249 | 10,115 42,305 | 136,475,000 14,128,152 2,272,411 634,554 |
| Total current liabilities | | 153,457,697 | 52,420 | 153,510,117 |
| Noncurrent liabilities: Bonds and notes payable, net of current portion Total liabilities | - | 733,398,780 | 306,699 | 733,705,479 |
| 1 Otal Habilities | - | 886,856,477 | 359,119 | 887,215,596 |
| Net assets: Restricted for bond resolution purposes Total net assets | - ¢ | 45,400,874 | 97,233 | 45,498,107 |
| 1 otat net assets | \$ = | 45,400,874 | 97,233 | 45,498,107 |

(A Component Unit of the State of Illinois)

Single Family Program Fund

Combining Schedule of Revenues, Expenses, and Changes in Fund Net Assets Year ended June 30, 2005

| | _ | Homeowner Mortgage Revenue Bonds | Residential Mortgage Revenue Bonds | Total |
|---|----|---|---|---|
| Operating revenues: Interest and other investment income Net increase in fair value of investments | \$ | 8,023,421 489,983 | 23,340 | 8,046,761 489,983 |
| Total investment income | - | 8,513,404 | 23,340 | 8,536,744 |
| Interest earned on program loans | _ | 30,316,513 | | 30,316,513 |
| Total operating revenues | _ | 38,829,917 | 23,340 | 38,853,257 |
| Operating expenses: Interest expense Professional fees Other general and administrative Financing costs | | 38,051,545 45,000 23,552 483,178 | 24,948 15,000 | 38,076,493 45,000 23,552 498,178 |
| Total operating expenses | _ | 38,603,275 | 39,948 | 38,643,223 |
| Operating income (loss) Transfers in Transfers out | - | 226,642 13,552,035 (1,894) | (16,608) | 210,034 13,552,035 (1,894) |
| Total trasnfers | _ | 13,550,141 | | 13,550,141 |
| Change in net assets | | 13,776,783 | (16,608) | 13,760,175 |
| Net assets at beginning of year | _ | 31,624,091 | 113,841 | 31,737,932 |
| Net assets at end of year | \$ | 45,400,874 | 97,233 | 45,498,107 |


Single Family Program Fund

Combining Schedule of Cash Flows

Year ended June 30, 2005

| | | Homeowner Mortgage Revenue Bonds | Residential Mortgage Revenue Bonds | Total |
|--|------|--|---|--|
| Cash flows from operating activities: Cash received from interest, service fees and principal on program loans Cash payments for loaned amounts Cash payments for operating expenses Interest on investments Other | \$ | 131,110,717 (163,480,414) (1,932,591) 10,592,940 (1,481,291) | 23,486 (90) | 131,110,717 (163,480,414) (1,932,591) 10,616,426 (1,481,381) |
| Net cash provided by (used in) operating activities | _ | (25,190,639) | 23,396 | (25,167,243) |
| Cash flows from noncapital financing activities: Proceeds from sale of revenue bonds and notes Principal paid on revenue bonds and notes Interest paid on revenue bonds and notes Transfers in Transfers out Other Net cash provided by (used in) noncapital | | 338,433,372 (228,870,000) (36,691,063) 13,552,035 (1,894) (2,553,052) | (24,275) | 338,433,372 (228,870,000) (36,715,338) 13,552,035 (1,894) (2,553,052) |
| financing activities | _ | 83,869,398 | (24,275) | 83,845,123 |
| Cash flows from investing activities: Purchase of investment securities Proceeds from sales and maturities of investment securities | _ | (977,105,877) 917,857,738 | (294,192) 294,404 | (977,400,069) 918,152,142 |
| Net cash provided by (used in) investing activities | _ | (59,248,139) | 212 | (59,247,927) |
| Net decrease in cash and cash equivalents | | (569,380) | (667) | (570,047) |
| Cash and cash equivalents at beginning of year | _ | 1,268,148 | 981 | 1,269,129 |
| Cash and cash equivalents at end of year | \$_ | 698,768 | 314 | 699,082 |
| Reconciliation of operating income (loss) to net cash provided by (used in) operating activities: Operating income (loss) Adjustments to reconcile operating income (loss) to net cash provided by (used in) operating activities: | \$ | 226,642 | (16,608) | 210,034 |
| Interest expense | | 38,051,545 | 24,948 | 38,076,493 |
| Changes in assets and liabilities: Decrease in investment income receivable Increase in program loan and interest receivable Increase (decrease) in due to/from other funds Decrease in other liabilities Decrease in other assets | _ | 786,301 (62,989,462) (1,390,190) (31,043) 155,568 | 56 15,000 | 786,357 (62,989,462) (1,375,190) (31,043) 155,568 |
| Total adjustments | _ | (25,417,281) | 40,004 | (25,377,277) |
| Net cash provided by (used in) operating activities | \$ _ | (25,190,639) | 23,396 | (25,167,243) |

See accompanying independent auditors' report.



APPENDIX A-2

| AUTHORITY INTERIM FINANCIAL STATEMENTS, AS OF MARCH 3 | 1, 2006 (Unaudited) |
|---|---------------------|
| | |



Statement of Net Assets

March 31, 2006

| | Governmental activities | Business-type activities | Total |
|--|----------------------------|---|---|
| Assets: | | | |
| Current assets: | | | |
| Cash and cash equivalents | \$ 358,583 | 45,664,996 | 46,023,579 |
| Funds held by State Treasurer | 42,979,496 | 75 105 502 | 42,979,496 |
| Investments Investment income receivable | 60,006,685 | 75,185,583 809,190 | 135,192,268 809,190 |
| Investment income receivable - restricted | | 1,684,397 | 1,684,397 |
| Program loans receivable | 8,123,000 | 39,052,000 | 47,175,000 |
| Grant receivable | 511,006 | ,, | 511,006 |
| Interest receivable on program loans | 207,400 | 7,595,582 | 7,802,982 |
| Interfund accounts receivable (payable) | (1,095,348) | 1,095,348 | |
| Total current assets | 111,090,822 | 171,087,096 | 282,177,918 |
| Noncurrent assets: | | | |
| Investments – restricted | 262 241 256 | 578,775,454 | 578,775,454 |
| Program loans receivable, net of current portion Less allowance for estimated losses | 362,241,356 | 1,189,039,837 | 1,551,281,193 |
| | (19,500,000) | (23,765,000) | (43,265,000) |
| Net program loans receivable | 342,741,356 | 1,165,274,837 | 1,508,016,193 |
| Unamortized bond issuance costs Real estate held for sale, net | | 17,995,327 1,310,305 | 17,995,327 1,310,305 |
| Capital assets, net | | 364,621 | 364,621 |
| Other | | 7,547,542 | 7,547,542 |
| Total noncurrent assets | 342,741,356 | 1,771,268,086 | 2,114,009,442 |
| Total assets | 453,832,178 | 1,942,355,182 | 2,396,187,360 |
| Liabilities: Current liabilities: Bonds and notes payable Accrued interest payable Deposits held in escrow Accrued liabilities and other | 1.064.450 | 62,590,000 14,236,957 143,144,986 59,966,852 | 62,590,000 14,236,957 143,144,986 59,966,852 |
| Amounts due brokers for securities purchased | 1,864,459 | | 1,864,459 |
| Total current liabilities | 1,864,459 | 279,938,795 | 281,803,254 |
| Noncurrent liabilities: Bonds and notes payable, net of current portion | | 1,346,811,376 | 1,346,811,376 |
| • | 1 964 450 | | |
| Total liabilities | 1,864,459 | 1,626,750,171 | 1,628,614,630 |
| Net assets: Invested in capital assets, net Restricted for bond resolution purposes Restricted for loan and grant programs Unrestricted | 141,316,735 310,650,984 | 364,621 210,784,299 25,140,010 79,316,081 | 364,621 210,784,299 166,456,745 389,967,065 |
| Total net assets | \$ 451,967,719 | 315,605,011 | 767,572,730 |

Statement of Activities

Nine months ended March 31, 2006

| | | Program Charges for | revenues Operating | Net (expenses)/revenues and changes in net assets | | | | |
|--|---|--|---------------------------|---|---|---|--|--|
| Functions/programs | Expenses | services and interest income | grant/federal revenues | Governmental activities | Business-type activities | Total | | |
| Governmental activities: Illinois Affordable Housing Trust Fund HOME Program \$ | 12,337,584 9,831,227 | 3,835,038 1,030,088 | 500,000 26,158,444 | (8,002,546) 17,357,305 | | (8,002,546) 17,357,305 | | |
| Total governmental activities | 22,168,811 | 4,865,126 | 26,658,444 | 9,354,759 | | 9,354,759 | | |
| Business-type activities: Administrative Multi-Family Mortgage Loan Programs Multi-Family Federal Assistance Programs Single-Family Mortgage Loan Programs Tax Credit Authorization and Monitoring FAF Lending Program | 8,857,472 29,608,510 124,921,432 32,136,413 557,652 | 5,527 45,866,335 32,803,126 2,478,675 34,652 | 124,921,432 896,679 | | (8,851,945) 16,257,825 ———————————————————————————————————— | (8,851,945) 16,257,825 — 666,713 1,921,023 931,331 | | |
| Total business-type activities | 196,081,479 | 81,188,315 | 125,818,111 | | 10,924,947 | 10,924,947 | | |
| Total Authority | 218,250,290 | 86,053,441 | 152,476,555 | 9,354,759 | 10,924,947 | 20,279,706 | | |
| | Real estate transfe Unrestricted inves Transfers | | | 43,808,108 (5,200,000) | 1,284,890 5,200,000 | 43,808,108 1,284,890 — | | |
| | 1 | Total general revenues and transfers | 3 | 38,608,108 | 6,484,890 | 45,092,998 | | |
| | (| Change in net assets | | 47,962,867 | 17,409,837 | 65,372,704 | | |
| | Net assets at begin | ning of period | | 404,004,852 | 298,195,174 | 702,200,026 | | |
| | Net assets at end o | of period | | 451,967,719 | 315,605,011 | 767,572,730 | | |

Governmental Funds

Balance Sheet

March 31, 2006

| Assets | _ | Illinois Affordable Housing Trust Fund | HOME Program Fund | | Total |
|--|----------|---|--|------|---|
| Current assets: Cash Funds held by State Treasurer Investments Program loans receivable Grant receivable Interest receivable on program loans Due from other funds | \$ | 358,583 42,711,419 60,006,685 5,250,000 115,300 | 268,077 2,873,000 511,006 92,100 5,498 | | 358,583 42,979,496 60,006,685 8,123,000 511,006 207,400 5,498 |
| Total current assets | - | 108,441,987 | 3,749,681 | | 112,191,668 |
| Noncurrent assets: Program loans receivable, net of current portion Less allowance for estimated losses | - | 220,152,300 (15,500,000) | 142,089,056 (4,000,000) | | 362,241,356 (19,500,000) |
| Net program loans receivable | - | 204,652,300 | 138,089,056 | | 342,741,356 |
| Total noncurrent assets | - | 204,652,300 | 138,089,056 | | 342,741,356 |
| Total assets | \$ | 313,094,287 | 141,838,737 | = = | 454,933,024 |
| Liabilities and Fund Balances | | | | | |
| Current liabilities: Deferred revenue Due to other funds Amounts due brokers for securities purchased | \$ | 115,300 578,844 1,864,459 | 92,100 522,002 | | 207,400 1,100,846 1,864,459 |
| Total current liabilities | _ | 2,558,603 | 614,102 | | 3,172,705 |
| Total liabilities | _ | 2,558,603 | 614,102 | | 3,172,705 |
| Fund balances: Reserved for loans receivable Unreserved | <u>-</u> | 204,652,300 105,883,384 | 138,089,056 3,135,579 | | 342,741,356 109,018,963 |
| Total fund balances | _ | 310,535,684 | 141,224,635 | | 451,760,319 |
| Total liabilities and fund balances | \$ | 313,094,287 | 141,838,737 | = | |
| Amounts reported for governmental activities in the net assets are different due to interest receivable of | | | | _ | 207,400 |
| Net assets of governmental activities | | | | \$ _ | 451,967,719 |

ILLINOIS HOUSING DEVELOPMENT AUTHORITY

(A Component Unit of the State of Illinois)

Governmental Funds

 $Statement\ of\ Revenues,\ Expenditures,\ and\ Changes\ in\ Fund\ Balances$

Nine months ended March 31, 2006

| | | Illinois Affordable Housing Trust Fund | HOME Program Fund | | Total |
|--|------------|---|-------------------------|------|----------------------|
| Revenues: | | | | | |
| Real estate transfer taxes | \$ | 43,808,108 | | | 43,808,108 |
| Federal HOME funds | | 2 707 500 | 26,158,444 | | 26,158,444 |
| Interest and investment income Private donation | | 3,787,599 500,000 | 1,018,091 | | 4,805,690 500,000 |
| Application fees | | 22,800 | | | 22,800 |
| Total revenues | | 48,118,507 | 27,176,535 | | 75,295,042 |
| Expenditures: | _ | _ | | | _ |
| Grants | | 5,382,919 | 8,656,022 | | 14,038,941 |
| General and administrative | | 1,836,443 | 1,175,205 | | 3,011,648 |
| Payment to State of Illinois General Revenue Fund | | 110 222 | | | 110 222 |
| Provision for estimated losses on program | | 118,222 | | | 118,222 |
| loans receivable | | 5,000,000 | | | 5,000,000 |
| Total expenditures | | 12,337,584 | 9,831,227 | | 22,168,811 |
| Excess of revenues over | | | | | |
| expenditures | | 35,780,923 | 17,345,308 | | 53,126,231 |
| Other financing uses: | | | | | |
| Transfer out | _ | (5,200,000) | | | (5,200,000) |
| Net change in fund balances | | 30,580,923 | 17,345,308 | | 47,926,231 |
| Fund balances at beginning of period | _ | 279,954,761 | 123,879,327 | _ | |
| Fund balances at end of period | \$ | 310,535,684 | 141,224,635 | _ | |
| Amounts reported for governmental activities in | | | | _ | |
| activities are different due to interest on prog | ram loai | ns receivable | | _ | 36,636 |
| Change in net assets of governme | ental acti | vities | | \$ _ | 47,962,867 |
| | | | | | |

Proprietary Funds

Statement of Net Assets

March 31, 2006

| | Administrative Fund | Mortgage Loan Program Fund | Single Family Program Fund | Total |
|---|--|--|---|---|
| Assets: | | | | |
| Current assets: Cash and cash equivalents Investments | \$ 38,580,293 75,185,583 | 2,351,693 | 4,733,010 | 45,664,996 75,185,583 |
| Investment income receivable Investment income receivable - restricted Program loans receivable Interest receivable on program loans Due from other funds | 809,190 1,303,000 1,403,869 5,371,685 | 1,077,072 21,059,000 2,441,819 19,628,448 | 607,325 16,690,000 3,749,894 | 809,190 1,684,397 39,052,000 7,595,582 25,000,133 |
| Total current assets | 122,653,620 | 46,558,032 | 25,780,229 | 194,991,881 |
| Noncurrent assets: Investments – restricted Program loans receivable, net of current portion Less allowance for estimated losses | 157,368,474 35,487,956 (8,815,000) | 231,661,218 513,325,906 (14,950,000) | 189,745,762 640,225,975 | 578,775,454 1,189,039,837 (23,765,000) |
| Net program loans receivable | 26,672,956 | 498,375,906 | 640,225,975 | 1,165,274,837 |
| Unamortized bond issuance costs Real estate held for sale, net Capital assets, net Other | 65,779 364,621 7,547,542 | 9,997,310 | 7,998,017 1,244,526 | 17,995,327 1,310,305 364,621 7,547,542 |
| Total noncurrent assets | 192,019,372 | 740,034,434 | 839,214,280 | 1,771,268,086 |
| Total assets | 314,672,992 | 786,592,466 | 864,994,509 | 1,966,259,967 |
| Liabilities: Current liabilities: Bonds and notes payable Accrued interest payable Deposits held in escrow Accrued liabilities and other Due to other funds | 143,144,986 47,073,348 19,633,946 | 16,875,000 7,813,420 11,109,412 3,016,267 | 45,715,000 6,423,537 1,784,092 1,254,572 | 62,590,000 14,236,957 143,144,986 59,966,852 23,904,785 |
| Total current liabilities | 209,852,280 | 38,814,099 | 55,177,201 | 303,843,580 |
| Noncurrent liabilities: Bonds and notes payable, net of current portion | | 585,319,831 | 761,491,545 | 1,346,811,376 |
| Total liabilities | 209,852,280 | 624,133,930 | 816,668,746 | 1,650,654,956 |
| Net assets: Invested in capital assets, net Restricted for bond resolution purposes Restricted for loan and grant programs Unrestricted | 364,621 25,140,010 79,316,081 | 162,458,536 | 48,325,763 | 364,621 210,784,299 25,140,010 79,316,081 |
| Total net assets | \$ 104,820,712 | 162,458,536 | 48,325,763 | 315,605,011 |

Proprietary Funds

Statement of Revenues, Expenses, and Changes in Fund Net Assets

Nine months ended March 31, 2006

| | <u>-</u> | Administrative Fund | Mortgage Loan Program Fund | Single Family Program Fund | Total |
|--|----------|--|---|-------------------------------------|--|
| Operating revenues: Interest and other investment income Net decrease in fair value of | \$ | 1,870,193 | 6,899,032 | 7,188,911 | 15,958,136 |
| investments | | (585,303) | (1,271,021) | (359,663) | (2,215,987) |
| Total investment income | | 1,284,890 | 5,628,011 | 6,829,248 | 13,742,149 |
| Interest earned on program loans Federal assistance programs Service fees Development fees HUD savings Other | | 1,763,092 121,191,224 7,171,882 994,103 931,331 5,140,231 | 25,108,754 3,730,208 3,036,917 | 25,481,425 | 52,353,271 124,921,432 7,171,882 994,103 931,331 8,177,148 |
| Total operating revenues | | 138,476,753 | 37,503,890 | 32,310,673 | 208,291,316 |
| Operating expenses: Interest expense Federal assistance programs Salaries and benefits Professional fees Other general and administrative Financing costs Provision for estimated losses on program loans receivable | | 121,191,224 8,377,540 685,756 2,423,417 342,571 | 26,968,303 3,730,208 20,500 405,840 800,000 | 30,511,569 52,500 572,051 | 57,479,872 124,921,432 8,377,540 758,756 2,423,417 1,320,462 800,000 |
| Total operating expenses | | 133,020,508 | 31,924,851 | 31,136,120 | 196,081,479 |
| Operating income Transfers in Transfers out | | 5,456,245 302,757 (1,933,561) | 5,579,039 5,477,701 (300,000) | 1,174,553 1,655,860 (2,757) | 12,209,837 7,436,318 (2,236,318) |
| Total transfers | | (1,630,804) | 5,177,701 | 1,653,103 | 5,200,000 |
| Change in net assets | | 3,825,441 | 10,756,740 | 2,827,656 | 17,409,837 |
| Net assets at beginning of period | | 100,995,271 | 151,701,796 | 45,498,107 | 298,195,174 |
| Net assets at end of period | \$ | 104,820,712 | 162,458,536 | 48,325,763 | 315,605,011 |

Proprietary Funds

Statement of Cash Flows

Nine months ended March 31, 2006

| | | Administrative Fund | Mortgage Loan Program Fund | Single Family Program Fund | Total |
|---|----------|--|--|--|---|
| Cash flows from operating activities: Cash received from interest, service fees, and principal on program loans Cash payments for loaned amounts Cash received from federal assistance programs Cash payments for federal assistance programs | \$ | 9,780,164 121,191,224 (114,456,067) | 93,906,727 (48,764,931) 3,730,208 (3,730,208) | 92,717,023 (121,564,957) | 196,403,914 (170,329,888) 124,921,432 (118,186,275) |
| Cash payments for operating expenses Interest on investments Other | - | (13,695,310) 1,698,389 35,085,562 | 7,179,516 3,757,349 | 8,247,528 (1,797,254) | (13,695,310) 17,125,433 37,045,657 |
| Net cash provided by (used in) operating activities | _ | 39,603,962 | 56,078,661 | (22,397,660) | 73,284,963 |
| Cash flows from noncapital financing activities: Proceeds from sale of revenue bonds and notes Principal paid on revenue bonds and notes Interest paid on revenue bonds and notes Transfers in Transfers out Other | _ | 302,757 (1,933,561) | 61,555,000 (82,415,000) (30,488,553) 5,477,701 (300,000) | 99,555,000 (162,860,000) (35,436,579) 1,655,860 (2,757) (1,195,828) | 161,110,000 (245,275,000) (65,925,132) 7,436,318 (2,236,318) (1,195,828) |
| Net cash used in noncapital financing activities | _ | (1,630,804) | (46,170,852) | (98,284,304) | (146,085,960) |
| Cash flows from investing activities: Purchase of investment securities Proceeds from sales and maturities of | | (643,174,030) | (522,070,962) | (505,763,649) | (1,671,008,641) |
| investment securities Developer escrow and other interest | _ | 626,845,983 3,667,507 | 512,412,782 | 630,479,541 | 1,769,738,306 3,667,507 |
| Net cash provided by (used in) investing activities Net increase in cash and | - | (12,660,540) | (9,658,180) | 124,715,892 | 102,397,172 |
| cash equivalents | | 25,312,618 | 249,629 | 4,033,928 | 29,596,175 |
| Cash and cash equivalents at beginning of period | _ | 13,267,675 | 2,102,064 | 699,082 | 16,068,821 |
| Cash and cash equivalents at end of period | \$ | 38,580,293 | 2,351,693 | 4,733,010 | 45,664,996 |
| Reconciliation of operating income to net cash provided by (used in) operating activities: Operating income Adjustments to reconcile operating income to net cash provided by (used in) operating activities: | \$ | 5,456,245 | 5,579,039 | 1,174,553 | 12,209,837 |
| Interest expense Depreciation and amortization Provision for estimated losses on program loans receivable Changes in assets and liabilities: | | 146,206 | 26,968,303 400,000 800,000 | 30,511,569 | 57,479,872 546,206 800,000 |
| Decrease (increase) in investment income receivable Decrease (increase) in program loan and | | (238,917) | 281,096 | 1,058,617 | 1,100,796 |
| interest receivable Increase (decrease) in due to/from other funds Increase (decrease) in other liabilities Decrease (increase) in other assets Other | <u>-</u> | 1,835,750 (1,084,864) 34,650,734 2,000,105 (3,161,297) | 20,218,011 313,436 160,628 19,438 1,338,710 | (55,384,872) 620,018 (488,319) (248,889) 359,663 | (33,331,111) (151,410) 34,323,043 1,770,654 (1,462,924) |
| Total adjustments | - | 34,147,717 | 50,499,622 | (23,572,213) | 61,075,126 |
| Net cash provided by (used in) operating activities | \$ | 39,603,962 | 56,078,661 | (22,397,660) | 73,284,963 |

ILLINOIS HOUSING DEVELOPMENT AUTHORITY

(A Component Unit of the State of Illinois)

Mortgage Loan Program Fund

Combining Schedule of Net Assets

March 31, 2006

Multifamily

Affordable

(Unaudited)

| | | N | Multi-Family Housing Bonds | Multi-Family Program Bonds | Housing Bonds | Housing Finance Bonds | Multi-Family Variable Rate Demand Bonds | Multi-Family Housing Revenue Bonds | Housing Revenue Bonds (Marywood) | Multifamily Bonds (Turnberry) | Housing Program Trust Fund Bonds | Total |
|---|--|----|--|--|---|-----------------------------|--|---|---|---|--|---|
| Α | ussets: | | | | | | | | | | | |
| | Current assets: Cash and cash equivalents Investment income receivable - restricted Program loans receivable Interest receivable on program loans Due from other funds | \$ | 18,243 558,287 5,497,000 179,223 | 12,796 302,639 4,003,000 184,538 1,376,066 | 1,681,363 105,685 7,845,000 1,286,267 4,969,448 | 4,190 236,000 75,707 | 265,844 6,882 68,000 50,092 | 104,030 858 37,953 13,260,994 | 28,280 1,719 120,000 37,994 | 69 178 44,000 25,834 21,940 | 241,068 96,634 3,246,000 564,211 | 2,351,693 1,077,072 21,059,000 2,441,819 19,628,448 |
| | Total current assets | | 6,252,753 | 5,879,039 | 15,887,763 | 315,897 | 390,818 | 13,403,835 | 187,993 | 92,021 | 4,147,913 | 46,558,032 |
| | Noncurrent assets: Investments – restricted Program loans receivable, net of current portion Less allowance for estimated losses | | 72,369,774 113,517,180 (1,900,000) | 19,056,818 56,079,582 | 70,832,310 222,703,727 (2,650,000) | 855,260 13,455,072 | 2,867,003 2,792,632 (100,000) | 38,812,319 9,796,400 | 573,311 15,165,997 (2,000,000) | 93,996 5,223,513 | 26,200,427 74,591,803 (8,300,000) | 231,661,218 513,325,906 (14,950,000) |
| | Net program loans receivable | | 111,617,180 | 56,079,582 | 220,053,727 | 13,455,072 | 2,692,632 | 9,796,400 | 13,165,997 | 5,223,513 | 66,291,803 | 498,375,906 |
| | Unamortized bond-issuance costs | | 2,633,806 | | 1,855,572 | | 40,209 | 930,988 | | | 4,536,735 | 9,997,310 |
| > | Total noncurrent assets | | 186,620,760 | 75,136,400 | 292,741,609 | 14,310,332 | 5,599,844 | 49,539,707 | 13,739,308 | 5,317,509 | 97,028,965 | 740,034,434 |
|) | Total assets | | 192,873,513 | 81,015,439 | 308,629,372 | 14,626,229 | 5,990,662 | 62,943,542 | 13,927,301 | 5,409,530 | 101,176,878 | 786,592,466 |
| L | iabilities: Current liabilities | | | | | | | | | | | |
| | Bonds and notes payable Accrued interest payable Accrued liabilities and other Due to other funds | | 5,525,000 2,208,914 6,817,178 252,065 | 1,570,000 340,406 1,475,295 407,604 | 6,025,000 2,887,898 2,267,367 128,923 | 250,000 73,468 1,967 | 12,253 109,643 941,686 | 1,000,000 589,643 1,104,736 | 130,000 67,040 6,068 | 50,000 20,434 26,006 3,294 | 2,325,000 1,613,364 413,923 169,924 | 16,875,000 7,813,420 11,109,412 3,016,267 |
| | Total current liabilities | | 14,803,157 | 3,793,305 | 11,309,188 | 325,435 | 1,063,582 | 2,694,379 | 203,108 | 99,734 | 4,522,211 | 38,814,099 |
| | Noncurrent liabilities: Bonds and notes payable, net of current portion | _ | 113,819,831 | 61,960,000 | 240,420,000 | 13,920,000 | 2,885,000 | 53,055,000 | 15,705,000 | 5,225,000 | 78,330,000 | 585,319,831 |
| | Total liabilities | _ | 128,622,988 | 65,753,305 | 251,729,188 | 14,245,435 | 3,948,582 | 55,749,379 | 15,908,108 | 5,324,734 | 82,852,211 | 624,133,930 |
| N | let assets: Restricted for bond resolution purposes Total net assets | \$ | 64,250,525 64,250,525 | 15,262,134 15,262,134 | 56,900,184 56,900,184 | 380,794 380,794 | 2,042,080 2,042,080 | 7,194,163 7,194,163 | (1,980,807) (1,980,807) | 84,796 84,796 | 18,324,667 18,324,667 | 162,458,536 162,458,536 |
| | | | | | | | | | | | | |

A2-8

Mortgage Loan Program Fund

Combining Schedule of Revenues, Expenses, and Changes in Fund Net Assets

Nine months ended March 31, 2006

(Unaudited)

| HousingProgramHousingFinanceDemandRevenueBondsBondsTrust FunBondsBondsBondsBondsBondsBonds(Marywood)(Turnberry)Bonds | Total |
|---|--------------------------------------|
| Operating revenues: Interest and other investment income \$ 2,543,274 1,373,512 1,789,198 47,303 92,127 225,603 24,661 4,251 799,10 Net decrease in fair value of investments (1,135,193) (119,807) (2,968) (4,131) (8,922) | 6,899,032 (1,271,021) |
| Total investment income 1,408,081 1,373,512 1,669,391 47,303 89,159 221,472 15,739 4,251 799,10 | 5,628,011 |
| Interest earned on program loans 7,346,830 4,035,162 9,979,226 650,994 355,038 300,917 402,242 202,164 1,836,18 Federal assistance programs 115,681 3,614,527 Other 3,036,917 3,036,917 | 25,108,754 3,730,208 3,036,917 |
| Total operating revenues 8,870,592 5,408,674 15,263,144 698,297 444,197 3,559,306 417,981 206,415 2,635,28 | 37,503,890 |
| Operating expenses: Interest expense 7,065,909 3,913,138 7,829,070 666,624 428,105 2,047,142 603,588 184,809 4,229,91 Federal assistance programs 115,681 3,614,527 3,000 3,000 1,500 1,500 Professional fees 11,500 3,000 3,000 1,500 1,500 Financing costs 29,913 134,812 3,236 36,059 127,288 3,550 70,98 | 3,730,208 20,500 |
| Provision for estimated losses on program loans receivable 500,000 300,00 | 800,000 |
| Total operating expenses 7,211,503 3,913,138 11,589,909 672,860 464,164 2,177,430 1,105,088 189,859 4,600,90 | 31,924,851 |
| Operating income (loss) 1,659,089 1,495,536 3,673,235 25,437 (19,967) 1,381,876 (687,107) 16,556 (1,965,61) Transfers in Transfers out (300,000) (300,000 | |
| Total transfers — (300,000) 277,701 — — — — 5,200,00 | 5,177,701 |
| Change in net assets 1,659,089 1,195,536 3,950,936 25,437 (19,967) 1,381,876 (687,107) 16,556 3,234,38 | 10,756,740 |
| Net assets at beginning of period 62,591,436 14,066,598 52,949,248 355,357 2,062,047 5,812,287 (1,293,700) 68,240 15,090,280 | 151,701,796 |
| Net assets at end of period \$ 64,250,525 | 162,458,536 |

Mortgage Loan Program Fund

Combining Schedule of Cash Flows

Nine months ended March 31, 2006

| | Multi-Family Housing Bonds | Multi-Family Program Bonds | Housing Bonds | Housing Finance Bonds | Multi-Family Variable Rate Demand Bonds | Multi-Family Housing Revenue Bonds | Multifamily Housing Revenue Bonds (Marywood) | Multifamily Bonds (Turnberry) | Affordable Housing Program Trust Fund Bonds | Total |
|---|--|--|---|-------------------------------|--|---|--|-------------------------------------|---|--|
| Cash flows from operating activities: Cash received from interest, service fees, and principal on program loar Cash payments for loaned amount: Cash received from federal assistance program: Cash payments for federal assistance program: Interest on investments | \$ 14,494,855 115,681 (115,681) 2,699,025 | 46,291,749 1,541,979 | 21,611,748 (48,320,018) 3,614,527 (3,614,527) 1,794,314 | 788,623 61,742 | 5,622,722 95,762 | 291,673 228,624 | 400,292 (444,913) 27,939 | 219,626 4,073 | 4,185,439 726,058 | 93,906,727 (48,764,931) 3,730,208 (3,730,208) 7,179,516 |
| Other | (13,931) | | 781,125 | | | 3,436,916 | | | (446,761) | 3,757,349 |
| Net cash provided by (used in) operating activities | 17,179,949 | 47,833,728 | (24,132,831) | 850,365 | 5,718,484 | 3,957,213 | (16,682) | 223,699 | 4,464,736 | 56,078,661 |
| Cash flows from noncapital financing activities: Proceeds from sale of revenue bonds and note: Principal paid on revenue bonds and note Interest paid on revenue bonds and note: Transfers in Transfers out | (11,810,000) (9,210,355) | (51,930,000) (6,065,066) (300,000) | 61,555,000 (11,190,000) (8,505,549) 277,701 | (230,000) (891,359) | (5,170,000) (365,726) | (900,000) (1,921,430) | (30,000) (805,159) | (45,000) (246,788) | (1,110,000) (2,477,121) 5,200,000 | 61,555,000 (82,415,000) (30,488,553) 5,477,701 (300,000) |
| Net cash provided by (used in) noncapital financing activities | (21,020,355) | (58,295,066) | 42,137,152 | (1,121,359) | (5,535,726) | (2,821,430) | (835,159) | (291,788) | 1,612,879 | (46,170,852) |
| Cash flows from investing activities: Purchase of investment securitie: Proceeds from sales and maturities of investment securitie | (102,280,622) 106,028,488 | (79,405,834) 89,859,784 | (264,467,844) 247,375,373 | (845,091) 1,116,085 | (15,953,832) 15,696,765 | (11,149,260) 9,911,981 | (6,227,202) 7,104,535 | (330,615) 398,762 | (41,410,662) 34,921,009 | (522,070,962) 512,412,782 |
| Net cash provided by (used in) investing activities | 3,747,866 | 10,453,950 | (17,092,471) | 270,994 | (257,067) | (1,237,279) | 877,333 | 68,147 | (6,489,653) | (9,658,180) |
| Net increase (decrease) in cash and cash equivalents | (92,540) | (7,388) | 911,850 | _ | (74,309) | (101,496) | 25,492 | 58 | (412,038) | 249,629 |
| Cash and cash equivalents at beginning of period | 110,783 | 20,184 | 769,513 | | 340,153 | 205,526 | 2,788 | 11 | 653,106 | 2,102,064 |
| Cash and cash equivalents at end of period | \$ 18,243 | 12,796 | 1,681,363 | | 265,844 | 104,030 | 28,280 | 69 | 241,068 | 2,351,693 |
| Reconciliation of operating income (loss) to net cash provided by (used in) operating activities Operating income (loss) Adjustments to reconcile operating income (loss) to net cas provided by (used in) operating activities Interest expense | \$ 1,659,089 7,065,909 | 1,495,536 3,913,138 | 3,673,235 7,829,070 | 25,437 666,624 | (19,967) 428,105 | 1,381,876 2,047,142 | (687,107) 603,588 | 16,556 184,809 | (1,965,616) 4,229,918 | 5,579,039 26,968,303 |
| Depreciation and amortization Provision for estimated losses on program | | | , , | , | , | 400,000 | , | | , , | 400,000 |
| loans receivable | | | | | | | 500,000 | | 300,000 | 800,000 |
| Changes in assets and liabilities Decrease (increase) in investment income receivabl Decrease (increase) in program loan and interest receivabl Increase (decrease) in due to/from other fund: Increase (decrease) in other liabilitie Decrease in other assets Other | 155,750 7,374,145 (210,138) (68,301) 1,203,495 | 168,467 41,288,451 1,032,279 (64,143) | 5,729 (35,637,755) (697,826) 575,522 | 14,439 167,341 (23,476) | 2,054 5,158,041 36,060 109,642 4,549 | 1,741 (9,244) 130,287 | 6,139 (444,913) (450) | (178) 31,892 (9,380) | (73,045) 2,290,053 56,080 (392,092) 19,438 | 281,096 20,218,011 313,436 160,628 19,438 1,338,710 |
| Total adjustments | 15,520,860 | 46,338,192 | (27,806,066) | 824,928 | 5,738,451 | 2,575,337 | 670,425 | 207,143 | 6,430,352 | 50,499,622 |
| Net cash provided by (used in) operating activities | \$ 17,179,949 | 47,833,728 | (24,132,831) | 850,365 | 5,718,484 | 3,957,213 | (16,682) | 223,699 | 4,464,736 | 56,078,661 |
| 1 , () 3 | | | | | | | | | | |

ILLINOIS HOUSING DEVELOPMENT AUTHORITY

(A Component Unit of the State of Illinois)

Single Family Program Fund

Combining Schedule of Net Assets

March 31, 2006

| | | Homeowner Mortgage Revenue Bonds | Residential Mortgage Revenue Bonds | Total |
|---|----|--|---|--|
| Assets: | - | _ | | |
| Current assets: Cash and cash equivalents Investment income receivable - restricted Program loans receivable Interest receivable on program loans | \$ | 4,732,417 603,990 16,690,000 3,749,894 | 593 3,335 | 4,733,010 607,325 16,690,000 3,749,894 |
| Total current assets | | 25,776,301 | 3,928 | 25,780,229 |
| Noncurrent assets: Investments – restricted Program loans receivable, net of current portion Unamortized bond-issuance costs Real estate held for sale, net | | 189,298,093 640,225,975 7,998,017 1,244,526 | 447,669 | 189,745,762 640,225,975 7,998,017 1,244,526 |
| Total noncurrent assets | - | | 447.660 | |
| | - | 838,766,611 | 447,669 | 839,214,280 |
| Total assets | - | 864,542,912 | 451,597 | 864,994,509 |
| Liabilities: Current liabilities: Bonds and notes payable Accrued interest payable Accrued liabilities and other Due to other funds | _ | 45,715,000 6,419,491 1,784,092 1,187,267 | 4,046 67,305 | 45,715,000 6,423,537 1,784,092 1,254,572 |
| Total current liabilities | | 55,105,850 | 71,351 | 55,177,201 |
| Noncurrent liabilities: Bonds and notes payable, net of current portion | - | 761,184,846 | 306,699 | 761,491,545 |
| Total liabilities | | 816,290,696 | 378,050 | 816,668,746 |
| Net assets: Restricted for bond resolution purposes Total net assets | \$ | 48,252,216 48,252,216 | 73,547 | 48,325,763 |
| I Otal fict assets | Φ: | 40,434,410 | 13,341 | 40,343,703 |

ILLINOIS HOUSING DEVELOPMENT AUTHORITY

(A Component Unit of the State of Illinois)

Single Family Program Fund

Combining Schedule of Revenues, Expenses, and Changes in Fund Net Assets

Nine months ended March 31, 2006

| | | Homeowner Mortgage Revenue | Residential Mortgage Revenue | |
|--|----|-----------------------------------|------------------------------------|-----------------------------------|
| | _ | Bonds | Bonds | Total |
| Operating revenues: Interest and other investment income Net decrease in fair value of | \$ | 7,169,393 | 19,518 | 7,188,911 |
| investments | _ | (359,663) | | (359,663) |
| Total investment income | | 6,809,730 | 19,518 | 6,829,248 |
| Interest earned on program loans | _ | 25,481,425 | | 25,481,425 |
| Total operating revenues | _ | 32,291,155 | 19,518 | 32,310,673 |
| Operating expenses: Interest expense Professional fees Financing costs | _ | 30,493,365 45,000 554,551 | 18,204 7,500 17,500 | 30,511,569 52,500 572,051 |
| Total operating expenses | _ | 31,092,916 | 43,204 | 31,136,120 |
| Operating income (loss) Transfers in Transfers out | - | 1,198,239 1,655,860 (2,757) | (23,686) | 1,174,553 1,655,860 (2,757) |
| Total transfers | _ | 1,653,103 | | 1,653,103 |
| Change in net assets | | 2,851,342 | (23,686) | 2,827,656 |
| Net assets at beginning of period | _ | 45,400,874 | 97,233 | 45,498,107 |
| Net assets at end of period | \$ | 48,252,216 | 73,547 | 48,325,763 |

Single Family Program Fund Combining Schedule of Cash Flows

Nine months ended March 31, 2006

| | _ | Homeowner Mortgage Revenue Bonds | Residential Mortgage Revenue Bonds | Total |
|--|----------|--|---|--|
| Cash flows from operating activities: | | | | |
| Cash received from interest, service fees and principal on program loans Cash payments for loaned amounts Cash payments for operating expenses | \$ | 92,717,023 (121,564,957) | | 92,717,023 (121,564,957) |
| Interest on investments Other | _ | 8,222,957 (1,797,254) | 24,571 | 8,247,528 (1,797,254) |
| Net cash provided by (used in) operating activities | _ | (22,422,231) | 24,571 | (22,397,660) |
| Cash flows from noncapital financing activities: Proceeds from sale of revenue bonds and notes Principal paid on revenue bonds and notes Interest paid on revenue bonds and notes Transfers in Transfers out Other Net cash used in noncapital | | 99,555,000 (162,860,000) (35,412,306) 1,655,860 (2,757) (1,195,828) | (24,273) | 99,555,000 (162,860,000) (35,436,579) 1,655,860 (2,757) (1,195,828) |
| financing activities | _ | (98,260,031) | (24,273) | (98,284,304) |
| Cash flows from investing activities: Purchase of investment securities Proceeds from sales and maturities of investment securities | _ | (505,468,793) 630,184,704 | (294,856) 294,837 | (505,763,649) 630,479,541 |
| Net cash provided by (used in) investing activities | _ | 124,715,911 | (19) | 124,715,892 |
| Net increase in cash and cash equivalents | | 4,033,649 | 279 | 4,033,928 |
| Cash and cash equivalents at beginning of period | _ | 698,768 | 314 | 699,082 |
| Cash and cash equivalents at end of period | \$ | 4,732,417 | 593 | 4,733,010 |
| Reconciliation of operating income (loss) to net cash provided by (used in) operating activities: Operating income (loss) Adjustments to reconcile operating income (loss) to net cash provided by (used in) operating activities: | \$ | 1,198,239 | (23,686) | 1,174,553 |
| Interest expense Changes in assets and liabilities: | | 30,493,365 | 18,204 | 30,511,569 |
| Decrease in investment income receivable Increase in program loan and interest receivable Increase in due to/from other funds Decrease in other liabilities Increase in other assets Other | <u>-</u> | 1,053,564 (55,384,872) 595,018 (488,319) (248,889) 359,663 | 5,053 25,000 | 1,058,617 (55,384,872) 620,018 (488,319) (248,889) 359,663 |
| Total adjustments | _ | (23,620,470) | 48,257 | (23,572,213) |
| Net cash provided by (used in) operating activities | \$ _ | (22,422,231) | 24,571 | (22,397,660) |
| | | | | |

ILLINOIS HOUSING DEVELOPMENT AUTHORITY

(A Component Unit of the State of Illinois)

DEBT ACTIVITY

For the Nine Months Ended March 31, 2006 (Unaudited)

The following summarizes the debt activity for the Authority's proprietarty funds for the nine months ended March 31, 2006.

| | | June 30, 2005 | Additions | Deductions | March 31, 2006 |
|-----|--|-----------------|------------------|-------------------|-----------------|
| | Multi-Family Housing Bonds | \$146,095,000 | | (\$11,810,000) | \$134,285,000 |
| | Discount on Multi-Family Housing Bonds | (15,173,044) | | 232,875 | (14,940,169) |
| | Multi-Family Program Bonds | 115,460,000 | | (51,930,000) | 63,530,000 |
| | Housing Bonds | 196,080,000 | 61,555,000 | (11,190,000) | 246,445,000 |
| | Housing Finance Bonds | 14,400,000 | | (230,000) | 14,170,000 |
| | Multi-Family Variable Rate Demand Bonds | 8,055,000 | | (5,170,000) | 2,885,000 |
| _ | Multi-Family Housing Revenue Bonds | 54,955,000 | | (900,000) | 54,055,000 |
| A2- | MultfFamily Housing Revenue Bonds (Marywood) | 15,865,000 | | (30,000) | 15,835,000 |
| 14 | Multifamily Bonds (Turnberry II) | 5,320,000 | | (45,000) | 5,275,000 |
| | Affordable Housing Program Trust Fund Bonds | 81,765,000 | | (1,110,000) | 80,655,000 |
| | Total Mortgage Loan Program Funds | 622,821,956 | 61,555,000 | (82,182,125) | 602,194,831 |
| | Residential Mortgage Revenue Bonds | 306,699 | | | 306,699 |
| | Homeowner Mortgage Revenue Bonds | 868,145,000 | 99,555,000 | (162,860,000) | 804,840,000 |
| | Premium on Homeowner Mortgage Revenue Bonds | 1,728,780 | 439,064 | (107,998) | 2,059,846 |
| | Total Single Family Program Funds | 870,180,479 | 99,994,064 | (162,967,998) | 807,206,545 |
| | Total Proprietary Funds | \$1,493,002,435 | \$161,549,064 | (\$245,150,123) | \$1,409,401,376 |

APPENDIX B-1 - Certain Program Information

Bonds Issued under the Program

The Authority has previously issued the following Series of Bonds under the Program:

| The Authority has | s previously issued the following Series of I | Bonds under the Program: | |
|--------------------------------|---|--------------------------|---------------------------|
| | | Original | Principal Amount |
| <u>Series</u> | Date of Issue | Principal Amount | Outstanding As of 3/31/06 |
| 1994 Series A | August 30, 1994 | \$60,000,000 | \$ 0 |
| 1994 Series B | December 13, 1994 | 41,100,000 | 0 |
| 1994 Series C ¹ | November 14, 1994 | 41,900,000 | 0 |
| 1995 Series A | March 8, 1995 | 40,000,000 | 0 |
| 1995 Series B | April 24 & May 3, 1995 | 51,920,000 | 0 |
| 1995 Series C ² | April 24, 1995 | 22,660,000 | 765,000 |
| 1995 Series D | September 28, 1995 | 50,000,000 | 0 |
| 1995 Series E ³ | December 21, 1995 | 65,000,000 | 0 |
| 1996 Series A | May 7, 1996 | 51,945,000 | 0 |
| 1996 Series B | June 12, 1996 | 40,000,000 | 0 |
| 1996 Series C | September 3, 1996 | 26,000,000 | 0 |
| 1996 Series D ⁴ | September 3, 1996 | 11,315,000 | 1,000,000 |
| 1996 Series E | December 19, 1996 | 37,000,000 | 1,990,000 |
| 1996 Series F ⁵ | December 19, 1996 | 51,500,000 | 9,540,000 |
| 1997 Series A | April 8, 1997 | 45,000,000 | 2,495,000 |
| 1997 Series B ⁶ | July 7, 1997 | 126,425,000 | 28,585,000 |
| 1997 Series C 1997 Series D | August 21 & November 4, 1997 | 77,320,000 | 2,140,000 |
| 1997 Series D 1997 Series E 7 | December 18, 1997 December 18, 1997 | 25,500,000 24,855,000 | 10,915,000 |
| 1997 Series E 1998 Series A | | | 3,720,000 |
| 1998 Series B ⁸ | April 30, 1998 April 30, 1998 | 20,000,000 11,215,000 | 3,720,000 |
| 1998 Series C | June 29, 1998 | 16,500,000 | 0 |
| 1998 Subseries D-1/D-2 | June 29, 1998 | 70,320,000 | 33,265,000 |
| 1998 Subseries D-3 | July 9, 1998 | 28,120,000 | 5,860,000 |
| 1998 Series E | October 7, 1998 | 20,000,000 | 6,845,000 |
| 1998 Series F ⁸ | October 7, 1998 | 20,305,000 | 0 |
| 1998 Series G | December 17, 1998 | 31,500,000 | 13,645,000 |
| 1999 Series A | January 20, 1999 | 25,740,000 | 0 |
| 1999 Series B | April 29, 1999 | 17,160,000 | 905,000 |
| 1999 Series C | April 29, 1999 | 5,000,000 | 0 |
| 1999 Series D | July 29, 1999 | 59,500,000 | 20,680,000 |
| 1999 Series E | July 29, 1999 | 24,305,000 | 0 |
| 1999 Series F | October 27, 1999 | 10,850,000 | 0 |
| 1999 Series G | October 27, 1999 | 19,060,000 | 2,370,000 |
| 2000 Series A | January 26, 2000 | 5,175,000 | 0 |
| 2000 Series B | January 26, 2000 | 15,900,000 | 1,410,000 |
| 2000 Series C | June 7, 2000 | 29,990,000 | 2,095,000 |
| 2000 Series D | July 26, 2000 | 48,600,000 | 3,785,000 |
| 2000 Series E | October 26, 2000 | 31,775,000 | 4,045,000 |
| 2000 Series F | October 26, 2000 | 5,000,000 | 0 |
| 2001 Series A | March 27, 2001 | 42,120,000 | 29,390,000 |
| 2001 Series B | March 27, 2001 | 5,000,000 | 0 |
| 2001 Series C | July 24, 2001 | 48,310,000 | 31,500,000 |
| 2001 Series D | July 24, 2001 | 8,000,000 | 4,250,000 |
| 2001 Series E | January 23, 2002 | 56,895,000 | 32,765,000 |
| 2001 Series F | January 23, 2002 | 10,000,000 | 10,000,000 |
| 2002 Series A | May 2, 2002 | 40,000,000 | 36,180,000 |
| 2002 Series B | May 2, 2002 | 10,000,000 | 8,355,000 |
| 2002 Series C | July 30, 2002 | 50,000,000 | 41,970,000 |
| 2003 Series A | April 29, 2003 | 91,455,000 | 45 210 000 |
| 2003 Series B | September 30, 2003 | 50,000,000 50,000,000 | 45,210,000 47,250,000 |
| 2004 Series A 2004 Series B | March 16, 2004 March 16, 2004 | 91,290,000 | 47,250,000 |
| 2004 Series B 2004 Series C | July 13, 2004 | 80,000,000 | 78,360,000 |
| 2004 Series D | July 13, 2004 July 13, 2004 | 43,405,000 | 78,300,000 |
| 2004 Series D 2005 Series A | March 10, 2005 | 75,000,000 | 74,220,000 |
| 2005 Series B | March 10, 2005 | 39,805,000 | 12,400,000 |
| 2005 Series C | June 29, 2005 | 98,760,000 | 98,380,000 |
| 2006 Series A | January 26, 2006 | 84,555,000 | 84,555,000 |
| 2006 Series B | January 26, 2006 | 15.000.000 | 15,000,000 |
| TOTAL | | \$2,395,050,000 | \$804,840,000 |
| | | | |

- 1. The Authority refunded \$39,700,000 aggregate principal amount of the 1994 Series C Bonds with a portion of the proceeds of the 1995 Series B Bonds.
- 2. The Authority refunded \$1,240,000 and \$2,420,000 aggregate principal amount of the 1995 Series C Bonds with a portion of the proceeds of the 1996 Series C Bonds and the 1996 Series E Bonds, respectively.
- 3. The Authority refunded \$25,600,000, \$23,330,000 and \$8,070,000 aggregate principal amount of the 1995 Series E Bonds with a portion of the proceeds of the 1996 Series A Bonds, the 1996 Series E Bonds and the 1996 Series F Bonds, respectively.
- 4. The Authority refunded the 1996 Series D Bonds with a portion of the proceeds of the 1997 Series A Bonds.
- 5. The Authority refunded \$20,500,000 aggregate principal amount of the 1996 Series F Bonds with a portion of the proceeds of the 1997 Series D Bonds.
- 6. The Authority refunded \$65,925,000 aggregate principal amount of the 1997 Series B Bonds with a portion of the proceeds of the 1998 Series D Bonds.
- 7. The Authority refunded the 1997 Series E Bonds with a portion of the proceeds of the 1998 Series G Bonds.
- 8. The Authority refunded the 1998 Series B Bonds and the 1998 Series F Bonds with a portion of the proceeds of the 1999 Series D Bonds.

Bond Redemptions and Purchases

The following table sets forth as of March 31, 2006 for each Series of Bonds,[†] the amount redeemed or purchased (other than scheduled serial or sinking fund redemptions) and the source of funds used for such redemption or purchase. For a description of the circumstances under which Offered Bonds may be called for redemption, see "THE OFFERED BONDS –Redemption." For information regarding the date of issuance and the amount outstanding as of March 31, 2006, for each Series of Bonds, see the under the caption "Bonds Issued under the Program" in this Appendix.

| | | Source of Funds | | |
|------------------------------|---------------------|-------------------------|-----------------|--------------|
| | Principal Amount of | Bond Proceeds | Mortgago Loon | |
| | Bonds Redeemed | not used to Purchase | Mortgage Loan | Ewasas |
| Comica | | | Prepayments and | Excess |
| <u>Series</u> | or Purchased | Mortgage Loans | Repayments | Revenues |
| 1994 Subseries A-1 (non-AMT) | \$ 26,665,000 | \$ 60,000 | 23,055,000 | \$ 3,550,000 |
| 1994 Subseries A-2 (AMT) | 28,000,000 | 54,415 | 27,890,585 | 55,000 |
| 1994 Series B (AMT) | 38,255,000 | 11,071,476 | 26,588,524 | 595,000 |
| 1994 Subseries C-2 (AMT) | 2,200,000 | 0 | 2,200,000 | 0 |
| 1995 Subseries A-1 (non-AMT) | 16,545,000 | 10,000 | 16,535,000 | 0 |
| 1995 Subseries A-2 (AMT) | 20,650,000 | 7,566 | 20,577,434 | 65,000 |
| 1995 Subseries B-1 (non-AMT) | 8,290,000 | 0 | 8,290,000 | 0 |
| 1995 Subseries B-2 (AMT) | 26,850,000 | 0 | 26,849,824 | 176 |
| 1995 Subseries B-3 (Taxable) | 12,040,000 | 0 | 10,568,775 | 1,471,225 |
| 1995 Subseries C-1 (non-AMT) | 7,240,000 | 0 | 7,240,000 | 0 |
| 1995 Subseries C-2 (AMT) | 6,420,000 | 0 | 6,400,000 | 20,000 |
| 1995 Subseries D-1 (non-AMT) | 8,170,000 | 0 | 8,170,000 | 0 |
| 1995 Subseries D-2 (AMT) | 38,435,000 | 0 | 31,910,000 | 6,525,000 |
| 1995 Subseries E-2 (AMT) | 8,000,000 | 0 | 8,000,000 | 0 |
| 1996 Subseries A-1 (non-AMT) | 23,870,000 | 0 | 23,870,000 | 0 |
| 1996 Subseries A-2 (AMT) | 22,460,000 | 0 | 22,401,141 | 58,859 |
| 1996 Series B (AMT) | 40,000,000 | 0 | 39,924,415 | 75,585 |
| 1996 Subseries C-1 (AMT) | 21,000,000 | 0 | 18,185,000 | 2,815,000 |
| 1996 Subseries C-2 (Taxable) | 4,945,000 | 0 | 4,905,000 | 40,000 |
| 1996 Subseries E-1 (non-AMT) | 5,960,000 | 0 | 5,660,000 | 300,000 |
| 1996 Subseries E-2 (AMT) | 14,835,000 | 0 | 14,835,000 | 0 |
| 1996 Subseries E-3 (Taxable) | 11,250,000 | 0 | 11,210,000 | 40,000 |
| 1996 Subseries F-1 (non-AMT) | 3,410,000 | 0 | 3,410,000 | 0 |
| 1996 Subseries F-2 (AMT) | 15,430,000 | 0 | 15,430,000 | 0 |
| 1997 Subseries A-1 (non-AMT) | 8,515,000 | 0 | 4,640,000 | 3,875,000 |
| 1997 Subseries A-2 (AMT) | 24,095,000 | 0 | 24,095,000 | 0 |
| 1997 Subseries A-3 (Taxable) | 4,990,000 | 0 | 4,990,000 | 0 |
| 1997 Subseries B-1 (non-AMT) | 0 | 0 | 0 | 0 |
| 1997 Subseries B-2 (AMT) | 14,310,000 | 0 | 14,310,000 | 0 |
| 1997 Subseries B-1 (non-AMT) | 0 | 0 | 0 | 0 |
| 1997 Subseries B-2 (AMT) | 10,755,000 | 0 | 10,755,000 | 0 |
| 1997 Subseries C-1 (non-AMT) | 9,490,000 | 0 | 9,490,000 | 0 |
| 1997 Subseries C-2 (non-AMT) | 21,970,000 | 0 | 21,970,000 | 0 |
| 1997 Subseries C-3 (AMT) | 16,270,000 | 0 | 16,270,000 | 0 |
| 1997 Subseries C-4 (AMT) | 715,000 | 0 | 715,000 | 0 |
| 1997 Subseries C-5 (Taxable) | 19,965,000 | 0 | 19,915,000 | 50,000 |
| 1997 Subseries D-1 (non-AMT) | 0 | 0 | 9.075.000 | 0 |
| 1997 Subseries D-2 (AMT) | 8,075,000 | 0 | 8,075,000 | 0 |
| 1997 Subseries D-3 (Taxable) | 3,830,000 | 0 | 3,830,000 | 0 |
| 1998 Series A (Taxable) | 14,605,000 | 0 | 14,605,000 | 0 |
| 1998 Series C (Taxable) | 15,720,000 | 0 | 15,720,000 | 0 |
| 1998 Subseries D-1 (non-AMT) | 0 | 0 | 12 245 000 | 0 |
| 1998 Subseries D-2 (AMT) | 13,245,000 | 0 | 13,245,000 | 0 |
| 1998 Subseries D-1 (non-AMT) | 7.465.000 | 0 | 7.465.000 | 0 |
| 1998 Subseries D-2 (AMT) | 7,465,000 | 0 | 7,465,000 | 0 |
| 1998 Subseries D-1 (non-AMT) | 855,000 | 0 | 855,000 | 0 |
| 1998 Subseries D-2 (AMT) | 6,470,000 | 0 | 6,470,000 | 0 |
| 1998 Subseries D-3 (AMT) | 16,995,000 | 0 | 16,995,000 | 0 |

| | <u></u> | Source of Funds | | |
|---|-------------------------|----------------------|-------------------------|----------------------|
| | Principal | Bond Proceeds | | |
| | Amount of | not used to | Mortgage Loan | |
| | Bonds Redeemed | Purchase | Prepayments and | Excess |
| <u>Series</u> | or Purchased | Mortgage Loans | Repayments | Revenues |
| 1998 Series E (Taxable) | 11,100,000 | \$ 0 | 11,100,000 | \$ 0 |
| 1998 Subseries G-1 (non-AMT) | 0 | 0 | 0 | 0 |
| 1998 Subseries G-2 (AMT) | 14,340,000 | 0 | 14,340,000 | 0 |
| 1999 Subseries A-1 (non-AMT) | 3,820,000 | 0 | 3,820,000 | 0 |
| 1999 Subseries A-2 (AMT) | 19,385,000 | 0 | 19,385,000 | 0 |
| 1999 Subseries B-1 (non-AMT) | 4,315,000 10,245,000 | 0 | 4,315,000 10,245,000 | 0 |
| 1999 Subseries B-2 (AMT) 1999 Series C (Taxable) | 4,840,000 | 0 | 4,840,000 | 0 |
| 1999 Subseries D-1 (non-AMT) | 0 | 0 | 0 | 0 |
| 1999 Subseries D-2 (AMT) | 16,420,000 | 0 | 16,420,000 | 0 |
| 1999 Subseries D-3 (Taxable) | 18,470,000 | 0 | 18,470,000 | 0 |
| 1999 Subseries E-1 (non-AMT) | 8,485,000 | 0 | 8,485,000 | 0 |
| 1999 Subseries E-2 (AMT) | 13,655,000 | 0 | 13,655,000 | 0 |
| 1999 Series F (Taxable) | 10,395,000 | 0 | 10,395,000 | 0 |
| 1999 Subseries G-1 (non-AMT) | 3,400,000 | 0 | 3,400,000 | 0 |
| 1999 Subseries G-2 (AMT) 2000 Series A (Taxable) | 12,150,000 5,175,000 | 0 | 12,150,000 5,175,000 | 0 |
| 2000 Series A (Taxable) 2000 Subseries B-1 (non-AMT) | 2,860,000 | 0 | 2,860,000 | 0 |
| 2000 Subseries B-2 (AMT) | 10,745,000 | 0 | 10,745,000 | 0 |
| 2000 Subseries C-1 (non-AMT) | 6,375,000 | 0 | 6,375,000 | 0 |
| 2000 Subseries C-2 (AMT) | 6,265,000 | 0 | 6,265,000 | 0 |
| 2000 Subseries C-3 (AMT) | 10,000,000 | 0 | 10,000,000 | 0 |
| 2000 Subseries C-4 (Taxable) | 3,440,000 | 0 | 3,440,000 | 0 |
| 2000 Subseries D-1 (non-AMT) | 2,150,000 | 0 | 2,150,000 | 0 |
| 2000 Subseries D-2 (AMT) | 9,315,000 | 0 | 9,315,000 | 0 |
| 2000 Subseries D-3 (non-AMT) | 3,320,000 20,245,000 | 0 | 3,320,000 20,245,000 | 0 |
| 2000 Subseries D-4 (AMT) 2000 Subseries E-1 (non-AMT) | 3,380,000 | 0 | 3,380,000 | 0 |
| 2000 Subseries E-2 (AMT) | 2,745,000 | 0 | 2,745,000 | 0 |
| 2000 Subseries E-3 (non-AMT) | 2,785,000 | 0 | 2,785,000 | 0 |
| 2000 Subseries E-4 (AMT) | 16,375,000 | 0 | 16,375,000 | 0 |
| 2000 Series F (Taxable) | 4,935,000 | 0 | 4,935,000 | 0 |
| 2001 Subseries A-1 (non-AMT) | 0 | 0 | 0 | 0 |
| 2001 Subseries A-2 (AMT) | 5,650,000 | 0 | 5,650,000 | 0 |
| 2001 Subseries A-3 (AMT) | 4,330,000 | 0 | 4,330,000 4,925,000 | 0 |
| 2001 Series B (Taxable) 2001 Subseries C-1 (non-AMT) | 4,925,000 0 | 0 | 4,923,000 | 0 |
| 2001 Subseries C-2 (AMT) | 4,800,000 | 0 | 4,800,000 | 0 |
| 2001 Subseries C-3 (non-AMT) | 6,125,000 | 0 | 6,125,000 | 0 |
| 2001 Subseries C-4 (AMT) | 2,625,000 | 0 | 2,625,000 | 0 |
| 2001 Series D (Taxable) | 3,465,000 | 0 | 3,260,000 | 205,000 |
| 2001 Subseries E-1 (non-AMT) | 0 | 0 | 0 | 0 |
| 2001 Subseries E-2 (AMT) | 13,770,000 | 0 | 13,770,000 | 0 |
| 2001 Subseries E-3 (AMT) | 7,990,000 | 0 | 7,990,000 | 0 |
| 2001 Series F (Taxable) 2002 Subseries A-1 (non-AMT) | 0 | 0 | $0 \\ 0$ | 0 |
| 2002 Subseries A-1 (Ilon-Alvi1) 2002 Subseries A-2 (AMT) | 3,635,000 | 0 | 3,635,000 | 0 |
| 2002 Subseries B (Taxable) | 0 | 0 | 0 | 0 |
| 2002 Subseries C-1 (non-AMT) | 0 | 0 | 0 | 0 |
| 2002 Subseries C-2 (AMT) | 6,165,000 | 0 | 6,165,000 | 0 |
| 2003 Subseries B-1 (non-AMT) | 0 | 0 | 0 | 0 |
| 2003 Subseries B-2 (AMT) | 2,730,000 | 0 | 2,730,000 | 0 |
| 2004 Subseries A-1 (non-AMT) | 1 250 000 | 0 | 1 250 000 | 0 |
| 2004 Subseries A-2 (AMT) | 1,350,000 | 0 | 1,350,000 | 0 |
| 2004 Subseries A-3 AMT) | 0 | 0 | 0 | 0 |
| 2005 Subseries A-1 (non-AMT) 2005 Subseries A-2 (AMT) | 110,000 | 0 | 110,000 | 0 |
| 2005 Subseries A-2 (AMT) 2005 Subseries A-3 (AMT) | 0 | 0 | 0 | 0 |
| 2005 Subseries C-1 (non-AMT) | 0 | 0 | 0 | 0 |
| 2005 Subseries C-2 (AMT) | 0 | 0 | 0 | 0 |
| TOTAL | <u>\$ 958,055,000</u> | <u>\$ 11,203,457</u> | <u>\$ 927,110,698</u> | <u>\$ 19,740,845</u> |
| | | | | |

[†] This table excludes information regarding the redemption or purchase of Series of Bonds that were purchased or redeemed as Convertible Option Bonds or Notes.

Mortgage Loan Interest Rate Information

Set forth in the following table is certain information regarding the interest rates borne by Mortgage Loans held (including Transferred Mortgage Loans), but excluding Contributed Mortgage Loans, under the Program as of April 30, 2006, except that the information regarding the principal amount of Mortgage Loans outstanding is as of April 30, 2006. The information below under the heading "Range of Mortgage Loan Interest Rates" includes the interest rates on Mortgage Loans purchased by the Authority under its various below market single-family home loan programs for certain low income borrowers and targeted areas.

| | Total Principal | | | |
|--------------------------------|--------------------------|-------------------------|---------------------------------|---------------------------------|
| | Amount of | Principal Amount of | Range of Original | Weighted Average of |
| | Mortgage Loans | Mortgage Loans | Mortgage Loan | Original Mortgage Loan |
| Carias | Purchased | Outstanding | Interest Rates (%) ¹ | Interest Rates (%) ² |
| <u>Series</u> | Fulchased | Outstanding | interest Kates (76) | interest Rates (76) |
| 1994 Series A | \$54,673,617 | \$3,871,370 | 6.990 - 8.125 | 7.61 |
| 1994 Series B | 26,676,995 | 1,520,190 | 7.690 - 8.160 | 8.13 |
| 1995 Series A | 36,611,055 | 2,142,345 | 6.750 - 8.375 | 7.98 |
| 1995 Series B/ | | | | |
| 1994 Series C-2 | 49,591,810 | 4,269,133 | 5.000 - 8.375 | 7.75 |
| 1995 Series C | 17,845,176 | 2,064,951 | 5.000 - 8.500 | 7.37 |
| 1995 Series D | 46,651,534 | 4,803,054 | 6.540 - 8.750 | 7.39 |
| 1995 Series E | 7,693,341 | 875,307 | 6.000 - 7.760 | 7.31 |
| 1996 Series A | 47,493,061 ³ | 3,400,890 ³ | 6.000 - 8.200 | 7.44 |
| 1996 Series B | 38,301,867 | 2,868,690 | 6.000 - 8.600 | 7.83 |
| 1996 Series C | 24,314,471 | 1,678,365 | 6.000 - 8.625 | 7.82 |
| 1996 Series E | 34,689,987 | 2,656,024 | 3.000 - 8.250 | 7.56 |
| 1997 Series A | 43,392,765 | 4,157,380 | 5.000 - 8.500 | 7.50 |
| 1997 Series C | 75,448,072 ³ | 12,672,508 ³ | 3.000 - 9.750 | 6.90 |
| 1997 Series D | 24,323,598 | 4,931,260 | 4.000 - 7.510 | 6.51 |
| 1996 Series F | 29,867,020 | 4,480,350 | 3.000 - 8.000 | 6.72 6.68 |
| 1997 Series B 1998 Series A | 56,628,076 19,248,832 | 10,594,755 3,453,439 | 4.000 - 8.550 4.000 - 7.350 | 6.66 |
| 1998 Series C | 15,639,587 | 2,913,456 | 5.000 - 8.550 | 6.70 |
| 1998 Series D | 94,196,824 | 24,603,234 | 3.000 - 8.550 | 6.38 |
| 1998 Series E | 18,391,655 | 4,279,366 | 3.000 - 8.550 | 6.58 |
| 1998 Series G | 30,747,435 | 5,453,054 | 3.000 - 8.240 | 6.68 |
| 1999 Series A | 24,607,270 | 5,019,040 | 5.000 - 8.500 | 7.02 |
| 1999 Series B | 16,311,676 | 3,055,785 | 4.375 - 8.800 | 7.05 |
| 1999 Series C | 4,520,125 | 1,305,314 | 3.000 - 8.300 | 6.22 |
| 1999 Series D | 55,771,261 | 8,410,211 | 5.000 - 8.550 | 7.02 |
| 1999 Series F | 10,087,379 | 5,525,413 | 3.000 - 4.250 | 4.02 |
| 2000 Series A | 4,878,257 | 2,423,323 | 3.000 - 8.300 | 4.79 |
| 1999 Series E | 23,170,746 | 4,941,490 | 3.000 - 8.800 | 6.84 |
| 1999 Series G | 18,165,206 | 3,832,848 | 5.000 - 8.800 | 7.00 |
| 2000 Series C | 30,016,628 4 | 4,989,729 4 | 3.000 - 8.800 | 7.45 |
| 2000 Series D | 46,304,890 ³ | 13,210,954 ³ | 5.000 - 8.400 | 6.76 |
| 2000 Series B | 15,112,766 | 3,419,733 | 5.000 - 8.550 | 6.95 |
| 2000 Series E | 30,313,334 ³ | 10,180,539 ³ | 5.000 - 8.550 | 6.82 |
| 2000 Series F | 4,298,202 | 1,716,904 | 5.000 - 8.550 | 6.17 |
| 2001 Series A | 39,924,555 ³ | 11,698,895 ³ | 5.000 - 8.550 | 6.68 |
| 2001 Series B | 4,577,495 | 1,469,380 | 5.000 - 7.590 | 6.31 |
| 2001 Series C | 45,649,571 ³ | 15,839,143 ³ | 3.000 - 8.210 | 6.68 |
| 2001 Series D | 7,210,626 | 2,918,245 | 3.000 - 7.240 | 6.15 |
| 2001 Series E | 52,746,375 ³ | 16,867,164 ³ | 3.000 - 8.100 | 6.75 |
| 2001 Series F | 9,191,942 | 3,304,567 | 3.000 - 7.240 | 6.40 |
| 2002 Series A | 37,097,849 | 19,139,204 | 4.875 - 7.240 | 6.05 |
| 2002 Series B | 9,559,069 | 4,931,724 | 4.875 - 7.240 | 6.05 |
| 2002 Series C | 47,190,429 | 25,892,956 | 3.000 - 6.750 | 6.08 |
| 2003 Series B | 49,106,146 | 36,592,703 | 3.000 - 7.000 | 5.47 |
| 2004 Series A | 49,447,580 | 40,425,033 | 3.000 - 6.250 | 5.37 |
| 2004 Series C | 78,604,124 | 71,008,496 | 3.000 - 6.150 | 5.51 |
| 2005 Series A | 73,919,359 | 70,594,166 | 3.000 - 6.200 | 5.49 |
| 2005 Series C | 97,860,112 | 97,289,299 | 3.000 - 6.400 | 5.51 |
| 2006 Series AB | 33,246,344 | 33,171,624 | 4.250 - 6.400 | 5.80 |
| TOTAL | <u>\$1,711,316,094</u> | <u>\$626,863,004</u> | | |

^{1.} Excludes interest rates on Second Mortgage Loans, all of which are interest free.

^{2.} These interest rates do not reflect the Authority's allocation of interest among Series of Bonds for Mortgage Loans acquired with proceeds of more than one Series.

^{3.} Includes Transferred Mortgage Loans.

^{4.} Includes a small portion of excess Transferred Mortgage Loans.

Ten-Year Rule[†]

Currently, under the Code, subject to a \$250,000 *de minimis* exception, repayments and prepayments of principal received more than ten years after the date of issuance of certain qualified mortgage bonds (or, to the extent bonds are treated as refunding bonds, directly or through a series of refundings, the respective dates of issuance of the original bonds) may not be used to make additional mortgage loans but must be used to retire or redeem bonds (the "Ten-Year Rule"). Portions of regularly scheduled payments of principal, prepayments of principal and other Recoveries of Principal received with respect to the Series of Bonds listed below are, or will be, subject to the limitations of the Ten-Year Rule. The portions of those payments, prepayments and other Recoveries of Principal subject to the Ten-Year Rule increase over time until they reach 100%. The dates that all of those payments, prepayments and other Recoveries of Principal of listed Series of Bonds become (or became) subject to the Ten-Year Rule are listed below. The dates are for general reference only and may be modified upon review by the Authority and to the extent permitted or required by the Code. Certain Subseries or maturities of Bonds within a Subseries may be 100 percent subject to the Ten-Year Rule at an earlier date.

| Series | Data 1009/ Subject |
|--|-----------------------------------|
| of Bonds | Date 100% Subject to 10-Year Rule |
| | |
| 1994 Series A | 8/30/04 |
| 1994 Series B 1994 Series C-2 | 12/13/04 11/14/04 |
| 1994 Series C-2 1995 Series A | 3/8/05 |
| 1995 Subseries B-1 & B-2 | 11/14/04 |
| 1995 Series C | 7/30/01 |
| 1995 Series D | 9/28/05 |
| 1995 Series E | 12/21/05 |
| 1996 Series A | 12/21/05 |
| 1996 Series B | 6/12/06 |
| 1996 Subseries C-1 | 9/3/06 |
| 1996 Subseries E-1 & E-2 | 12/21/05 |
| 1996 Series F | 12/19/06 |
| 1997 Subseries A-1 & A-2 | 4/8/07 |
| 1997 Series B | 7/7/07 |
| 1997 Subseries C-1 & C-3 | 8/21/07 |
| 1997 Subseries C-2 & C-4 | 11/4/97 |
| 1997 Subseries D-1 & D-2 | 12/19/06 |
| 1998 Subseries D-1 & D-2 | 7/7/07 |
| 1998 Subseries D-3 | 7/7/07 |
| 1998 Series G | 12/17/08 |
| 1999 Subseries D-1 & D-2 | 7/29/09 |
| 1999 Series E | 7/07/07 |
| 1999 Series G | 10/27/09 |
| 2000 Subseries B-1 & B-2 2000 Subseries C-1 & C-2 | 1/26/10 |
| 2000 Subseries C-1 & C-2 2000 Subseries C-3 | 6/7/00 6/7/10 |
| 2000 Subseries C-3 2000 Subseries D-1 & D-2 | 7/26/00 |
| 2000 Subseries D-1 & D-2 2000 Subseries D-3 & D-4 | 7/26/10 |
| 2000 Subseries E-1 & E-2 | 10/26/00 |
| 2000 Subseries E-3 & E-4 | 10/26/10 |
| 2001 Subseries A-1 & A-2 | 3/27/11 |
| 2001 Subseries A-3 | 3/27/01 |
| 2001 Subseries C-1 & C-2 | 7/24/11 |
| 2001 Subseries C-3 & C-4 | 7/30/01 |
| 2001 Subseries E-1 & E-2 | 1/23/12 |
| 2001 Subseries E-3 | 1/23/02 |
| 2002 Subseries A-1 & A-2 | 5/2/12 |
| 2002 Subseries C-1 & C-2 | 7/30/12 |
| 2003 Subseries B-1 & B-2 | 9/30/13 |
| 2004 Subseries A-1, A-2 & A-3 | 3/11/13 |
| 2004 Subseries C-1, C-2 & C-3 | 7/13/14 |
| 2005 Subseries A-1, A-2 & A-3 | 3/10/15 |
| 2005 Subseries C-1 & C-2 | 6/29/15 |
| 2006 Subseries A-1 & A-2 | 1/26/16 |
| 2006 Series C | 7/27/16 |
| | |

[†] This table excludes information regarding Bonds outstanding as Convertible Option Bonds or Notes.

Mortgage Pool Insurers

For each Series of Bonds (other than that portion of a Series of Bonds outstanding as Convertible Option Bonds or Notes), the following table sets forth (i) the initial Mortgage Pool Insurers for Mortgage Loans purchased with their proceeds (or, in the case of Transferred Mortgage Loans, transferred to the Program), (ii) the principal amount of Mortgage Loans subject to the Pool Policy, as of April 30, 2006, (iii) the principal amount of Mortgage Loans outstanding, as of April 30, 2006, (iv) the amount of loss coverage provided by the applicable Pool Policy (inclusive of the Deductible), (v) the amount of the applicable Deductible, and (vi) the claims against the Deductible or the Pool Policy for any Series of Bonds.

| Series of Bonds | Mortgage Pool Insurer | Principal Amount of Mortgage Loans Subject to Pool Policy ^{1, 2} | Principal Amount of Mortgage Loans Outstanding ² | Amount of Loss Coverage ^{1,3} | Amount of Deductible ¹ | Claims Against Deductible or Pool Policy |
|---|-----------------------------|---|---|--|-----------------------------------|--|
| 1994 Series A 4 | Radian | \$ 54,673,617 | \$ 3,871,370 | \$ 1,913,577 | \$ 546,736 | \$130,812 |
| 1994 Series B | GEMICO | 26,676,995 | 1,520,190 | 933,695 | 266,770 | 25,206 |
| 1995 Series A | MGIC | 36,611,055 | 2,142,345 | 1,281,387 | 366,111 | 43,180 |
| 1995 Series B/1994 Series C-2 | GEMICO | 49,591,810 | 4,269,133 | 1,735,713 | 495,918 | 146,324 |
| 1995 Series D | UGI | 45,258,846 | 4,784,815 | 1,584,060 | 452,588 | 55,267 |
| 1996 Series A ⁵ | UGI | 44,495,296 | 3,059,399 | 1,557,335 | 444,953 | 80,412 |
| 1996 Series B | UGI | 37,302,287 | 2,722,760 | 1,305,580 | 373,023 | 78,152 |
| 1996 Series C | MGIC | 23,546,294 | 1,510,519 | 824,120 | 235,463 | 96,114 |
| 1996 Series E ⁶ | MGIC | 34,121,329 | 2,591,818 | 1,194,247 | 341,213 | 63,945 |
| 1995 Series E | MGIC | 6,194,702 | 685,901 | 216,815 | 61,947 | 0 |
| 1995 Series C | MGIC | 16,125,850 | 1,857,637 | 564,405 | 161,259 | 0 |
| 1995 Series D/1996 Series A | UGI | 2,785,375 | 36,478 | 97,488 | 27,854 | 563 |
| 1997 Series A ⁷ | MGIC | 41,079,689 | 3,769,467 | 1,437,789 | 410,797 | 86,287 |
| 1997 Series C ⁵ | GEMICO | 66,832,678 | 7,904,943 | 2,339,144 | n/a | 31,761 |
| 1997 Series D/1995 Series C | GEMICO | 17,193,258 | 2,073,136 | 601,764 | n/a | 48,979 |
| 1996 Series F | GEMICO | 28,567,457 | 4,272,781 | 999,861 | n/a | 36,566 |
| 1997 Series D | GEMICO | 5,131,557 | 1,077,264 | 179,604 | n/a | 9,581 |
| 1998 Series A/1997 Series B | 8 | 33,007,009 | 6,636,980 | 1,155,245 | n/a | 101,588 |
| 1998 Series A/1997 Series B/1995 Series E | GEMICO | 14,986,393 | 1,894,067 | 524,524 | n/a | 16,954 |
| 1998 Series C/1997 Series B/1996 Series A | 9 | 16,050,768 | 3,232,524 | 561,777 | n/a | 27,726 |
| 1998 Series C/1997 Series B | 9 | 29,366,250 | 5,551,786 | 1,027,819 | n/a | 57,775 |
| 1998 Series E/1998 Series D/1996 Series B | 9 | 9,995,799 | 1,459,296 | 349,853 | n/a | 10,795 |
| 1998 Series E/1998 Series D | 9 | 40,793,318 | 10,256,432 | 1,427,766 | n/a | 42,380 |
| 1998 Series G | 9 | 23,083,603 | 3,991,286 | 807,926 | n/a | 5,306 |
| 1998 Series D/1996 Series C | 9 | 7,681,776 | 1,678,467 | 268,862 | n/a | 13,565 |
| 1998 Series D | 9 | 10,677,386 | 2,765,671 | 373,709 | n/a | 0 |
| 1998 Series G/1996 Series E | 9 | 5,686,579 | 642,056 | 199,030 | n/a | 3,844 |
| 1999 Series C/1998 Series D | 9 | 33,723,175 | 10,333,247 | 1,180,311 | n/a | 58,168 |
| 1999 Series C/1998 Series D/1996 Series F | 9 | 12,995,631 | 2,075,686 | 454,847 | n/a | 31,743 |
| 1999 Series D | 9 | 22,373,734 | 3,113,264 | 783,081 | n/a | 77,825 |
| 1999 Series D/1997 Series A | 9 | 23,130,755 | 3,879,125 | 809,576 | n/a | 37,880 |

| Series of Bonds 1999 Series D/1997 Series B/1998 Series C | Mortgage Pool <u>Insurer</u> | Principal Amount of Mortgage Loans Subject to Pool Policy ^{1, 2} | Principal Amount of Mortgage Loans Outstanding ² | Amount of Loss Coverage ^{1,3} | Amount of Deductible | Claims Against Deductible or Pool Policy |
|--|------------------------------------|---|---|--|----------------------|--|
| | 9 | 12,097,913 | 1,589,516 | 423,427 | n/a | 18,130 |
| 1999 Series F/1997 Series D | 9 | 6,759,092 | 3,614,270 | 236,568 | n/a | 5,226 |
| 1999 Series F/1997 Series C | 9 | 15,661,791 | 8,666,883 | 548,163 | n/a | 11,823 |
| 2000 Series A/1998 Series D/1999 Series C | 9 | 9,187,098 | 4,563,783 | 321,548 | n/a | 3,319 |
| 1999 Series A | | 24,607,270 | 5,019,040 | 861,254 | n/a | 31,674 |
| 1999 Series B | 9 | 16,311,676 | 3,055,785 | 570,909 | n/a | 27,634 |
| 1999 Series E/2000 Series C-3 ⁵ | 9 | 43,778,169 | 8,298,213 | 1,532,236 | n/a | 55,794 |
| 2000 Series C-4/1999 Series D | 9 | 7,037,129 | 1,560,735 | 246,300 | n/a | 2,716 |
| 2000 Series C-3 | 9 | 4,063,801 | 447,441 | 142,233 | n/a | 0 |
| 1999 Series G | 9 | 11,465,741 | 2,058,709 | 401,301 | n/a | 0 |
| 2000 Series D-3 and D-4/1998 Series G 5 | 10 | 38,978,268 | 8,839,179 | 1,364,239 | n/a | 59,755 |
| 2000 Series D-4 | 10 | 9,872,533 | 5,255,693 | 345,539 | n/a | 2,755 |
| 2000 Series B | 10 | 15,112,766 | 3,419,733 | 528,947 | n/a | 31,739 |
| 2000 Series E/2000 Series F 5 | 10 | 34,611,535 | 11,897,442 | 1,211,404 | n/a | 5,776 |
| 1999 Series G | 10 | 6,699,465 | 1,774,139 | 234,481 | n/a | 4,965 |
| 2001 Series A-1 and A-2/2001 Series B 5 | 10 | 44,502,049 | 13,168,275 | 1,557,572 | n/a | 24,309 |
| 2001 Series C/2001 Series D 5 | 10 | 52,860,197 | 18,757,389 | 1,850,107 | n/a | 40,207 |
| 2001 Series E/2001 Series F 5 | 10 | 61,938,317 | 20,171,732 | 2,167,841 | n/a | 2,157 |
| 2002 Series A/2002 Series B | 10 | 46,656,919 | 24,070,927 | 1,632,992 | n/a | 7,057 |
| 2002 Series C-2 | 10 | 47,190,429 | 25,892,956 | 1,651,665 | n/a | 33,154 |
| 2003 Series B | 10 | 49,106,146 | 36,592,703 | 1,718,715 | n/a | 0 |
| 2004 Series A | 11 | 49,447,580 | 40,425,033 | 1,730,665 | n/a | 0 |
| 2004 Series C | 11 | 78,604,124 | 71,008,496 | 2,751,144 | n/a | 0 |
| 2005 Series A | 11 | 73,919,359 | 70,594,166 | 2,587,178 | n/a | 0 |
| 2005 Series C | 11 | 97,860,112 | 97,289,299 | 3,425,107 | n/a | 0 |
| 2006 Series A1 and A2/2006 Series B | 11 | 33,246,344 | 33,171,624 | 1,163,622 | n/a | 0 |
| Resolution Total | | <u>\$1,711,316,094</u> | <u>\$626,863,004</u> | <u>\$59,896,063</u> | <u>\$4,184,631</u> | <u>\$1,786,889</u> |

^{1.} Amounts shown under these columns are based on the original principal amount of Mortgage Loans purchased as of the referenced date. Mortgage Loans in the amount of \$76,237,225 are insured by USDA and MGIC.

Additional information regarding Radian may be obtained from Radian Guaranty, Inc., 1601 Market Street, Philadelphia, PA 19103. Additional information regarding GEMICO may be obtained from General Electric Mortgage Insurance Corporation, 6601 Six Forks Road, Raleigh, NC 27615. Additional information regarding MGIC may be obtained from Mortgage Guaranty Insurance Corporation, P.O. Box 488, Milwaukee, WI 53201. Additional information regarding UGI may be obtained from United Guaranty Residential Insurance Company, 230 North Elm Street, Greensboro, NC 27420. Additional information regarding PMI may be obtained from PMI Mortgage Insurance Company, 601 Montgomery Street, San Francisco, CA 94111. Additional information regarding FHA may be obtained from US Department of Housing and Urban Development, 451 7th Street SW, Washington, DC 20410. Additional information regarding RMIC may be obtained from Republic Mortgage Insurance Company, 190 Oak Plaza Boulevard, Winston-Salem, NC 27105.

^{2.} Amounts shown under this column include Second Mortgage Loans that are not subject to a Pool Policy.

Inclusive of the Deductible.

^{4.} Commonwealth Mortgage Insurance Company and Amerin Guaranty merged to form Radian Guaranty, Inc. on June 9, 1999.

^{5.} Includes Transferred Mortgage Loans.

^{6.} Includes \$134,294 principal amount of Mortgage Loans of this Series insured by GEMICO.

^{7.} Includes \$87,604 principal amount of Mortgage Loans of this Series insured by FHA and not subject to a Pool Policy.

^{8.} The Mortgage Pool Insurer(s) for these Mortgage Loans will be one or more of MGIC or GEMICO.

^{9.} The Mortgage Pool Insurer(s) for these Mortgage Loans will be one or more of MGIC, UGI or PMI.

^{10.} The Mortgage Pool Insurer(s) for these Mortgage Loans will be one or more of MGIC, UGI or Radian.

^{11.} The Mortgage Pool Insurer(s) for these Mortgage Loans will be one or more of MGIC, UGI, Radian or RMIC.

Delinquency Information

Certain information regarding payment delinquencies as of April 30, 2006 with respect to Mortgage Loans purchased under the Program, including Transferred Loans is summarized in the following table. The information is based upon the April 30, 2006, reports from the Servicers.

| Number of | Mortgage Loans | Two Payment Delinquencies | Three or more Payment Delinquencies ¹ | In <u>Foreclosure</u> | In <u>Bankruptcy</u> |
|---|----------------|---------------------------|--|--------------------------|-------------------------|
| Mortgage Loans | 8,961 | 72 | 83 | 83 | 40 |
| Principal Amount | \$661,063,000 | \$5,313,583 | \$5,997,989 | \$2,444,554 | \$2,946,069 |
| Percentage of Total Number of Mortgage Loans | 100% | 0.80% | 0.93% | 0.45% | 0.44% |
| Percentage of Total Principal Amount of Mortgage Loans | 100% | 0.80% | 0.90% | 0.34% | 0.45% |

^{1.} In addition, as of April 30, 2006, there were 24 real estate owned properties representing \$1,299,669 in total principal amount awaiting sale, and 52 Mortgage Loans representing \$2,939,094 in total principal amount that were awaiting final insurance settlement.

Primary Mortgage Insurers under the Program

Certain information regarding the primary mortgage insurance coverage for Mortgage Loans outstanding under the Program, excluding Transferred Loans, as of April 30, 2006, is summarized in the following table:

| Primary Mortgage <u>Insurance Provider</u> | Original Principal Amount of Mortgage Loans Covered | Percentage of Mortgage Loans Covered |
|---|---|---|
| Radian Guaranty, Inc.† | \$59,026,712 | 8.44% |
| General Electric Mortgage Insurance Corporation | 22,935,957 | 3.28 |
| Mortgage Guaranty Insurance Corporation | 231,454,242 | 33.10 |
| Republic Mortgage Insurance Co. | 21,432,791 | 3.06 |
| United Guaranty Residential Insurance Company | 152,882,972 | 21.86 |
| Guaranteed Rural Housing Loan Program | 58,239,751 | 8.33 |
| TRIAD Guaranty Insurance Corporation | 23,750 | < 0.01 |
| Federal Housing Administration | 1,149,903 | 0.16 |
| PMI Mortgage Insurance Company | 18,760,795 | 2.68 |
| Mortgage Loans not requiring primary mortgage insurance | 133,384,731 | 19.07 |
| TOTAL | <u>\$ 699,291,604</u> †† | <u>100.00 %</u> †† |

[†] Commonwealth Mortgage Insurance Company and Amerin Guaranty merged to form Radian Guaranty, Inc. on June 9, 1999.

^{††} Rounding

Summary of Investment Obligations

The following table sets forth for each Series of Outstanding Bonds the name of the counterparties to the respective collateralized demand repurchase agreements or, in the case of Investment Obligations other than collateralized demand repurchase agreements, the nature of the investment, in which funds in the various Series Program Accounts, Reserve Fund and Revenue Fund are invested, the maturity date and the interest rate applicable to that Investment Obligation.

| | Series | | | | | | | | |
|------------------------------------|------------------|----------|----------|--------------------|---------------|----------|-----------|---------------|----------|
| | Program | Maturity | Interest | Reserve | | Interest | Revenue | | Interest |
| Series | Account | Date | Rate1 | Fund | Maturity Date | Rate1 | Fund | Maturity Date | Rate1 |
| 1996 Series A | Closed | Dute | rute | BLB | 08/01/27 | 6.20 | JPM | 08/01/27 | 5.85 |
| 1996 Series C/ | Closed | | | BLB | 00/01/2/ | 0.20 | 31 141 | 00/01/2/ | 5.65 |
| 1995 Series C ² | Closed | | | BLB | 08/01/28 | 6.50 | WLB | 08/01/28 | 5.875 |
| 1996 Series E/ | 0.100.00 | | | DLD | 00/01/20 | 0.50 | ,,,,,,, | 00,01,20 | 0.070 |
| 1995 Series E ³ | Closed | | | BLB | 02/01/28 | 6.125 | WLB | 02/01/28 | 5.88 |
| 1997 Series A | Closed | | | 4 | | | JPM | 08/01/28 | 6.25 |
| 1997 Series C | Closed | | | FNMA | 03/10/16 | 8.20 | WLB | 02/01/29 | 5.78 |
| 1997 Series D/ | | | | | | | | | |
| 1996 Series F 5 | Closed | | | JPM ⁴ | 08/01/28 | 6.00 | WLB | 08/01/28 | 5.62 |
| 1998 Series A/ | | | | | | | | | |
| 1997 Series B 6 | Closed | | | TPF ⁴ | 08/01/28 | 5.25 | WLB | 08/01/28 | 5.31 |
| 1998 Series C/ | | | | | | | | | |
| 1997 Series B 7 | Closed | | | TPF ⁴ | 08/01/28 | 5.25 | WLB | 08/01/29 | 5.00 |
| 1998 Series E/ | | | | | | | | | |
| 1998 Series D 8 | Closed | | | WLB 4 | 08/01/29 | 6.77 | WLB | 08/01/29 | 4.37 |
| 1998 Series G/ | | | | | | | | | |
| 1998 Series D ⁹ | Closed | | | WLB 4 | 08/01/29 | 6.77 | WLB | 08/01/29 | 4.73 |
| 1999 Series C/ | | | | | | | | | |
| 1998 Series D 10 | Closed | | | WLB 4 | 08/01/29 | 5.28 | WLB | 08/01/29 | 5.21 |
| 1999 Series D | Closed | | | WLB 4 | 02/01/30 | 5.86 | WLB | 02/01/30 | 5.77 |
| 2000 Series A/ | | | | | | | | | |
| 1999 Series A/ | | | | | | | | | |
| 1999 Series B 11 | Closed | | | WLB | 08/01/30 | 6.77 | WLB | 08/01/30 | 6.68 |
| 2000 Series C/ | | | | 1 | | | | | |
| 1999 Series E 12 | Closed | | | WLB 4 | 02/01/31 | 6.25 | WLB | 02/01/31 | 6.375 |
| 2000 Series D/ | | | | 1 | | | | | |
| 1999 Series G 13 | Closed | | | WLB 4 | 08/01/31 | 6.375 | WLB | 08/01/31 | 6.25 |
| 2000 Series E & F/ | G1 1 | | | DID 4 | 00/01/01 | 5.20 | DID | 00/01/21 | 5.20 |
| 2000 Series B 14 | Closed | | | BLB ⁴ | 08/01/31 | 5.30 | BLB | 08/01/31 | 5.30 |
| 2001 Series A & B | Closed | | | BLB 4 | 08/01/31 | 5.13 | BLB | 08/01/31 | 5.13 |
| 2001 Series C & D | Closed | | | TPF 4 | 08/01/32 | 5.32 | TPF | 08/01/32 | 5.00 |
| 2001 Series E & F | Closed | | | FNMA ⁴ | 05/15/29 | 6.25 | BLB | 12/01/15 | 4.50 |
| 2002 Series A & B | Closed | | | FHLMC ⁴ | 07/15/32 | 6.25 | BLB 15 | 12/01/15 | 4.30 |
| 2002 Series C 2003 Series B | Closed Closed | | | 4 | | | 15 | | |
| 2003 Series B 2004 Series A | Closed | | | 4 | | | 15 | | |
| 2004 Series A 2004 Series C | Closed | | | 4 | | | 15 | | |
| 2004 Series C 2005 Series A | | | | 4 | | | 15 | | |
| 2005 Series B | Closed | | | 4 | | | 15 | | |
| 2005 Series C | | | | 4 | | | 15 | | |
| 2005 Series C 2006 Series A & B | Closed | | | 4 | | | 15 | | |
| 2006 Series C | AIG | 06/27/07 | 5.25% | 4 | | | 15 | | |
| 2000 Belles C | AIG | 30/2//0/ | 3.43/0 | | | | | | |

1. 2.

3. December 19, 1996.

4.

All or a portion of the Series Reserve Requirement is satisfied, in whole or in part, by amounts on deposit in the Reserve Fund in excess of the Reserve Requirement. This information with respect to the 1996 Series F Bonds pertains to that portion (\$31,000,000 aggregate principal amount) converted to bear interest at a Fixed Rate on December 18, 1997. 5 6.

This information with respect to the 1997 Series B Bonds pertains to that portion (\$29,000,000 aggregate principal amount) converted to bear interest at a Fixed Rate on April 30, 1998.

This information with respect to the 1997 Series B Bonds pertains to that portion (\$31,500,000 aggregate principal amount) converted to bear interest at a Fixed Rate on 1997 Series B Bonds pertains to that portion (\$31,500,000 aggregate principal amount) converted to bear interest at a Fixed Rate on 1997 Series B Bonds pertains to that portion (\$31,500,000 aggregate principal amount) converted to bear interest at a Fixed Rate on 1997 Series B Bonds pertains to that portion (\$31,500,000 aggregate principal amount) converted to bear interest at a Fixed Rate on 1997 Series B Bonds pertains to that portion (\$31,500,000 aggregate principal amount) converted to bear interest at a Fixed Rate on 1997 Series B Bonds pertains to that portion (\$31,500,000 aggregate principal amount) converted to bear interest at a Fixed Rate on 1997 Series B Bonds pertains to that portion (\$31,500,000 aggregate principal amount) converted to bear interest at a Fixed Rate on 1997 Series B Bonds pertains to that portion (\$31,500,000 aggregate principal amount) converted to bear interest at a Fixed Rate on 1997 Series B Bonds pertains to that portion (\$31,500,000 aggregate principal amount) converted to bear interest at a Fixed Rate on 1997 Series B Bonds pertains to that portion (\$31,500,000 aggregate principal amount) converted to bear interest at a Fixed Rate on 1997 Series B Bonds pertains to that portion (\$31,500,000 aggregate principal amount) converted to bear interest at a Fixed Rate on 1997 Series B Bonds pertains to that portion (\$31,500,000 aggregate principal amount) converted to bear interest at a Fixed Rate on 1997 Series B Bonds pertains to that portion (\$31,500,000 aggregate principal amount) converted to bear interest at a Fixed Rate on 1997 Series B Bonds pertains to the 1997 Series B Bonds pertains to the 1997 Series B Bonds pertains to the 7.

June 29, 1998 8. This information with respect to the 1998 Series D Bonds pertains to that portion (\$32,825,000 aggregate principal amount) converted to bear interest at a Fixed Rate on October 7, 1998.

9. This information with respect to the 1998 Series D Bonds pertains to that portion (\$18,500,000 aggregate principal amount) converted to bear interest at a Fixed Rate on

December 17, 1998.
This information with respect to the 1998 Series D Bonds pertains to that portion (\$47,115,000 aggregate principal amount) converted to bear interest at a Fixed Rate on 10. April 29, 1999.
This information with respect to the 1999 Series A Bonds pertains to that portion (\$25,740,000 aggregate principal amount) and with respect to the 1999 Series B Bonds

11. pertains to that portion (\$17,160,000 aggregate principal amount) converted to bear interest at a Fixed Rate on January 26, 2000.

This information with respect to the 1999 Series E Bonds pertains to that portion (\$24,305,000 aggregate principal amount) converted to bear interest at a Fixed Rate on 12.

June 7, 2000. 13. This information with respect to the 1999 Series G Bonds pertains to that portion (\$19,060,000 aggregate principal amount) converted to bear interest at a Fixed Rate on

July 26, 2000.
This information with respect to the 2000 Series B Bonds pertains to that portion (\$15,900,000 aggregate principal amount) converted to bear interest at a Fixed Rate on 14. October 26, 2000.

15. The nature of the investment of moneys in these funds will be determined as moneys become available for investment and reinvestment.

Key: JPM = JP Morgan Chase Bank WLB = WestLB AG BLB = Bayerische Landesbank AIG=AIG Matched Funding Corp. FHLMC = Federal Home Loan Mortgage Corp. FNMA = Fannie Mae TPF = Trinity Plus Funding Company, LLC

These rates of interest are no guarantee of future rates of interest.

This information with respect to the 1995 Series C Bonds pertains to that portion (\$19,000,000 aggregate principal amount) converted to bear interest at a Fixed Rate on September 3, 1996.
This information with respect to the 1995 Series E Bonds pertains to that portion (\$8,000,000 aggregate principal amount) converted to bear interest at a Fixed Rate on



APPENDIX B-2

PROJECTED PERCENTAGES OF INITIAL PRINCIPAL BALANCE OUTSTANDING AND WEIGHTED AVERAGE LIVES OF OFFERED TERM BONDS

Projected Percentages of Initial Principal Balance Outstanding refers to the principal balance of a security that will be outstanding on a specified date expressed as a percentage of the initial principal of such security. Projected weighted average life refers to the average amount of time that is projected to elapse from the date of issuance of a security to the date of projected payment to the investor of each dollar paid in net reduction of principal of such security (assuming no losses). The projected weighted average life of an Offered Term Bond is determined by (a) multiplying each projected reduction, if any, of the Outstanding amount of such Offered Term Bond by the number of years from the date of issuance of such Offered Term Bond to the related Redemption Date or Maturity Date, (b) adding the results and (c) dividing the sum by the initial Outstanding amount of such Offered Term Bond.

The calculation of the projected percentages of initial principal balance outstanding and weighted average lives of the Offered Term Bonds requires the making of certain assumptions, including among others, with respect to the future origination of Mortgage Loans and the future prepayment of the Mortgage Loans (collectively, the "Mortgage Loan Assumptions"). The calculation of the projected weighted average lives of the Offered Term Bonds also requires the making of certain assumptions with respect to the future use by the Authority of its options under the Resolution related to: (a) the selection of Offered Bonds to be redeemed from Net 2006 Series C Bonds Restricted Receipts; (b) the application of 2006 Series C Excess Receipts of Principal_to the redemption of Offered Bonds, the acquisition of additional Mortgage Loans, or the redemption of other Bonds; (c) the application of Recoveries of Principal from Mortgage Loans financed by other Series and Revenues to the redemption of Offered Bonds; and (d) the redemption of all or a portion of the Offered Bonds on or after February 1, 2016 from any source (collectively, the "Authority Option Assumptions").

Set forth in the tables below (the "Tables") are projected percentages of initial principal balance outstanding and weighted average lives for each of the Offered Term Bonds under a number of different scenarios, each such scenario representing a unique combination of Mortgage Loan Assumptions and Authority Option Assumptions, as described below. The actual characteristics and the performance of the Mortgage Loans will differ from the Mortgage Loan Assumptions utilized in constructing the Tables, and the actual use of options under the Resolution by the Authority will differ from the Authority Option Assumptions. Both the Mortgage Loan Assumptions and the Authority Option Assumptions are hypothetical in nature and are provided only to give a general sense of how the weighted average lives for each of the 2006 Series C Term Bonds might behave as such assumptions are varied. For example, since the Authority may change the interest rate it establishes for newly originated Mortgage Loans in response to market conditions, it is not expected that the actual Mortgage Loans will have the same characteristics as represented in the scenarios. It is not expected that the Mortgage Loans will actually consistently prepay in conformance with any of the prepayment assumptions represented in the scenarios. Nor is it expected that the Authority will actually consistently exercise its options under the Resolution in conformance with any of the assumptions

represented in the scenarios. Any difference between such Mortgage Loan Assumptions and the actual characteristics and performance of the Mortgage Loans or between the Authority Option Assumptions and the actual use of such options will cause the actual weighted average lives of the Offered Term Bonds to differ (which difference could be significant) from the projected weighted average lives in the Tables. Accordingly, the Authority makes no representation as to the reasonableness of either the Mortgage Loan Assumptions or the Authority Option Assumptions and makes no representation that the projected average lives set forth in the Tables will reflect the actual course of events.

Mortgage Loan Assumptions.

All of the scenarios represented in the Tables are based on the assumption that Mortgage Loans were or will be originated over the period from August 15, 2006 to February 15, 2007, and will consist of approximately \$122,550,000 of Mortgage Loans bearing an average interest rate of 6.35%, which will amortize on a level payment basis over thirty (30) years.

Prepayments on mortgage loans are commonly projected by reference to a prepayment standard or model. The prepayment model used in the following discussion is The Bond Market Association (formerly the Public Securities Association) prepayment standard or model (the "BMA Prepayment Model"). The BMA Prepayment Model is based on an assumed rate of prepayment each month of the then unpaid principal balance of a mortgage loan. The BMA Prepayment Model assumes that an increasingly large percentage of the mortgage loans prepaying each month for the first thirty (30) months of the life of the mortgage loan and then assumes a constant prepayment rate of six percent (6%) per annum of the unpaid principal balance for the remaining life of the mortgage loans.

Each of the scenarios represented in the Tables is based on an indicated prepayment assumption, in each case expressed as a percentage of the BMA Prepayment Model. As used in the Tables, for example, (a) "0% BMA" assumes no prepayments of the principal of the applicable Mortgage Loans, (b) "50% BMA" assumes the principal of the applicable Mortgage Loans will prepay at a rate one-half times as fast as the prepayment rates for one hundred percent (100%) of the BMA Prepayment Model, (c) "200% BMA" assumes the principal of the applicable Mortgage Loans will prepay at a rate twice as fast as the prepayment rates for one hundred percent (100%) of the BMA Prepayment Model, and so on.

Authority Option Assumptions.

Each of the scenarios represented in the Tables is based on one of two sets of indicated assumptions with respect to the use by the Authority of its rights pursuant to the Optional Special Redemption provisions under the Resolution (see "The 2006 Series C Bonds—Redemption – Optional Special Redemption" herein):

(a) In the case of scenarios labeled "Tax Restricted Principal Receipts Only", it is assumed that the Authority will redeem Offered Bonds from available amounts (subject to the provisions of the Resolution and the notice of redemption required under the Resolution) on each Interest Payment Date commencing August 1, 2007: (i) solely

from Net 2006 Series C Restricted Principal Receipts; and (ii) based on a pro-rata selection from all eligible Outstanding maturities of the Offered Bonds.

(b) In the case of scenarios labeled "All Principal Receipts", it is assumed that the Authority will redeem Offered Bonds from available amounts (subject to the provisions of the Resolution and the notice of redemption required under the Resolution) on each Interest Payment Date commencing August 1, 2007: (i) both from 2006 Series C Restricted Principal Receipts and 2006 Series C Excess Principal Receipts; and (ii) based on a selection from all eligible Outstanding maturities of Offered Bonds in descending order of interest rate (i.e. high-to-low by coupon).

The computation of the weighted average life of each Offered Term Bond under each of the scenarios represented in the Tables is based on one of two sets of indicated assumptions with respect to the use by the Authority of its options pursuant to the Optional Redemption provisions under the Resolution:

- (a) In the case of scenarios labeled "Optional Call Exercised", it is assumed that the Authority will exercise its right to optionally redeem all Outstanding Offered Bonds on February 1, 2016.
- (b) In the case of scenarios labeled "Optional Call Not Exercised", it is assumed that the Authority will not exercise its right to optionally redeem the Offered Bonds.

The Authority Option Assumptions have been selected solely to illustrate the variation in the projected average lives of the Offered Term Bonds in relation to such assumptions. The actual determinations of the Authority with respect to the Offered Bonds will depend upon, among numerous other factors and future circumstances, (a) the interest rates on and redemption provisions of Outstanding Bonds on future dates (including the terms of Bonds to be issued in the future), and (b) the interest rates at which the Authority can originate Mortgage Loans on future dates (and the extent to which such rates exceed the interest rates on the Offered Bonds). The scenarios labeled "Tax Restricted Principal Receipts Only" are generally consistent with the assumption that it is always in the Authority's interest to use 2006 Series C Excess Principal Receipts to redeem Bonds of other Series, even though at some future date interest rates on the Offered Bonds may be higher than interest rates on new Mortgage Loans or other Outstanding Bonds. The scenarios labeled "All Principal Receipts" are generally consistent with the assumption that it is always in the Authority's interest to use 2006 Series C Excess Principal Receipts to redeem Offered Bonds, even though there currently is a significant principal amount of Bonds Outstanding with interest rates that are higher than interest rates on the Offered Bonds. None of the scenarios is consistent with the assumption that it is ever in the Authority's interest to use Recoveries of Principal and Revenues related to other Bonds to redeem the Offered Bonds prior to February 1, 2016, even though at some future date prior to February 1, 2016 interest rates on the Offered Bonds may be higher than interest rates on new Mortgage Loans or other Outstanding Bonds.

The Authority Option Assumptions are not necessarily consistent with the historical approach of the Authority in recycling and selecting its Bonds to be redeemed, and they are not

binding upon or necessarily indicative of future actions of the Authority with respect to the redemption of the Bonds. In exercising these options, the Authority generally considers and compares the economic return from using available funds to: (a) originate additional Mortgage Loans (reflecting the savings in bond financing costs not required), (b) redeem Bonds of other Series, or (c) redeem Offered Bonds. However, the Authority also has varied its redemption strategies and the timing of such redemptions as it has deemed appropriate at any particular time. The Authority's bond redemption objectives may include, without limitation, minimizing its overall interest costs, maximizing its return on investments, satisfying its legal requirements, maximizing its public purpose objectives, expanding its Program, and other goals that may arise in the future. See "The Offered Bonds – Redemption" for a summary of the Authority's rights to redeem the Offered Bonds.

PRIOR TO THE ISSUANCE OF THE BONDS, THE AUTHORITY MAY UPDATE THE FOLLOWING TABLES. IF THE AUTHORITY DOES UPDATE THE TABLES, THE AUTHORITY WILL PROVIDE THE UPDATED TABLES TO THE MARKET OF POTENTIAL INVESTORS IN THE SAME MANNER IN WHICH THIS OFFICIAL STATEMENT HAS BEEN PROVIDED. OTHERWISE, THE AUTHORITY WILL INFORM THE MARKET OF POTENTIAL INVESTORS THAT THE TABLES WILL NOT BE UPDATED. POTENTIAL INVESTORS SHOULD BE AWARE THAT SUCH UPDATED TABLES MAY BE AVAILABLE PRIOR TO THE ISSUANCE OF THE BONDS AND SHOULD REVIEW THE UPDATED TABLES IF AND WHEN THEY ARE PROVIDED BY THE AUTHORITY.

[TABLES FOLLOW ON THE NEXT PAGE]

B-2-5

Projected Percentages of Initial Principal Balance Outstanding and Weighted Average Lives \$2,620,000 2006 Series C-1 Term Bonds due August 1, 2017 Authority Option Assumption: Tax Restricted Principal Receipts Only

| Dran | avment | Accum | nntion |
|------|--------|--------|--------|
| rren | илиен | ASSIII | |

| | Prepayment Assumption | | | | | | | | | |
|--------------------|-----------------------|---------|---------|---------|----------|----------|----------|----------|----------|----------|
| Payment Date | 0% BMA | 25% BMA | 50% BMA | 75% BMA | 100% BMA | 150% BMA | 200% BMA | 300% BMA | 400% BMA | 500% BMA |
| Initial Percentage | 100.0% | 100.0% | 100.0% | 100.0% | 100.0% | 100.0% | 100.0% | 100.0% | 100.0% | 100.0% |
| August 1, 2007 | 100.0% | 100.0% | 100.0% | 100.0% | 100.0% | 100.0% | 100.0% | 100.0% | 100.0% | 99.8% |
| August 1, 2008 | 100.0% | 100.0% | 100.0% | 100.0% | 100.0% | 100.0% | 99.6% | 99.0% | 98.5% | 97.7% |
| August 1, 2009 | 100.0% | 100.0% | 100.0% | 100.0% | 100.0% | 99.6% | 98.5% | 96.9% | 95.4% | 93.7% |
| August 1, 2010 | 100.0% | 100.0% | 100.0% | 100.0% | 100.0% | 99.0% | 97.3% | 94.8% | 92.7% | 90.5% |
| August 1, 2011 | 100.0% | 100.0% | 100.0% | 100.0% | 100.0% | 98.7% | 96.6% | 93.3% | 91.0% | 88.4% |
| August 1, 2012 | 100.0% | 100.0% | 100.0% | 100.0% | 100.0% | 98.7% | 96.0% | 92.6% | 90.1% | 87.6% |
| August 1, 2013 | 100.0% | 100.0% | 100.0% | 100.0% | 100.0% | 98.7% | 96.0% | 92.2% | 89.9% | 87.6% |
| August 1, 2014 | 100.0% | 100.0% | 100.0% | 100.0% | 100.0% | 98.7% | 96.0% | 92.2% | 89.9% | 87.6% |
| August 1, 2015 | 100.0% | 100.0% | 100.0% | 100.0% | 100.0% | 98.7% | 96.0% | 92.2% | 89.9% | 87.6% |
| August 1, 2016 | 100.0% | 100.0% | 100.0% | 100.0% | 100.0% | 98.7% | 96.0% | 92.2% | 89.9% | 87.6% |
| August 1, 2017 | 0.0% | 0.0% | 0.0% | 0.0% | 0.0% | 0.0% | 0.0% | 0.0% | 0.0% | 0.0% |
| August 1, 2018 | 0.0% | 0.0% | 0.0% | 0.0% | 0.0% | 0.0% | 0.0% | 0.0% | 0.0% | 0.0% |
| August 1, 2019 | 0.0% | 0.0% | 0.0% | 0.0% | 0.0% | 0.0% | 0.0% | 0.0% | 0.0% | 0.0% |
| August 1, 2020 | 0.0% | 0.0% | 0.0% | 0.0% | 0.0% | 0.0% | 0.0% | 0.0% | 0.0% | 0.0% |
| August 1, 2021 | 0.0% | 0.0% | 0.0% | 0.0% | 0.0% | 0.0% | 0.0% | 0.0% | 0.0% | 0.0% |
| August 1, 2022 | 0.0% | 0.0% | 0.0% | 0.0% | 0.0% | 0.0% | 0.0% | 0.0% | 0.0% | 0.0% |
| August 1, 2023 | 0.0% | 0.0% | 0.0% | 0.0% | 0.0% | 0.0% | 0.0% | 0.0% | 0.0% | 0.0% |
| August 1, 2024 | 0.0% | 0.0% | 0.0% | 0.0% | 0.0% | 0.0% | 0.0% | 0.0% | 0.0% | 0.0% |
| August 1, 2025 | 0.0% | 0.0% | 0.0% | 0.0% | 0.0% | 0.0% | 0.0% | 0.0% | 0.0% | 0.0% |
| August 1, 2026 | 0.0% | 0.0% | 0.0% | 0.0% | 0.0% | 0.0% | 0.0% | 0.0% | 0.0% | 0.0% |
| August 1, 2027 | 0.0% | 0.0% | 0.0% | 0.0% | 0.0% | 0.0% | 0.0% | 0.0% | 0.0% | 0.0% |
| August 1, 2028 | 0.0% | 0.0% | 0.0% | 0.0% | 0.0% | 0.0% | 0.0% | 0.0% | 0.0% | 0.0% |
| August 1, 2029 | 0.0% | 0.0% | 0.0% | 0.0% | 0.0% | 0.0% | 0.0% | 0.0% | 0.0% | 0.0% |
| August 1, 2030 | 0.0% | 0.0% | 0.0% | 0.0% | 0.0% | 0.0% | 0.0% | 0.0% | 0.0% | 0.0% |
| August 1, 2031 | 0.0% | 0.0% | 0.0% | 0.0% | 0.0% | 0.0% | 0.0% | 0.0% | 0.0% | 0.0% |
| August 1, 2032 | 0.0% | 0.0% | 0.0% | 0.0% | 0.0% | 0.0% | 0.0% | 0.0% | 0.0% | 0.0% |
| August 1, 2033 | 0.0% | 0.0% | 0.0% | 0.0% | 0.0% | 0.0% | 0.0% | 0.0% | 0.0% | 0.0% |
| August 1, 2034 | 0.0% | 0.0% | 0.0% | 0.0% | 0.0% | 0.0% | 0.0% | 0.0% | 0.0% | 0.0% |
| August 1, 2035 | 0.0% | 0.0% | 0.0% | 0.0% | 0.0% | 0.0% | 0.0% | 0.0% | 0.0% | 0.0% |
| August 1, 2036 | 0.0% | 0.0% | 0.0% | 0.0% | 0.0% | 0.0% | 0.0% | 0.0% | 0.0% | 0.0% |
| August 1, 2037 | 0.0% | 0.0% | 0.0% | 0.0% | 0.0% | 0.0% | 0.0% | 0.0% | 0.0% | 0.0% |

First Payment or Redemption Date Last Payment or Redemption Date
 February 1, 2017
 August 1, 2008
 February 1, 2008
 February 1, 2008
 August 1, 2007
 August 1, 2017
 August 1, 2017

Approximate Weighted Average Life Optional Call Not Exercised Optional Call Exercised

| 10.8 | 10.8 | 10.8 | 10.8 | 10.8 | 10.7 | 10.5 | 10.2 | 10.0 | 9.8 |
|------|------|------|------|------|------|------|------|------|-----|
| 9.5 | 9.5 | 9.5 | 9.5 | 9.5 | 9.4 | 9.3 | 9.1 | 8.9 | 8.8 |

B-2-6

Projected Percentages of Initial Principal Balance Outstanding and Weighted Average Lives \$2,620,000 2006 Series C-1 Term Bonds due August 1, 2017 Authority Option Assumption: All Principal Receipts

| Prenavment | A | |
|------------|-----------|---|
| Prenavment | Assumntio | n |

| | Prepayment Assumption | | | | | | | | | |
|--------------------|-----------------------|---------|---------|---------|----------|----------|----------|----------|----------|----------|
| Payment Date | 0% BMA | 25% BMA | 50% BMA | 75% BMA | 100% BMA | 150% BMA | 200% BMA | 300% BMA | 400% BMA | 500% BMA |
| Initial Percentage | 100.0% | 100.0% | 100.0% | 100.0% | 100.0% | 100.0% | 100.0% | 100.0% | 100.0% | 100.0% |
| August 1, 2007 | 100.0% | 100.0% | 100.0% | 100.0% | 100.0% | 100.0% | 100.0% | 100.0% | 100.0% | 100.0% |
| August 1, 2008 | 100.0% | 100.0% | 100.0% | 100.0% | 100.0% | 100.0% | 100.0% | 100.0% | 100.0% | 100.0% |
| August 1, 2009 | 100.0% | 100.0% | 100.0% | 100.0% | 100.0% | 100.0% | 100.0% | 100.0% | 100.0% | 100.0% |
| August 1, 2010 | 100.0% | 100.0% | 100.0% | 100.0% | 100.0% | 100.0% | 100.0% | 100.0% | 100.0% | 100.0% |
| August 1, 2011 | 100.0% | 100.0% | 100.0% | 100.0% | 100.0% | 100.0% | 100.0% | 100.0% | 100.0% | 100.0% |
| August 1, 2012 | 100.0% | 100.0% | 100.0% | 100.0% | 100.0% | 100.0% | 100.0% | 100.0% | 100.0% | 100.0% |
| August 1, 2013 | 100.0% | 100.0% | 100.0% | 100.0% | 100.0% | 100.0% | 100.0% | 100.0% | 100.0% | 100.0% |
| August 1, 2014 | 100.0% | 100.0% | 100.0% | 100.0% | 100.0% | 100.0% | 100.0% | 100.0% | 100.0% | 100.0% |
| August 1, 2015 | 100.0% | 100.0% | 100.0% | 100.0% | 100.0% | 100.0% | 100.0% | 100.0% | 100.0% | 100.0% |
| August 1, 2016 | 100.0% | 100.0% | 100.0% | 100.0% | 100.0% | 100.0% | 100.0% | 100.0% | 100.0% | 100.0% |
| August 1, 2017 | 0.0% | 0.0% | 0.0% | 0.0% | 0.0% | 0.0% | 0.0% | 0.0% | 0.0% | 0.0% |
| August 1, 2018 | 0.0% | 0.0% | 0.0% | 0.0% | 0.0% | 0.0% | 0.0% | 0.0% | 0.0% | 0.0% |
| August 1, 2019 | 0.0% | 0.0% | 0.0% | 0.0% | 0.0% | 0.0% | 0.0% | 0.0% | 0.0% | 0.0% |
| August 1, 2020 | 0.0% | 0.0% | 0.0% | 0.0% | 0.0% | 0.0% | 0.0% | 0.0% | 0.0% | 0.0% |
| August 1, 2021 | 0.0% | 0.0% | 0.0% | 0.0% | 0.0% | 0.0% | 0.0% | 0.0% | 0.0% | 0.0% |
| August 1, 2022 | 0.0% | 0.0% | 0.0% | 0.0% | 0.0% | 0.0% | 0.0% | 0.0% | 0.0% | 0.0% |
| August 1, 2023 | 0.0% | 0.0% | 0.0% | 0.0% | 0.0% | 0.0% | 0.0% | 0.0% | 0.0% | 0.0% |
| August 1, 2024 | 0.0% | 0.0% | 0.0% | 0.0% | 0.0% | 0.0% | 0.0% | 0.0% | 0.0% | 0.0% |
| August 1, 2025 | 0.0% | 0.0% | 0.0% | 0.0% | 0.0% | 0.0% | 0.0% | 0.0% | 0.0% | 0.0% |
| August 1, 2026 | 0.0% | 0.0% | 0.0% | 0.0% | 0.0% | 0.0% | 0.0% | 0.0% | 0.0% | 0.0% |
| August 1, 2027 | 0.0% | 0.0% | 0.0% | 0.0% | 0.0% | 0.0% | 0.0% | 0.0% | 0.0% | 0.0% |
| August 1, 2028 | 0.0% | 0.0% | 0.0% | 0.0% | 0.0% | 0.0% | 0.0% | 0.0% | 0.0% | 0.0% |
| August 1, 2029 | 0.0% | 0.0% | 0.0% | 0.0% | 0.0% | 0.0% | 0.0% | 0.0% | 0.0% | 0.0% |
| August 1, 2030 | 0.0% | 0.0% | 0.0% | 0.0% | 0.0% | 0.0% | 0.0% | 0.0% | 0.0% | 0.0% |
| August 1, 2031 | 0.0% | 0.0% | 0.0% | 0.0% | 0.0% | 0.0% | 0.0% | 0.0% | 0.0% | 0.0% |
| August 1, 2032 | 0.0% | 0.0% | 0.0% | 0.0% | 0.0% | 0.0% | 0.0% | 0.0% | 0.0% | 0.0% |
| August 1, 2033 | 0.0% | 0.0% | 0.0% | 0.0% | 0.0% | 0.0% | 0.0% | 0.0% | 0.0% | 0.0% |
| August 1, 2034 | 0.0% | 0.0% | 0.0% | 0.0% | 0.0% | 0.0% | 0.0% | 0.0% | 0.0% | 0.0% |
| August 1, 2035 | 0.0% | 0.0% | 0.0% | 0.0% | 0.0% | 0.0% | 0.0% | 0.0% | 0.0% | 0.0% |
| August 1, 2036 | 0.0% | 0.0% | 0.0% | 0.0% | 0.0% | 0.0% | 0.0% | 0.0% | 0.0% | 0.0% |
| August 1, 2037 | 0.0% | 0.0% | 0.0% | 0.0% | 0.0% | 0.0% | 0.0% | 0.0% | 0.0% | 0.0% |

First Payment or Redemption Date Last Payment or Redemption Date
 February 1, 2017
 February 1, 2017<

Approximate Weighted Average Life Optional Call Not Exercised Optional Call Exercised

| l | 10.8 | 10.8 | 10.8 | 10.8 | 10.8 | 10.8 | 10.8 | 10.8 | 10.8 | 10.8 |
|---|------|------|------|------|------|------|------|------|------|------|
| | 9.5 | 9.5 | 9.5 | 9.5 | 9.5 | 9.5 | 9.5 | 9.5 | 9.5 | 9.5 |

Optional Call Exercised

9.5

9.5

9.5

9.5

9.5

9.4

9.3

9.1

8.9

8.8

Projected Percentages of Initial Principal Balance Outstanding and Weighted Average Lives \$12,115,000 2006 Series C-2 Term Bonds due August 1, 2021 Authority Option Assumption: Tax Restricted Principal Receipts Only

| | | | | | | Prepayment | Assumption | | | | |
|-----------|---------------------------|----------------|----------------|----------------|------------------|----------------|----------------|----------------|------------------|----------------|----------------|
| | Payment Date | 0% BMA | 25% BMA | 50% BMA | 75% BMA | 100% BMA | 150% BMA | 200% BMA | 300% BMA | 400% BMA | 500% BMA |
| | Initial Percentage | 100.0% | 100.0% | 100.0% | 100.0% | 100.0% | 100.0% | 100.0% | 100.0% | 100.0% | 100.0% |
| | August 1, 2007 | 100.0% | | | 100.0% | 100.0% | 100.0% | 100.0% | 100.0% | 99.9% | 99.8% |
| | August 1, 2008 | 100.0% | 100.0% | 100.0% | 100.0% | 100.0% | 99.9% | 99.8% | 99.1% | 98.4% | 97.7% |
| | August 1, 2009 | 100.0% | | | 100.0% | 99.9% | 99.3% | 98.7% | 97.0% | 95.5% | 93.9% |
| | August 1, 2010 | 100.0% | 100.0% | 100.0% | 100.0% | 99.8% | 98.6% | 97.4% | 94.9% | 92.6% | 90.5% |
| | August 1, 2011 | 100.0% | 100.0% | 100.0% | 100.0% | 99.8% | 98.1% | 96.6% | 93.4% | 90.8% | 88.7% |
| | August 1, 2012 | 100.0% | 100.0% | 100.0% | 100.0% | 99.8% | 97.9% | 96.1% | 92.6% | 89.9% | 87.8% |
| | August 1, 2013 | 100.0% | 100.0% | 100.0% | 100.0% | 99.8% | 97.9% | 96.0% | 92.4% | 89.8% | 87.7% |
| | August 1, 2014 | 100.0% | 100.0% | 100.0% | 100.0% | 99.8% | 97.9% | 96.0% | 92.4% | 89.8% | 87.7% |
| | August 1, 2015 | 100.0% | 100.0% | 100.0% | 100.0% | 99.8% | 97.9% | 96.0% | 92.4% | 89.8% | 87.7% |
| | August 1, 2016 | 100.0% | 100.0% | 100.0% | 100.0% | 99.8% | 97.9% | 96.0% | 92.4% | 89.8% | 87.7% |
| | August 1, 2017 | 100.0% | 99.1% | 98.3% | 97.8% | 97.3% | 95.3% | 93.6% | 90.9% | 89.4% | 87.7% |
| | August 1, 2018 | 78.0% | 76.5% | 75.5% | 74.8% | 74.3% | 72.8% | 71.6% | 70.3% | 69.9% | 68.6% |
| | August 1, 2019 | 53.6% | 52.2% | 51.2% | 50.5% | 50.1% | 49.2% | 48.5% | 48.3% | 48.0% | 47.1% |
| | August 1, 2020 | 27.7% | 26.7% | 26.1% | 25.7% | 25.5% | 25.1% | 24.9% | 24.8% | 24.7% | 24.3% |
| | August 1, 2021 | 0.0% | 0.0% | 0.0% | 0.0% | 0.0% | 0.0% | 0.0% | 0.0% | 0.0% | 0.0% |
| | August 1, 2022 | 0.0% | 0.0% | 0.0% | 0.0% | 0.0% | 0.0% | 0.0% | 0.0% | 0.0% | 0.0% |
| | August 1, 2023 | 0.0% | 0.0% | 0.0% | 0.0% | 0.0% | 0.0% | 0.0% | 0.0% | 0.0% | 0.0% |
| В | August 1, 2024 | 0.0% | 0.0% | 0.0% | 0.0% | 0.0% | 0.0% | 0.0% | 0.0% | 0.0% | 0.0% |
| B-2-7 | August 1, 2025 | 0.0% | 0.0% | 0.0% | 0.0% | 0.0% | 0.0% | 0.0% | 0.0% | 0.0% | 0.0% |
| -7 | August 1, 2026 | 0.0% | 0.0% | 0.0% | 0.0% | 0.0% | 0.0% | 0.0% | 0.0% | 0.0% | 0.0% |
| | August 1, 2027 | 0.0% | 0.0% | 0.0% | 0.0% | 0.0% | 0.0% | 0.0% | 0.0% | 0.0% | 0.0% |
| | August 1, 2028 | 0.0% | 0.0% | 0.0% | 0.0% | 0.0% | 0.0% | 0.0% | 0.0% | 0.0% | 0.0% |
| | August 1, 2029 | 0.0% | | | 0.0% | 0.0% | 0.0% | 0.0% | 0.0% | 0.0% | 0.0% |
| | August 1, 2030 | 0.0% | 0.0% | 0.0% | 0.0% | 0.0% | 0.0% | 0.0% | 0.0% | 0.0% | 0.0% |
| | August 1, 2031 | 0.0% | 0.0% | 0.0% | 0.0% | 0.0% | 0.0% | 0.0% | 0.0% | 0.0% | 0.0% |
| | August 1, 2032 | 0.0% | | | 0.0% | 0.0% | 0.0% | 0.0% | 0.0% | 0.0% | 0.0% |
| | August 1, 2033 | 0.0% | | | 0.0% | 0.0% | 0.0% | 0.0% | 0.0% | 0.0% | 0.0% |
| | August 1, 2034 | 0.0% | | | 0.0% | 0.0% | 0.0% | 0.0% | 0.0% | 0.0% | 0.0% |
| | August 1, 2035 | 0.0% | | | 0.0% | 0.0% | 0.0% | 0.0% | 0.0% | 0.0% | 0.0% |
| | August 1, 2036 | 0.0% | | | 0.0% | 0.0% | 0.0% | 0.0% | 0.0% | 0.0% | 0.0% |
| | August 1, 2037 | 0.0% | 0.0% | 0.0% | 0.0% | 0.0% | 0.0% | 0.0% | 0.0% | 0.0% | 0.0% |
| | | | | | | | | | | | |
| | nent or Redemption Date | | • | • | February 1, 2017 | August 1, 2009 | August 1, 2008 | | February 1, 2008 | August 1, 2007 | August 1, 2007 |
| Last Payn | nent or Redemption Date | August 1, 2021 | August 1, 2021 | August 1, 2021 | August 1, 2021 | August 1, 2021 | August 1, 2021 | August 1, 2021 | August 1, 2021 | August 1, 2021 | August 1, 2021 |
| | te Weighted Average Life | | | | | | | | | | |
| Op | tional Call Not Exercised | 13.4 | 13.3 | 13.3 | 13.3 | 13.2 | 13.0 | 12.9 | 12.6 | 12.4 | 12.1 |
| | Ontional Call Evansinad | 0.5 | 0.5 | 0.5 | 0.5 | 0.5 | 0.4 | 0.2 | 0.1 | 0.0 | 00 |

Projected Percentages of Initial Principal Balance Outstanding and Weighted Average Lives \$12,115,000 2006 Series C-2 Term Bonds due August 1, 2021 Authority Option Assumption: All Principal Receipts

| | | | | | Prepayment A | ssumption | | | | |
|--------------------|--------|---------|---------|---------|--------------|-----------|----------|----------|----------|----------|
| Payment Date | 0% BMA | 25% BMA | 50% BMA | 75% BMA | 100% BMA | 150% BMA | 200% BMA | 300% BMA | 400% BMA | 500% BMA |
| Initial Percentage | 100.0% | 100.0% | 100.0% | 100.0% | 100.0% | 100.0% | 100.0% | 100.0% | 100.0% | 100.0% |
| August 1, 2007 | 100.0% | 100.0% | 100.0% | 100.0% | 100.0% | 100.0% | 100.0% | 100.0% | 100.0% | 100.0% |
| August 1, 2008 | 100.0% | 100.0% | 100.0% | 100.0% | 100.0% | 100.0% | 100.0% | 100.0% | 100.0% | 100.0% |
| August 1, 2009 | 100.0% | 100.0% | 100.0% | 100.0% | 100.0% | 100.0% | 100.0% | 100.0% | 100.0% | 100.0% |
| August 1, 2010 | 100.0% | 100.0% | 100.0% | 100.0% | 100.0% | 100.0% | 100.0% | 100.0% | 100.0% | 100.0% |
| August 1, 2011 | 100.0% | 100.0% | 100.0% | 100.0% | 100.0% | 100.0% | 100.0% | 100.0% | 100.0% | 100.0% |
| August 1, 2012 | 100.0% | 100.0% | 100.0% | 100.0% | 100.0% | 100.0% | 100.0% | 100.0% | 100.0% | 39.7% |
| August 1, 2013 | 100.0% | 100.0% | 100.0% | 100.0% | 100.0% | 100.0% | 100.0% | 100.0% | 93.4% | 13.8% |
| August 1, 2014 | 100.0% | 100.0% | 100.0% | 100.0% | 100.0% | 100.0% | 100.0% | 100.0% | 93.4% | 13.8% |
| August 1, 2015 | 100.0% | 100.0% | 100.0% | 100.0% | 100.0% | 100.0% | 100.0% | 100.0% | 93.4% | 13.8% |
| August 1, 2016 | 100.0% | 100.0% | 100.0% | 100.0% | 100.0% | 100.0% | 100.0% | 100.0% | 83.7% | 13.8% |
| August 1, 2017 | 100.0% | 100.0% | 100.0% | 100.0% | 100.0% | 100.0% | 100.0% | 100.0% | 82.1% | 13.8% |
| August 1, 2018 | 78.1% | 78.1% | 78.1% | 78.1% | 78.1% | 78.1% | 78.1% | 78.1% | 63.6% | 10.8% |
| August 1, 2019 | 53.7% | 53.7% | 53.7% | 53.7% | 53.7% | 53.7% | 53.7% | 53.7% | 43.7% | 7.4% |
| August 1, 2020 | 27.7% | 27.7% | 27.7% | 27.7% | 27.7% | 27.7% | 27.7% | 27.7% | 22.6% | 3.8% |
| August 1, 2021 | 0.0% | 0.0% | 0.0% | 0.0% | 0.0% | 0.0% | 0.0% | 0.0% | 0.0% | 0.0% |
| August 1, 2022 | 0.0% | 0.0% | 0.0% | 0.0% | 0.0% | 0.0% | 0.0% | 0.0% | 0.0% | 0.0% |
| August 1, 2023 | 0.0% | 0.0% | 0.0% | 0.0% | 0.0% | 0.0% | 0.0% | 0.0% | 0.0% | 0.0% |
| August 1, 2024 | 0.0% | 0.0% | 0.0% | 0.0% | 0.0% | 0.0% | 0.0% | 0.0% | 0.0% | 0.0% |
| August 1, 2025 | 0.0% | 0.0% | 0.0% | 0.0% | 0.0% | 0.0% | 0.0% | 0.0% | 0.0% | 0.0% |
| August 1, 2026 | 0.0% | 0.0% | 0.0% | 0.0% | 0.0% | 0.0% | 0.0% | 0.0% | 0.0% | 0.0% |
| August 1, 2027 | 0.0% | 0.0% | 0.0% | 0.0% | 0.0% | 0.0% | 0.0% | 0.0% | 0.0% | 0.0% |
| August 1, 2028 | 0.0% | 0.0% | 0.0% | 0.0% | 0.0% | 0.0% | 0.0% | 0.0% | 0.0% | 0.0% |
| August 1, 2029 | 0.0% | 0.0% | 0.0% | 0.0% | 0.0% | 0.0% | 0.0% | 0.0% | 0.0% | 0.0% |
| August 1, 2030 | 0.0% | 0.0% | 0.0% | 0.0% | 0.0% | 0.0% | 0.0% | 0.0% | 0.0% | 0.0% |
| August 1, 2031 | 0.0% | 0.0% | 0.0% | 0.0% | 0.0% | 0.0% | 0.0% | 0.0% | 0.0% | 0.0% |
| August 1, 2032 | 0.0% | 0.0% | 0.0% | 0.0% | 0.0% | 0.0% | 0.0% | 0.0% | 0.0% | 0.0% |
| August 1, 2033 | 0.0% | 0.0% | 0.0% | 0.0% | 0.0% | 0.0% | 0.0% | 0.0% | 0.0% | 0.0% |
| August 1, 2034 | 0.0% | 0.0% | 0.0% | 0.0% | 0.0% | 0.0% | 0.0% | 0.0% | 0.0% | 0.0% |
| August 1, 2035 | 0.0% | 0.0% | 0.0% | 0.0% | 0.0% | 0.0% | 0.0% | 0.0% | 0.0% | 0.0% |
| August 1, 2036 | 0.0% | 0.0% | 0.0% | 0.0% | 0.0% | 0.0% | 0.0% | 0.0% | 0.0% | 0.0% |
| August 1, 2037 | 0.0% | 0.0% | 0.0% | 0.0% | 0.0% | 0.0% | 0.0% | 0.0% | 0.0% | 0.0% |

First Payment or Redemption Date
Last Payment or Redemption Date

February 1, 2018 Februa

Approximate Weighted Average Life Optional Call Not Exercised Optional Call Exercised

| fe | | | | | | | | | | |
|----|------|------|------|------|------|------|------|------|------|-----|
| ed | 13.4 | 13.4 | 13.4 | 13.4 | 13.4 | 13.4 | 13.4 | 13.4 | 12.5 | 7.0 |
| d | 9.5 | 9.5 | 9.5 | 9.5 | 9.5 | 9.5 | 9.5 | 9.5 | 9.3 | 6.5 |

Projected Percentages of Initial Principal Balance Outstanding and Weighted Average Lives \$25,275,000 2006 Series C-2 Term Bonds due August 1, 2027 Authority Option Assumption: Tax Restricted Principal Receipts Only

| - | n . | | | | | | . • |
|---|------|-----|------|-----|------|-----|-----|
| | Pren | avn | nent | - Δ | CCII | ımn | TIM |
| | | | | | | | |

| | Prepayment Assumption | | | | | | | | | |
|--------------------|-----------------------|---------|---------|---------|----------|----------|----------|----------|----------|----------|
| Payment Date | 0% BMA | 25% BMA | 50% BMA | 75% BMA | 100% BMA | 150% BMA | 200% BMA | 300% BMA | 400% BMA | 500% BMA |
| Initial Percentage | 100.0% | 100.0% | 100.0% | 100.0% | 100.0% | 100.0% | 100.0% | 100.0% | 100.0% | 100.0% |
| August 1, 2007 | 100.0% | 100.0% | 100.0% | 100.0% | 100.0% | 100.0% | 100.0% | 100.0% | 100.0% | 99.8% |
| August 1, 2008 | 100.0% | 100.0% | 100.0% | 100.0% | 100.0% | 100.0% | 99.8% | 99.1% | 98.5% | 97.7% |
| August 1, 2009 | 100.0% | 100.0% | 100.0% | 100.0% | 99.9% | 99.4% | 98.7% | 97.1% | 95.4% | 93.8% |
| August 1, 2010 | 100.0% | 100.0% | 100.0% | 100.0% | 99.8% | 98.7% | 97.4% | 94.9% | 92.6% | 90.5% |
| August 1, 2011 | 100.0% | 100.0% | 100.0% | 100.0% | 99.8% | 98.2% | 96.6% | 93.5% | 90.8% | 88.6% |
| August 1, 2012 | 100.0% | 100.0% | 100.0% | 100.0% | 99.8% | 98.1% | 96.1% | 92.7% | 89.9% | 87.8% |
| August 1, 2013 | 100.0% | 100.0% | 100.0% | 100.0% | 99.8% | 98.1% | 96.1% | 92.4% | 89.7% | 87.8% |
| August 1, 2014 | 100.0% | 100.0% | 100.0% | 100.0% | 99.8% | 98.1% | 96.1% | 92.4% | 89.7% | 87.8% |
| August 1, 2015 | 100.0% | 100.0% | 100.0% | 100.0% | 99.8% | 98.1% | 96.1% | 92.4% | 89.7% | 87.8% |
| August 1, 2016 | 100.0% | 100.0% | 100.0% | 100.0% | 99.8% | 98.1% | 96.1% | 92.4% | 89.7% | 87.8% |
| August 1, 2017 | 100.0% | 99.0% | 98.3% | 97.8% | 97.4% | 95.5% | 93.6% | 90.9% | 89.4% | 87.8% |
| August 1, 2018 | 99.9% | 98.0% | 96.6% | 95.8% | 95.1% | 93.2% | 91.7% | 90.1% | 89.4% | 87.8% |
| August 1, 2019 | 99.9% | 97.1% | 95.2% | 94.1% | 93.3% | 91.5% | 90.6% | 90.0% | 89.4% | 87.8% |
| August 1, 2020 | 99.9% | 96.3% | 94.0% | 92.7% | 91.9% | 90.4% | 90.0% | 90.0% | 89.4% | 87.8% |
| August 1, 2021 | 99.9% | 95.6% | 92.9% | 91.5% | 90.9% | 89.9% | 90.0% | 90.0% | 89.4% | 87.8% |
| August 1, 2022 | 85.8% | 81.5% | 79.0% | 77.8% | 77.5% | 77.1% | 77.3% | 77.3% | 76.8% | 75.4% |
| August 1, 2023 | 70.7% | 66.9% | 64.8% | 63.8% | 63.7% | 63.6% | 63.7% | 63.7% | 63.2% | 62.1% |
| August 1, 2024 | 54.7% | 51.5% | 49.9% | 49.3% | 49.3% | 49.1% | 49.3% | 49.3% | 48.9% | 48.0% |
| August 1, 2025 | 37.6% | 35.3% | 34.3% | 33.9% | 33.9% | 33.8% | 33.9% | 33.9% | 33.6% | 33.0% |
| August 1, 2026 | 19.4% | 18.2% | 17.7% | 17.5% | 17.5% | 17.4% | 17.5% | 17.5% | 17.3% | 17.0% |
| August 1, 2027 | 0.0% | 0.0% | 0.0% | 0.0% | 0.0% | 0.0% | 0.0% | 0.0% | 0.0% | 0.0% |
| August 1, 2028 | 0.0% | 0.0% | 0.0% | 0.0% | 0.0% | 0.0% | 0.0% | 0.0% | 0.0% | 0.0% |
| August 1, 2029 | 0.0% | 0.0% | 0.0% | 0.0% | 0.0% | 0.0% | 0.0% | 0.0% | 0.0% | 0.0% |
| August 1, 2030 | 0.0% | 0.0% | 0.0% | 0.0% | 0.0% | 0.0% | 0.0% | 0.0% | 0.0% | 0.0% |
| August 1, 2031 | 0.0% | 0.0% | 0.0% | 0.0% | 0.0% | 0.0% | 0.0% | 0.0% | 0.0% | 0.0% |
| August 1, 2032 | 0.0% | 0.0% | 0.0% | 0.0% | 0.0% | 0.0% | 0.0% | 0.0% | 0.0% | 0.0% |
| August 1, 2033 | 0.0% | 0.0% | 0.0% | 0.0% | 0.0% | 0.0% | 0.0% | 0.0% | 0.0% | 0.0% |
| August 1, 2034 | 0.0% | 0.0% | 0.0% | 0.0% | 0.0% | 0.0% | 0.0% | 0.0% | 0.0% | 0.0% |
| August 1, 2035 | 0.0% | 0.0% | 0.0% | 0.0% | 0.0% | 0.0% | 0.0% | 0.0% | 0.0% | 0.0% |
| August 1, 2036 | 0.0% | 0.0% | 0.0% | 0.0% | 0.0% | 0.0% | 0.0% | 0.0% | 0.0% | 0.0% |
| August 1, 2037 | 0.0% | 0.0% | 0.0% | 0.0% | 0.0% | 0.0% | 0.0% | 0.0% | 0.0% | 0.0% |

| First | Payment | or | Redemption | Date |
|-------|----------------|----|------------|------|
| Last | Payment | or | Redemption | Date |

| Approximate | Weighted Average Life |
|-------------|-------------------------|
| Optio | onal Call Not Exercised |
| (| Optional Call Exercised |

| February 1, 2018 | February 1, 2017 | February 1, 2017 | February 1, 2017 | August 1, 2009 | August 1, 2008 | August 1, 2008 | February 1, 2008 | August 1, 2007 | August 1, 2007 |
|------------------|------------------|------------------|------------------|----------------|----------------|----------------|------------------|----------------|----------------|
| August 1, 2027 | August 1, 2027 | August 1, 2027 | August 1, 2027 | August 1, 2027 | August 1, 2027 | August 1, 2027 | August 1, 2027 | August 1, 2027 | August 1, 2027 |

| 18.4 | 18.2 | 18.0 | 17.9 | 17.9 | 17.6 | 17.5 | 17.2 | 16.9 | 16.6 |
|------|------|------|------|------|------|------|------|------|------|
| 9.5 | 9.5 | 9.5 | 9.5 | 9.5 | 9.4 | 9.3 | 9.1 | 8.9 | 8.8 |

Projected Percentages of Initial Principal Balance Outstanding and Weighted Average Lives \$25,275,000 2006 Series C-2 Term Bonds due August 1, 2027 Authority Option Assumption: All Principal Receipts

| | Prer | avment | Assumi | ptio |
|--|------|--------|--------|------|
|--|------|--------|--------|------|

| | Prepayment Assumption | | | | | | | | | |
|--------------------|-----------------------|---------|---------|---------|----------|----------|----------|----------|----------|----------|
| Payment Date | 0% BMA | 25% BMA | 50% BMA | 75% BMA | 100% BMA | 150% BMA | 200% BMA | 300% BMA | 400% BMA | 500% BMA |
| Initial Percentage | 100.0% | 100.0% | 100.0% | 100.0% | 100.0% | 100.0% | 100.0% | 100.0% | 100.0% | 100.0% |
| August 1, 2007 | 100.0% | 100.0% | 100.0% | 100.0% | 100.0% | 100.0% | 100.0% | 100.0% | 100.0% | 100.0% |
| August 1, 2008 | 100.0% | 100.0% | 100.0% | 100.0% | 100.0% | 100.0% | 100.0% | 100.0% | 100.0% | 100.0% |
| August 1, 2009 | 100.0% | 100.0% | 100.0% | 100.0% | 100.0% | 100.0% | 100.0% | 100.0% | 100.0% | 100.0% |
| August 1, 2010 | 100.0% | 100.0% | 100.0% | 100.0% | 100.0% | 100.0% | 100.0% | 100.0% | 100.0% | 62.5% |
| August 1, 2011 | 100.0% | 100.0% | 100.0% | 100.0% | 100.0% | 100.0% | 100.0% | 100.0% | 49.8% | 6.9% |
| August 1, 2012 | 100.0% | 100.0% | 100.0% | 100.0% | 100.0% | 100.0% | 100.0% | 64.0% | 11.4% | 0.0% |
| August 1, 2013 | 100.0% | 100.0% | 100.0% | 100.0% | 100.0% | 100.0% | 100.0% | 35.3% | 0.0% | 0.0% |
| August 1, 2014 | 100.0% | 100.0% | 100.0% | 100.0% | 100.0% | 100.0% | 83.0% | 14.1% | 0.0% | 0.0% |
| August 1, 2015 | 100.0% | 100.0% | 100.0% | 100.0% | 100.0% | 100.0% | 65.7% | 0.0% | 0.0% | 0.0% |
| August 1, 2016 | 100.0% | 100.0% | 100.0% | 100.0% | 100.0% | 98.2% | 52.4% | 0.0% | 0.0% | 0.0% |
| August 1, 2017 | 100.0% | 100.0% | 100.0% | 100.0% | 100.0% | 87.5% | 42.7% | 0.0% | 0.0% | 0.0% |
| August 1, 2018 | 100.0% | 100.0% | 100.0% | 100.0% | 100.0% | 78.9% | 35.7% | 0.0% | 0.0% | 0.0% |
| August 1, 2019 | 100.0% | 100.0% | 100.0% | 100.0% | 100.0% | 73.3% | 32.2% | 0.0% | 0.0% | 0.0% |
| August 1, 2020 | 100.0% | 100.0% | 100.0% | 100.0% | 100.0% | 70.2% | 31.4% | 0.0% | 0.0% | 0.0% |
| August 1, 2021 | 100.0% | 100.0% | 100.0% | 100.0% | 100.0% | 69.5% | 31.4% | 0.0% | 0.0% | 0.0% |
| August 1, 2022 | 85.9% | 85.9% | 85.9% | 85.9% | 85.9% | 56.8% | 21.5% | 0.0% | 0.0% | 0.0% |
| August 1, 2023 | 70.8% | 70.8% | 70.8% | 70.8% | 70.8% | 45.4% | 12.9% | 0.0% | 0.0% | 0.0% |
| August 1, 2024 | 54.7% | 54.7% | 54.7% | 54.7% | 54.7% | 34.9% | 5.4% | 0.0% | 0.0% | 0.0% |
| August 1, 2025 | 37.6% | 37.6% | 37.6% | 37.6% | 37.6% | 24.0% | 0.0% | 0.0% | 0.0% | 0.0% |
| August 1, 2026 | 19.4% | 19.4% | 19.4% | 19.4% | 19.4% | 12.3% | 0.0% | 0.0% | 0.0% | 0.0% |
| August 1, 2027 | 0.0% | 0.0% | 0.0% | 0.0% | 0.0% | 0.0% | 0.0% | 0.0% | 0.0% | 0.0% |
| August 1, 2028 | 0.0% | 0.0% | 0.0% | 0.0% | 0.0% | 0.0% | 0.0% | 0.0% | 0.0% | 0.0% |
| August 1, 2029 | 0.0% | 0.0% | 0.0% | 0.0% | 0.0% | 0.0% | 0.0% | 0.0% | 0.0% | 0.0% |
| August 1, 2030 | 0.0% | 0.0% | 0.0% | 0.0% | 0.0% | 0.0% | 0.0% | 0.0% | 0.0% | 0.0% |
| August 1, 2031 | 0.0% | 0.0% | 0.0% | 0.0% | 0.0% | 0.0% | 0.0% | 0.0% | 0.0% | 0.0% |
| August 1, 2032 | 0.0% | 0.0% | 0.0% | 0.0% | 0.0% | 0.0% | 0.0% | 0.0% | 0.0% | 0.0% |
| August 1, 2033 | 0.0% | 0.0% | 0.0% | 0.0% | 0.0% | 0.0% | 0.0% | 0.0% | 0.0% | 0.0% |
| August 1, 2034 | 0.0% | 0.0% | 0.0% | 0.0% | 0.0% | 0.0% | 0.0% | 0.0% | 0.0% | 0.0% |
| August 1, 2035 | 0.0% | 0.0% | 0.0% | 0.0% | 0.0% | 0.0% | 0.0% | 0.0% | 0.0% | 0.0% |
| August 1, 2036 | 0.0% | 0.0% | 0.0% | 0.0% | 0.0% | 0.0% | 0.0% | 0.0% | 0.0% | 0.0% |
| August 1, 2037 | 0.0% | 0.0% | 0.0% | 0.0% | 0.0% | 0.0% | 0.0% | 0.0% | 0.0% | 0.0% |

First Payment or Redemption Date Last Payment or Redemption Date

| February 1, 2022 | August 1, 2016 | February 1, 2014 | February 1, 2012 | February 1, 2011 | August 1, 2010 |
|------------------|------------------|------------------|------------------|------------------|----------------|------------------|------------------|------------------|------------------|
| August 1, 2027 | August 1, 2027 | August 1, 2025 | August 1, 2015 | February 1, 2013 | February 1, 2012 |

| 18.5 | 18.5 | 18.5 | 18.5 | 18.5 | 16.3 | 11.9 | 6.9 | 5.3 | 4.5 |
|------|------|------|------|------|------|------|-----|-----|-----|
| 9.5 | 9.5 | 9.5 | 9.5 | 9.5 | 9.5 | 9.1 | 6.9 | 5.3 | 4.5 |

Projected Percentages of Initial Principal Balance Outstanding and Weighted Average Lives \$23,055,000 2006 Series C-2 Term Bonds due August 1, 2031 Authority Option Assumption: Tax Restricted Principal Receipts Only

| Pren | avmen | t Accu | mntion |
|------|-------|--------|--------|
| | | | |

| | Prepayment Assumption | | | | | | | | | | |
|--------------------|-----------------------|---------|---------|---------|----------|----------|----------|----------|----------|----------|--|
| Payment Date | 0% BMA | 25% BMA | 50% BMA | 75% BMA | 100% BMA | 150% BMA | 200% BMA | 300% BMA | 400% BMA | 500% BMA | |
| Initial Percentage | 100.0% | 100.0% | 100.0% | 100.0% | 100.0% | 100.0% | 100.0% | 100.0% | 100.0% | 100.0% | |
| August 1, 2007 | 100.0% | 100.0% | 100.0% | 100.0% | 100.0% | 100.0% | 100.0% | 100.0% | 100.0% | 99.8% | |
| August 1, 2008 | 100.0% | 100.0% | 100.0% | 100.0% | 100.0% | 99.9% | 99.8% | 99.1% | 98.5% | 97.7% | |
| August 1, 2009 | 100.0% | 100.0% | 100.0% | 100.0% | 99.9% | 99.4% | 98.7% | 97.1% | 95.4% | 93.9% | |
| August 1, 2010 | 100.0% | 100.0% | 100.0% | 100.0% | 99.8% | 98.7% | 97.4% | 94.9% | 92.6% | 90.5% | |
| August 1, 2011 | 100.0% | 100.0% | 100.0% | 100.0% | 99.8% | 98.2% | 96.6% | 93.5% | 90.9% | 88.6% | |
| August 1, 2012 | 100.0% | 100.0% | 100.0% | 100.0% | 99.8% | 98.1% | 96.1% | 92.6% | 90.0% | 87.8% | |
| August 1, 2013 | 100.0% | 100.0% | 100.0% | 100.0% | 99.8% | 98.1% | 96.0% | 92.4% | 89.8% | 87.7% | |
| August 1, 2014 | 100.0% | 100.0% | 100.0% | 100.0% | 99.8% | 98.1% | 96.0% | 92.4% | 89.8% | 87.7% | |
| August 1, 2015 | 100.0% | 100.0% | 100.0% | 100.0% | 99.8% | 98.1% | 96.0% | 92.4% | 89.8% | 87.7% | |
| August 1, 2016 | 100.0% | 100.0% | 100.0% | 100.0% | 99.8% | 98.1% | 96.0% | 92.4% | 89.8% | 87.7% | |
| August 1, 2017 | 100.0% | 99.0% | 98.3% | 97.8% | 97.3% | 95.4% | 93.6% | 90.9% | 89.4% | 87.7% | |
| August 1, 2018 | 99.9% | 98.0% | 96.6% | 95.8% | 95.1% | 93.2% | 91.7% | 90.1% | 89.4% | 87.7% | |
| August 1, 2019 | 99.9% | 97.1% | 95.2% | 94.1% | 93.3% | 91.6% | 90.5% | 90.0% | 89.4% | 87.7% | |
| August 1, 2020 | 99.9% | 96.3% | 93.9% | 92.6% | 91.8% | 90.5% | 90.0% | 90.0% | 89.4% | 87.7% | |
| August 1, 2021 | 99.9% | 95.6% | 92.9% | 91.5% | 90.7% | 89.9% | 90.0% | 90.0% | 89.4% | 87.7% | |
| August 1, 2022 | 99.9% | 95.0% | 92.0% | 90.7% | 90.1% | 89.9% | 90.0% | 90.0% | 89.4% | 87.7% | |
| August 1, 2023 | 99.9% | 94.5% | 91.4% | 90.2% | 89.9% | 89.9% | 90.0% | 90.0% | 89.4% | 87.7% | |
| August 1, 2024 | 99.9% | 94.1% | 91.0% | 90.1% | 89.9% | 89.9% | 90.0% | 90.0% | 89.4% | 87.7% | |
| August 1, 2025 | 99.9% | 93.9% | 91.0% | 90.1% | 89.9% | 89.9% | 90.0% | 90.0% | 89.4% | 87.7% | |
| August 1, 2026 | 99.9% | 93.9% | 91.0% | 90.1% | 89.9% | 89.9% | 90.0% | 90.0% | 89.4% | 87.7% | |
| August 1, 2027 | 99.9% | 93.9% | 91.0% | 90.1% | 89.9% | 89.9% | 90.0% | 90.0% | 89.4% | 87.7% | |
| August 1, 2028 | 77.2% | 72.6% | 70.4% | 69.7% | 69.5% | 69.4% | 69.6% | 69.6% | 69.1% | 67.9% | |
| August 1, 2029 | 53.1% | 49.9% | 48.4% | 47.9% | 47.8% | 47.7% | 47.8% | 47.8% | 47.6% | 46.6% | |
| August 1, 2030 | 27.4% | 25.8% | 25.0% | 24.7% | 24.6% | 24.6% | 24.7% | 24.7% | 24.5% | 24.0% | |
| August 1, 2031 | 0.0% | 0.0% | 0.0% | 0.0% | 0.0% | 0.0% | 0.0% | 0.0% | 0.0% | 0.0% | |
| August 1, 2032 | 0.0% | 0.0% | 0.0% | 0.0% | 0.0% | 0.0% | 0.0% | 0.0% | 0.0% | 0.0% | |
| August 1, 2033 | 0.0% | 0.0% | 0.0% | 0.0% | 0.0% | 0.0% | 0.0% | 0.0% | 0.0% | 0.0% | |
| August 1, 2034 | 0.0% | 0.0% | 0.0% | 0.0% | 0.0% | 0.0% | 0.0% | 0.0% | 0.0% | 0.0% | |
| August 1, 2035 | 0.0% | 0.0% | 0.0% | 0.0% | 0.0% | 0.0% | 0.0% | 0.0% | 0.0% | 0.0% | |
| August 1, 2036 | 0.0% | 0.0% | 0.0% | 0.0% | 0.0% | 0.0% | 0.0% | 0.0% | 0.0% | 0.0% | |
| August 1, 2037 | 0.0% | 0.0% | 0.0% | 0.0% | 0.0% | 0.0% | 0.0% | 0.0% | 0.0% | 0.0% | |

First Payment or Redemption Date Last Payment or Redemption Date

| | February 1, 2018 | February 1, 2017 | February 1, 2017 | February 1, 2017 | August 1, 2009 | August 1, 2008 | August 1, 2008 | February 1, 2008 | August 1, 2007 | August 1, 2007 |
|---|------------------|------------------|------------------|------------------|----------------|----------------|----------------|------------------|----------------|----------------|
| : | August 1, 2031 | August 1, 2031 | August 1, 2031 | August 1, 2031 | August 1, 2031 | August 1, 2031 | August 1, 2031 | August 1, 2031 | August 1, 2031 | August 1, 2031 |

| | 23.3 | 22.8 | 22.4 | 22.3 | 22.2 | 22.0 | 21.9 | 21.6 | 21.3 | 20.9 |
|--|------|------|------|------|------|------|------|------|------|------|
| | 0.5 | 0.5 | 0.5 | 0.5 | 0.5 | 0.4 | 0.2 | 0.1 | 9.0 | 0.0 |

B-2-12

Projected Percentages of Initial Principal Balance Outstanding and Weighted Average Lives \$23,055,000 2006 Series C-2 Term Bonds due August 1, 2031 Authority Option Assumption: All Principal Receipts

| Pren | avm | ent A | cenm | ntion |
|------|-----|-------|------|-------|
| | | | | |

| Prepayment Assumption | | | | | | | | | | |
|-----------------------|--------|---------|---------|---------|----------|----------|----------|----------|----------|----------|
| Payment Date | 0% BMA | 25% BMA | 50% BMA | 75% BMA | 100% BMA | 150% BMA | 200% BMA | 300% BMA | 400% BMA | 500% BMA |
| Initial Percentage | 100.0% | 100.0% | 100.0% | 100.0% | 100.0% | 100.0% | 100.0% | 100.0% | 100.0% | 100.0% |
| August 1, 2007 | 100.0% | 100.0% | 100.0% | 100.0% | 100.0% | 100.0% | 100.0% | 100.0% | 100.0% | 100.0% |
| August 1, 2008 | 100.0% | 100.0% | 100.0% | 100.0% | 100.0% | 100.0% | 100.0% | 100.0% | 100.0% | 100.0% |
| August 1, 2009 | 100.0% | 100.0% | 100.0% | 100.0% | 100.0% | 100.0% | 100.0% | 100.0% | 86.1% | 50.8% |
| August 1, 2010 | 100.0% | 100.0% | 100.0% | 100.0% | 100.0% | 100.0% | 100.0% | 55.2% | 4.2% | 0.0% |
| August 1, 2011 | 100.0% | 100.0% | 100.0% | 100.0% | 100.0% | 100.0% | 69.9% | 1.8% | 0.0% | 0.0% |
| August 1, 2012 | 100.0% | 100.0% | 100.0% | 100.0% | 100.0% | 78.7% | 34.6% | 0.0% | 0.0% | 0.0% |
| August 1, 2013 | 100.0% | 100.0% | 100.0% | 100.0% | 100.0% | 53.0% | 5.3% | 0.0% | 0.0% | 0.0% |
| August 1, 2014 | 100.0% | 100.0% | 100.0% | 100.0% | 90.7% | 31.2% | 0.0% | 0.0% | 0.0% | 0.0% |
| August 1, 2015 | 100.0% | 100.0% | 100.0% | 100.0% | 75.3% | 12.9% | 0.0% | 0.0% | 0.0% | 0.0% |
| August 1, 2016 | 100.0% | 100.0% | 100.0% | 100.0% | 62.1% | 0.0% | 0.0% | 0.0% | 0.0% | 0.0% |
| August 1, 2017 | 100.0% | 100.0% | 100.0% | 90.6% | 51.0% | 0.0% | 0.0% | 0.0% | 0.0% | 0.0% |
| August 1, 2018 | 100.0% | 100.0% | 100.0% | 81.8% | 41.4% | 0.0% | 0.0% | 0.0% | 0.0% | 0.0% |
| August 1, 2019 | 100.0% | 100.0% | 100.0% | 75.1% | 34.4% | 0.0% | 0.0% | 0.0% | 0.0% | 0.0% |
| August 1, 2020 | 100.0% | 100.0% | 100.0% | 69.9% | 29.4% | 0.0% | 0.0% | 0.0% | 0.0% | 0.0% |
| August 1, 2021 | 100.0% | 100.0% | 100.0% | 66.4% | 26.3% | 0.0% | 0.0% | 0.0% | 0.0% | 0.0% |
| August 1, 2022 | 100.0% | 100.0% | 100.0% | 64.5% | 25.3% | 0.0% | 0.0% | 0.0% | 0.0% | 0.0% |
| August 1, 2023 | 100.0% | 100.0% | 100.0% | 64.2% | 25.3% | 0.0% | 0.0% | 0.0% | 0.0% | 0.0% |
| August 1, 2024 | 100.0% | 100.0% | 100.0% | 64.2% | 25.3% | 0.0% | 0.0% | 0.0% | 0.0% | 0.0% |
| August 1, 2025 | 100.0% | 100.0% | 100.0% | 64.2% | 25.3% | 0.0% | 0.0% | 0.0% | 0.0% | 0.0% |
| August 1, 2026 | 100.0% | 100.0% | 100.0% | 64.2% | 25.3% | 0.0% | 0.0% | 0.0% | 0.0% | 0.0% |
| August 1, 2027 | 100.0% | 100.0% | 100.0% | 64.2% | 25.3% | 0.0% | 0.0% | 0.0% | 0.0% | 0.0% |
| August 1, 2028 | 77.3% | 77.3% | 77.3% | 49.6% | 13.9% | 0.0% | 0.0% | 0.0% | 0.0% | 0.0% |
| August 1, 2029 | 53.2% | 53.2% | 53.2% | 34.1% | 3.1% | 0.0% | 0.0% | 0.0% | 0.0% | 0.0% |
| August 1, 2030 | 27.4% | 27.4% | 27.4% | 17.6% | 0.0% | 0.0% | 0.0% | 0.0% | 0.0% | 0.0% |
| August 1, 2031 | 0.0% | 0.0% | 0.0% | 0.0% | 0.0% | 0.0% | 0.0% | 0.0% | 0.0% | 0.0% |
| August 1, 2032 | 0.0% | 0.0% | 0.0% | 0.0% | 0.0% | 0.0% | 0.0% | 0.0% | 0.0% | 0.0% |
| August 1, 2033 | 0.0% | 0.0% | 0.0% | 0.0% | 0.0% | 0.0% | 0.0% | 0.0% | 0.0% | 0.0% |
| August 1, 2034 | 0.0% | 0.0% | 0.0% | 0.0% | 0.0% | 0.0% | 0.0% | 0.0% | 0.0% | 0.0% |
| August 1, 2035 | 0.0% | 0.0% | 0.0% | 0.0% | 0.0% | 0.0% | 0.0% | 0.0% | 0.0% | 0.0% |
| August 1, 2036 | 0.0% | 0.0% | 0.0% | 0.0% | 0.0% | 0.0% | 0.0% | 0.0% | 0.0% | 0.0% |
| August 1, 2037 | 0.0% | 0.0% | 0.0% | 0.0% | 0.0% | 0.0% | 0.0% | 0.0% | 0.0% | 0.0% |

First Payment or Redemption Date Last Payment or Redemption Date

| | February 1, 2028 | February 1, 2028 | February 1, 2028 | February 1, 2017 | February 1, 2014 | February 1, 2012 | February 1, 2011 | February 1, 2010 | August 1, 2009 | August 1, 2009 |
|---|------------------|------------------|------------------|------------------|------------------|------------------|------------------|------------------|------------------|----------------|
| ١ | August 1, 2031 | August 1, 2031 | August 1, 2031 | August 1, 2031 | February 1, 2030 | August 1, 2016 | February 1, 2014 | February 1, 2012 | February 1, 2011 | August 1, 2010 |

| l | 23.3 | 23.3 | 23.3 | 19.5 | 13.6 | 7.5 | 5.9 | 4.4 | 3.7 | 3.3 |
|---|------|------|------|------|------|-----|-----|-----|-----|-----|
| | 9.5 | 9.5 | 9.5 | 9.5 | 9.3 | 7.5 | 5.9 | 4.4 | 3.7 | 3.3 |

Projected Percentages of Initial Principal Balance Outstanding and Weighted Average Lives \$10,000,000 2006 Series C-2 Term Bonds due February 1, 2037 Authority Option Assumption: Tax Restricted Principal Receipts Only

| | t Assumption | Prepayment |
|--|--------------|------------|
|--|--------------|------------|

| | Prepayment Assumption | | | | | | | | | |
|--------------------|-----------------------|---------|---------|---------|----------|----------|----------|----------|----------|----------|
| Payment Date | 0% BMA | 25% BMA | 50% BMA | 75% BMA | 100% BMA | 150% BMA | 200% BMA | 300% BMA | 400% BMA | 500% BMA |
| Initial Percentage | 100.0% | 100.0% | 100.0% | 100.0% | 100.0% | 100.0% | 100.0% | 100.0% | 100.0% | 100.0% |
| August 1, 2007 | 100.0% | 100.0% | 100.0% | 100.0% | 100.0% | 100.0% | 100.0% | 100.0% | 100.0% | 100.0% |
| August 1, 2008 | 100.0% | 100.0% | 100.0% | 100.0% | 100.0% | 100.0% | 100.0% | 100.0% | 100.0% | 100.0% |
| August 1, 2009 | 100.0% | 100.0% | 100.0% | 100.0% | 100.0% | 100.0% | 100.0% | 100.0% | 100.0% | 100.0% |
| August 1, 2010 | 100.0% | 100.0% | 100.0% | 100.0% | 100.0% | 100.0% | 100.0% | 100.0% | 100.0% | 100.0% |
| August 1, 2011 | 100.0% | 100.0% | 100.0% | 100.0% | 100.0% | 100.0% | 100.0% | 100.0% | 100.0% | 100.0% |
| August 1, 2012 | 100.0% | 100.0% | 100.0% | 100.0% | 100.0% | 100.0% | 100.0% | 100.0% | 100.0% | 100.0% |
| August 1, 2013 | 100.0% | 100.0% | 100.0% | 100.0% | 100.0% | 100.0% | 100.0% | 100.0% | 100.0% | 100.0% |
| August 1, 2014 | 100.0% | 100.0% | 100.0% | 100.0% | 100.0% | 100.0% | 100.0% | 100.0% | 100.0% | 100.0% |
| August 1, 2015 | 100.0% | 100.0% | 100.0% | 100.0% | 100.0% | 100.0% | 100.0% | 100.0% | 100.0% | 100.0% |
| August 1, 2016 | 100.0% | 100.0% | 100.0% | 100.0% | 100.0% | 100.0% | 100.0% | 100.0% | 100.0% | 100.0% |
| August 1, 2017 | 100.0% | 99.1% | 98.3% | 97.9% | 97.6% | 97.4% | 97.4% | 98.4% | 99.6% | 100.0% |
| August 1, 2018 | 99.9% | 98.0% | 96.6% | 95.8% | 95.3% | 95.0% | 95.4% | 97.6% | 99.6% | 100.0% |
| August 1, 2019 | 99.9% | 97.1% | 95.3% | 94.1% | 93.5% | 93.3% | 94.3% | 97.5% | 99.6% | 100.0% |
| August 1, 2020 | 99.9% | 96.3% | 94.0% | 92.6% | 92.1% | 92.2% | 93.7% | 97.5% | 99.6% | 100.0% |
| August 1, 2021 | 99.9% | 95.6% | 92.9% | 91.5% | 91.1% | 91.7% | 93.7% | 97.5% | 99.6% | 100.0% |
| August 1, 2022 | 99.9% | 95.1% | 92.1% | 90.7% | 90.5% | 91.6% | 93.7% | 97.5% | 99.6% | 100.0% |
| August 1, 2023 | 99.9% | 94.6% | 91.4% | 90.2% | 90.4% | 91.6% | 93.7% | 97.5% | 99.6% | 100.0% |
| August 1, 2024 | 99.9% | 94.3% | 91.0% | 90.1% | 90.4% | 91.6% | 93.7% | 97.5% | 99.6% | 100.0% |
| August 1, 2025 | 99.9% | 94.1% | 91.0% | 90.1% | 90.4% | 91.6% | 93.7% | 97.5% | 99.6% | 100.0% |
| August 1, 2026 | 99.9% | 94.0% | 91.0% | 90.1% | 90.4% | 91.6% | 93.7% | 97.5% | 99.6% | 100.0% |
| August 1, 2027 | 99.9% | 94.0% | 91.0% | 90.1% | 90.4% | 91.6% | 93.7% | 97.5% | 99.6% | 100.0% |
| August 1, 2028 | 99.9% | 94.0% | 91.0% | 90.1% | 90.4% | 91.6% | 93.7% | 97.5% | 99.6% | 100.0% |
| August 1, 2029 | 99.9% | 94.0% | 91.0% | 90.1% | 90.4% | 91.6% | 93.7% | 97.5% | 99.6% | 100.0% |
| August 1, 2030 | 99.9% | 94.0% | 91.0% | 90.1% | 90.4% | 91.6% | 93.7% | 97.5% | 99.6% | 100.0% |
| August 1, 2031 | 99.9% | 94.0% | 91.0% | 90.1% | 90.4% | 91.6% | 93.7% | 97.5% | 99.6% | 100.0% |
| August 1, 2032 | 83.5% | 78.5% | 76.0% | 75.3% | 75.4% | 76.7% | 78.4% | 81.5% | 83.3% | 83.6% |
| August 1, 2033 | 66.1% | 62.1% | 60.2% | 59.7% | 59.7% | 60.7% | 62.1% | 64.5% | 65.9% | 66.2% |
| August 1, 2034 | 47.5% | 44.7% | 43.3% | 42.9% | 43.0% | 43.5% | 44.7% | 46.4% | 47.4% | 47.6% |
| August 1, 2035 | 27.7% | 26.0% | 25.2% | 25.0% | 25.1% | 25.4% | 26.0% | 27.0% | 27.6% | 27.7% |
| August 1, 2036 | 6.6% | 6.2% | 5.9% | 6.0% | 5.9% | 6.0% | 6.2% | 6.4% | 6.5% | 6.6% |
| August 1, 2037 | 0.0% | 0.0% | 0.0% | 0.0% | 0.0% | 0.0% | 0.0% | 0.0% | 0.0% | 0.0% |

First Payment or Redemption Date Last Payment or Redemption Date

February 1, 2018 February 1, 2017 Februa

| 28.1 | 27.2 | 26.7 | 26.6 | 26.6 | 26.7 | 27.0 | 27.6 | 28.0 | 28.1 |
|------|------|------|------|------|------|------|------|------|------|
| 9.5 | 9.5 | 9.5 | 9.5 | 9.5 | 9.5 | 9.5 | 9.5 | 9.5 | 9.5 |

Projected Percentages of Initial Principal Balance Outstanding and Weighted Average Lives \$10,000,000 2006 Series C-2 Term Bonds due February 1, 2037 **Authority Option Assumption: All Principal Receipts**

| Prepayment | Assumption |
|------------|------------|
| 1000/ DMA | 1500/ DM |

| _ | Prepayment Assumption | | | | | | | | | |
|--------------------|-----------------------|---------|---------|---------|----------|----------|----------|----------|----------|----------|
| Payment Date | 0% BMA | 25% BMA | 50% BMA | 75% BMA | 100% BMA | 150% BMA | 200% BMA | 300% BMA | 400% BMA | 500% BMA |
| Initial Percentage | 100.0% | 100.0% | 100.0% | 100.0% | 100.0% | 100.0% | 100.0% | 100.0% | 100.0% | 100.0% |
| August 1, 2007 | 100.0% | 100.0% | 100.0% | 100.0% | 100.0% | 100.0% | 100.0% | 100.0% | 100.0% | 100.0% |
| August 1, 2008 | 100.0% | 100.0% | 100.0% | 100.0% | 100.0% | 100.0% | 100.0% | 100.0% | 100.0% | 100.0% |
| August 1, 2009 | 100.0% | 100.0% | 100.0% | 100.0% | 100.0% | 100.0% | 100.0% | 100.0% | 100.0% | 100.0% |
| August 1, 2010 | 100.0% | 100.0% | 100.0% | 100.0% | 100.0% | 100.0% | 100.0% | 100.0% | 100.0% | 100.0% |
| August 1, 2011 | 100.0% | 100.0% | 100.0% | 100.0% | 100.0% | 100.0% | 100.0% | 100.0% | 100.0% | 100.0% |
| August 1, 2012 | 100.0% | 100.0% | 100.0% | 100.0% | 100.0% | 100.0% | 100.0% | 100.0% | 100.0% | 100.0% |
| August 1, 2013 | 100.0% | 100.0% | 100.0% | 100.0% | 100.0% | 100.0% | 100.0% | 100.0% | 69.8% | 76.0% |
| August 1, 2014 | 100.0% | 100.0% | 100.0% | 100.0% | 100.0% | 100.0% | 100.0% | 100.0% | 26.1% | 45.4% |
| August 1, 2015 | 100.0% | 100.0% | 100.0% | 100.0% | 100.0% | 100.0% | 100.0% | 97.8% | 0.2% | 32.5% |
| August 1, 2016 | 100.0% | 100.0% | 100.0% | 100.0% | 100.0% | 100.0% | 100.0% | 73.2% | 0.0% | 31.2% |
| August 1, 2017 | 100.0% | 100.0% | 100.0% | 100.0% | 100.0% | 100.0% | 100.0% | 59.6% | 0.0% | 31.2% |
| August 1, 2018 | 100.0% | 100.0% | 100.0% | 100.0% | 100.0% | 100.0% | 100.0% | 54.0% | 0.0% | 23.2% |
| August 1, 2019 | 100.0% | 100.0% | 100.0% | 100.0% | 100.0% | 100.0% | 100.0% | 54.0% | 0.0% | 19.3% |
| August 1, 2020 | 100.0% | 100.0% | 100.0% | 100.0% | 100.0% | 100.0% | 100.0% | 54.0% | 0.0% | 18.1% |
| August 1, 2021 | 100.0% | 100.0% | 100.0% | 100.0% | 100.0% | 100.0% | 100.0% | 54.0% | 0.0% | 18.1% |
| August 1, 2022 | 100.0% | 100.0% | 100.0% | 100.0% | 100.0% | 100.0% | 100.0% | 40.5% | 0.0% | 15.5% |
| August 1, 2023 | 100.0% | 100.0% | 100.0% | 100.0% | 100.0% | 100.0% | 100.0% | 29.8% | 0.0% | 13.8% |
| August 1, 2024 | 100.0% | 100.0% | 100.0% | 100.0% | 100.0% | 100.0% | 100.0% | 21.1% | 0.0% | 12.6% |
| August 1, 2025 | 100.0% | 100.0% | 100.0% | 100.0% | 100.0% | 100.0% | 97.4% | 14.3% | 0.0% | 11.8% |
| August 1, 2026 | 100.0% | 100.0% | 100.0% | 100.0% | 100.0% | 100.0% | 83.4% | 8.8% | 0.0% | 11.3% |
| August 1, 2027 | 100.0% | 100.0% | 100.0% | 100.0% | 100.0% | 100.0% | 71.3% | 4.4% | 0.0% | 10.9% |
| August 1, 2028 | 100.0% | 100.0% | 100.0% | 100.0% | 100.0% | 83.1% | 60.9% | 1.0% | 0.0% | 10.7% |
| August 1, 2029 | 100.0% | 100.0% | 100.0% | 100.0% | 100.0% | 67.9% | 52.1% | 0.0% | 0.0% | 10.5% |
| August 1, 2030 | 100.0% | 100.0% | 100.0% | 100.0% | 83.8% | 54.3% | 44.5% | 0.0% | 0.0% | 10.4% |
| August 1, 2031 | 100.0% | 100.0% | 100.0% | 100.0% | 61.8% | 42.1% | 38.0% | 0.0% | 0.0% | 10.3% |
| August 1, 2032 | 83.6% | 83.6% | 83.6% | 71.8% | 41.1% | 31.3% | 31.6% | 0.0% | 0.0% | 8.1% |
| August 1, 2033 | 66.2% | 66.2% | 51.5% | 44.5% | 21.6% | 21.6% | 25.1% | 0.0% | 0.0% | 6.4% |
| August 1, 2034 | 47.6% | 47.6% | 13.6% | 18.0% | 3.2% | 13.0% | 18.0% | 0.0% | 0.0% | 4.5% |
| August 1, 2035 | 27.7% | 27.7% | 0.0% | 0.0% | 0.0% | 5.3% | 10.5% | 0.0% | 0.0% | 2.6% |
| August 1, 2036 | 6.6% | 0.0% | 0.0% | 0.0% | 0.0% | 0.0% | 2.5% | 0.0% | 0.0% | 0.6% |
| August 1, 2037 | 0.0% | 0.0% | 0.0% | 0.0% | 0.0% | 0.0% | 0.0% | 0.0% | 0.0% | 0.0% |

First Payment or Redemption Date Last Payment or Redemption Date

February 1, 2032 February 1, 2030 February 1, 2030 August 1, 2025 August 1, 2015 August 1, 2013 August 1, 2013 February 1, 2037 August 1, 2036 February 1, 2035 August 1, 2035 February 1, 2035 August 1, 2036 February 1, 2037 February 1,

| fe | | | | | | | | | | |
|------|------|------|------|------|------|------|------|------|-----|------|
| ed [| 28.1 | 28.0 | 27.2 | 27.1 | 25.9 | 24.9 | 24.1 | 14.4 | 7.8 | 11.1 |
| d | 9.5 | 9.5 | 9.5 | 9.5 | 9.5 | 9.5 | 9.5 | 9.5 | 7.8 | 8.3 |

9.5

9.5

9.5

Optional Call Exercised

Projected Percentages of Initial Principal Balance Outstanding and Weighted Average Lives \$33,550,000 2006 Series C-2 Term Bonds due August 1, 2037 Authority Option Assumption: Tax Restricted Principal Receipts Only

| | | | | | | Prepayment | Assumption | | | | |
|---------|-----------------------------|----------------|----------------|----------------|------------------|----------------|----------------|----------------|------------------|----------------|----------------|
| | Payment Date | 0% BMA | 25% BMA | 50% BMA | 75% BMA | 100% BMA | 150% BMA | 200% BMA | 300% BMA | 400% BMA | 500% BMA |
| | Initial Percentage | 100.0% | 100.0% | 100.0% | 100.0% | 100.0% | 100.0% | 100.0% | 100.0% | 100.0% | 100.0% |
| | August 1, 2007 | 100.0% | 100.0% | 100.0% | 100.0% | 100.0% | 100.0% | 100.0% | 100.0% | 99.9% | 99.8% |
| | August 1, 2008 | 100.0% | 100.0% | 100.0% | 100.0% | 100.0% | 100.0% | 99.7% | 99.1% | 98.5% | 97.7% |
| | August 1, 2009 | 100.0% | 100.0% | 100.0% | 100.0% | 99.9% | 99.4% | 98.7% | 97.0% | 95.4% | 93.8% |
| | August 1, 2010 | 100.0% | 100.0% | 100.0% | 100.0% | 99.8% | 98.7% | 97.4% | 94.9% | 92.6% | 90.5% |
| | August 1, 2011 | 100.0% | 100.0% | 100.0% | 100.0% | 99.8% | 98.3% | 96.6% | 93.5% | 90.8% | 88.6% |
| | August 1, 2012 | 100.0% | 100.0% | 100.0% | 100.0% | 99.8% | 98.1% | 96.1% | 92.7% | 89.9% | 87.8% |
| | August 1, 2013 | 100.0% | 100.0% | 100.0% | 100.0% | 99.8% | 98.1% | 96.0% | 92.4% | 89.7% | 87.7% |
| | August 1, 2014 | 100.0% | 100.0% | 100.0% | 100.0% | 99.8% | 98.1% | 96.0% | 92.4% | 89.7% | 87.7% |
| | August 1, 2015 | 100.0% | 100.0% | 100.0% | 100.0% | 99.8% | 98.1% | 96.0% | 92.4% | 89.7% | 87.7% |
| | August 1, 2016 | 100.0% | 100.0% | 100.0% | 100.0% | 99.8% | 98.1% | 96.0% | 92.4% | 89.7% | 87.7% |
| | August 1, 2017 | 100.0% | 99.0% | 98.3% | 97.8% | 97.3% | 95.5% | 93.6% | 90.9% | 89.4% | 87.7% |
| | August 1, 2018 | 99.9% | 98.0% | 96.7% | 95.8% | 95.1% | 93.2% | 91.7% | | 89.4% | 87.7% |
| | August 1, 2019 | 99.9% | 97.1% | 95.2% | 94.1% | 93.3% | 91.5% | 90.5% | 90.1% | 89.4% | 87.7% |
| | August 1, 2020 | 99.9% | 96.3% | 94.0% | 92.6% | 91.8% | 90.4% | 90.0% | 90.1% | 89.4% | 87.7% |
| | August 1, 2021 | 99.9% | 95.6% | 93.0% | 91.5% | 90.8% | 89.9% | 90.0% | 90.1% | 89.4% | 87.7% |
| | August 1, 2022 | 99.9% | | 92.1% | 90.6% | 90.1% | 89.8% | 90.0% | 90.1% | 89.4% | 87.7% |
| | August 1, 2023 | 99.9% | 94.5% | 91.4% | 90.1% | 90.0% | 89.8% | 90.0% | 90.1% | 89.4% | 87.7% |
| B-2-15 | August 1, 2024 | 99.9% | | 91.1% | 90.1% | 90.0% | 89.8% | 90.0% | 90.1% | 89.4% | 87.7% |
| 2- | August 1, 2025 | 99.9% | 94.0% | 91.1% | 90.1% | 90.0% | 89.8% | 90.0% | 90.1% | 89.4% | 87.7% |
| 15 | August 1, 2026 | 99.9% | | 91.1% | 90.1% | 90.0% | 89.8% | 90.0% | | 89.4% | 87.7% |
| | August 1, 2027 | 99.9% | | 91.1% | | 90.0% | 89.8% | 90.0% | 90.1% | 89.4% | 87.7% |
| | August 1, 2028 | 99.9% | | 91.1% | 90.1% | 90.0% | 89.8% | 90.0% | 90.1% | 89.4% | 87.7% |
| | August 1, 2029 | 99.9% | | 91.1% | 90.1% | 90.0% | 89.8% | 90.0% | 90.1% | 89.4% | 87.7% |
| | August 1, 2030 | 99.9% | 93.9% | 91.1% | 90.1% | 90.0% | 89.8% | 90.0% | 90.1% | 89.4% | 87.7% |
| | August 1, 2031 | 99.9% | | 91.1% | 90.1% | 90.0% | 89.8% | 90.0% | | 89.4% | 87.7% |
| | August 1, 2032 | 84.7% | | 77.2% | 76.4% | 76.3% | 76.2% | 76.3% | | 75.8% | 74.4% |
| | August 1, 2033 | 68.6% | | 62.5% | | 61.7% | 61.6% | 61.7% | | 61.3% | 60.2% |
| | August 1, 2034 | 51.3% | | 46.8% | 46.3% | 46.3% | 46.2% | 46.2% | 46.3% | 46.0% | 45.1% |
| | August 1, 2035 | 33.0% | | 30.1% | 29.8% | 29.7% | 29.7% | 29.7% | | 29.5% | 29.0% |
| | August 1, 2036 | 13.5% | | 12.3% | | 12.1% | 12.1% | 12.1% | | 12.0% | 11.8% |
| | August 1, 2037 | 0.0% | 0.0% | 0.0% | 0.0% | 0.0% | 0.0% | 0.0% | 0.0% | 0.0% | 0.0% |
| E44 P | numerat on Dodo | Ed 1 2010 | E.L 1 2015 | E.L 1 2017 | F.1 1 2017 | A | A | A | E-1 1 2000 | A | A1 2005 |
| | yment or Redemption Date | | • ' | | February 1, 2017 | August 1, 2009 | August 1, 2008 | | February 1, 2008 | August 1, 2007 | August 1, 2007 |
| Last Pa | yment or Redemption Date | August 1, 2037 | August 1, 2037 | August 1, 2037 | August 1, 2037 | August 1, 2037 | August 1, 2037 | August 1, 2037 | August 1, 2037 | August 1, 2037 | August 1, 2037 |
| | nate Weighted Average Life | | | | | | | | | | |
| (| Optional Call Not Exercised | 28.3 | 27.4 | 27.0 | 26.8 | 26.7 | 26.5 | 26.3 | 26.0 | 25.7 | 25.2 |
| | Ontional Call Evensional | 0.5 | 0.5 | 0.5 | 0.5 | 0.5 | 0.4 | 0.2 | 0.1 | 0.0 | 00 |

9.5

9.5

9.4

9.1

8.9

8.8

9.3

B-2-16

Projected Percentages of Initial Principal Balance Outstanding and Weighted Average Lives \$33,550,000 2006 Series C-2 Term Bonds due August 1, 2037 Authority Option Assumption: All Principal Receipts

| | | | | | Prepayment A | ssumption | | | | |
|--------------------|--------|---------|---------|---------|--------------|-----------|----------|----------|----------|----------|
| Payment Date | 0% BMA | 25% BMA | 50% BMA | 75% BMA | 100% BMA | 150% BMA | 200% BMA | 300% BMA | 400% BMA | 500% BMA |
| Initial Percentage | 100.0% | 100.0% | 100.0% | 100.0% | 100.0% | 100.0% | 100.0% | 100.0% | 100.0% | 100.0% |
| August 1, 2007 | 99.6% | 99.1% | 98.6% | 98.1% | 97.6% | 96.6% | 95.6% | 93.6% | 91.6% | 89.6% |
| August 1, 2008 | 99.6% | 96.6% | 93.7% | 90.7% | 87.8% | 81.9% | 76.0% | 64.3% | 52.8% | 41.3% |
| August 1, 2009 | 99.6% | 92.2% | 84.9% | 77.6% | 70.5% | 56.3% | 42.5% | 15.9% | 0.0% | 0.0% |
| August 1, 2010 | 99.6% | 87.3% | 75.1% | 63.3% | 51.7% | 29.4% | 8.3% | 0.0% | 0.0% | 0.0% |
| August 1, 2011 | 99.6% | 82.6% | 66.0% | 50.1% | 34.7% | 5.9% | 0.0% | 0.0% | 0.0% | 0.0% |
| August 1, 2012 | 99.6% | 78.1% | 57.5% | 37.9% | 19.4% | 0.0% | 0.0% | 0.0% | 0.0% | 0.0% |
| August 1, 2013 | 99.6% | 73.9% | 49.6% | 26.9% | 5.7% | 0.0% | 0.0% | 0.0% | 0.0% | 0.0% |
| August 1, 2014 | 99.6% | 69.9% | 42.3% | 16.9% | 0.0% | 0.0% | 0.0% | 0.0% | 0.0% | 0.0% |
| August 1, 2015 | 99.6% | 66.3% | 35.7% | 8.0% | 0.0% | 0.0% | 0.0% | 0.0% | 0.0% | 0.0% |
| August 1, 2016 | 99.6% | 63.0% | 29.8% | 0.3% | 0.0% | 0.0% | 0.0% | 0.0% | 0.0% | 0.0% |
| August 1, 2017 | 99.6% | 60.0% | 24.6% | 0.0% | 0.0% | 0.0% | 0.0% | 0.0% | 0.0% | 0.0% |
| August 1, 2018 | 99.2% | 56.9% | 19.7% | 0.0% | 0.0% | 0.0% | 0.0% | 0.0% | 0.0% | 0.0% |
| August 1, 2019 | 99.2% | 54.5% | 15.8% | 0.0% | 0.0% | 0.0% | 0.0% | 0.0% | 0.0% | 0.0% |
| August 1, 2020 | 99.2% | 52.6% | 12.7% | 0.0% | 0.0% | 0.0% | 0.0% | 0.0% | 0.0% | 0.0% |
| August 1, 2021 | 99.2% | 51.0% | 10.4% | 0.0% | 0.0% | 0.0% | 0.0% | 0.0% | 0.0% | 0.0% |
| August 1, 2022 | 99.2% | 49.8% | 8.9% | 0.0% | 0.0% | 0.0% | 0.0% | 0.0% | 0.0% | 0.0% |
| August 1, 2023 | 99.2% | 49.2% | 8.2% | 0.0% | 0.0% | 0.0% | 0.0% | 0.0% | 0.0% | 0.0% |
| August 1, 2024 | 99.2% | 48.9% | 8.2% | 0.0% | 0.0% | 0.0% | 0.0% | 0.0% | 0.0% | 0.0% |
| August 1, 2025 | 99.2% | 48.9% | 8.2% | 0.0% | 0.0% | 0.0% | 0.0% | 0.0% | 0.0% | 0.0% |
| August 1, 2026 | 99.2% | 48.9% | 8.2% | 0.0% | 0.0% | 0.0% | 0.0% | 0.0% | 0.0% | 0.0% |
| August 1, 2027 | 99.2% | 48.9% | 8.2% | 0.0% | 0.0% | 0.0% | 0.0% | 0.0% | 0.0% | 0.0% |
| August 1, 2028 | 99.2% | 48.9% | 8.2% | 0.0% | 0.0% | 0.0% | 0.0% | 0.0% | 0.0% | 0.0% |
| August 1, 2029 | 99.2% | 48.9% | 8.2% | 0.0% | 0.0% | 0.0% | 0.0% | 0.0% | 0.0% | 0.0% |
| August 1, 2030 | 99.2% | 48.9% | 8.2% | 0.0% | 0.0% | 0.0% | 0.0% | 0.0% | 0.0% | 0.0% |
| August 1, 2031 | 99.2% | 48.9% | 8.2% | 0.0% | 0.0% | 0.0% | 0.0% | 0.0% | 0.0% | 0.0% |
| August 1, 2032 | 84.1% | 38.7% | 1.7% | 0.0% | 0.0% | 0.0% | 0.0% | 0.0% | 0.0% | 0.0% |
| August 1, 2033 | 68.0% | 28.3% | 0.0% | 0.0% | 0.0% | 0.0% | 0.0% | 0.0% | 0.0% | 0.0% |
| August 1, 2034 | 50.9% | 17.8% | 0.0% | 0.0% | 0.0% | 0.0% | 0.0% | 0.0% | 0.0% | 0.0% |
| August 1, 2035 | 32.7% | 7.1% | 0.0% | 0.0% | 0.0% | 0.0% | 0.0% | 0.0% | 0.0% | 0.0% |
| August 1, 2036 | 13.3% | 0.0% | 0.0% | 0.0% | 0.0% | 0.0% | 0.0% | 0.0% | 0.0% | 0.0% |
| August 1, 2037 | 0.0% | 0.0% | 0.0% | 0.0% | 0.0% | 0.0% | 0.0% | 0.0% | 0.0% | 0.0% |

First Payment or Redemption Date
Last Payment or Redemption Date

 August 1, 2007
 Augus

| Γ | 28.1 | 17.4 | 8.8 | 5.5 | 4.4 | 3.5 | 3.0 | 2.5 | 2.2 | 2.0 |
|---|------|------|-----|-----|-----|-----|-----|-----|-----|-----|
| ı | 9.5 | 8.1 | 6.7 | 5.4 | 4.4 | 3.5 | 3.0 | 2.5 | 2.2 | 2.0 |

APPENDIX C

SUMMARY OF CERTAIN MORTGAGE INSURANCE AND ILLINOIS FORECLOSURE PROCEDURES

General

The following provides information about the Authority's Program relating to mortgage insurance requirements. The description of certain mortgage insurance policies and loan guarantees is only a brief outline and does not purport to summarize or describe all of the provisions thereof. For a more complete description of the terms of these policies and guarantee programs, reference is made to the provisions of such policies and guarantee programs.

Pursuant to the Series Program Determinations for the Prior Bonds, each First Mortgage Loan to be purchased with the proceeds of those Bonds must either:

- (i) in the case of uninsured conventional Mortgage Loans, have an original principal balance not exceeding 80 percent of the Property Value; or
- (ii) qualify for and obtain primary mortgage insurance in the form of either private mortgage insurance, FHA insurance, a VA guarantee, or a USDA guarantee.

Transferred Mortgage Loans, which are all conventional Mortgage Loans, when originated, each had an original principal balance not exceeding 80 percent of the Property Value, or qualified for and obtained primary mortgage insurance in the form of private mortgage insurance.

In addition, each First Mortgage Loan to be purchased with the proceeds of the Prior Bonds must either:

- (i) in the case of uninsured Mortgage Loans and Mortgage Loans insured with private mortgage insurance, be the subject of a mortgage pool insurance policy or policies that shall provide coverage of losses of the Authority by reason of default on any Mortgage Loan covered by such policy up to an aggregate limit equal to 3.5 percent of the aggregate original principal amount of the Mortgage Loans covered by such policy, less any applicable Deductible (as defined in this Official Statement); or
- (ii) in the case of Mortgage Loans insured by the FHA or guaranteed by the VA or USDA, the Authority must provide a Cash Flow Certificate, accompanied by a Rating Certificate, advising that the purchase of such Mortgage Loans will not result in a reduction of the Ratings of the Bonds.

The various mortgage insurance alternatives required by the Series Program Determinations for the Prior Bonds and applicable to Transferred Mortgage Loans, and the FHLMC Mortgage Certificate program, are described generally below.

Primary Mortgage Insurance Programs

Private Mortgage Insurance. Private mortgage insurance must be issued by a mortgage insurer that is: (i) (A) qualified to do business in the State; (B) approved by Fannie Mae and FHLMC; and (C) rated as to its claims paying ability in the two highest rating categories by each Rating Agency; or (ii) accepted in writing by the Authority subject to the filing by the Authority of a Rating Certificate with the Trustee, advising that the use of such insurer will not result in a reduction of the Ratings of the Bonds.

The Authority may permit Eligible Borrowers to maintain private mortgage insurance issued by a mortgage insurer whose rating is subsequently reduced below the two highest rating categories of the Rating Agencies. Coverage is required on the amount of the First Mortgage Loan in excess of 68 percent (72 percent in the case of Transferred First Mortgage Loans) of the original Property Value and is required to remain in force until the principal balance of the First Mortgage Loan is reduced to 80 percent of the original Property Value, at which time the coverage requirement may be waived by the Authority. In certain circumstances, the federal Homeowners Protection Act of 1998 (which applies to mortgage loans made after July 29, 1999) requires cancellation or termination of private mortgage insurance, including automatic termination on the date on which the principal balance of the mortgage loan is first scheduled to reach 78 percent of the original value of the property (so long as mortgage loan payments are current). The Homeowners Protection Act of 1998 also provides that in no case may private mortgage insurance be required beyond the first day of the month immediately following the date that is the midpoint of the amortization period of the mortgage loan (so long as mortgage loan payments are current). Cancellation or termination of primary mortgage insurance under such circumstances does not effect the loss coverage provided by the Pool Policies.

Private mortgage insurance policies generally require that delinquencies must be reported to the insurer within four months of default, and proceedings to recover title are required to be commenced within six months of default. Prior to presenting a claim under the private mortgage insurance, title to the property, free and clear of all liens and encumbrances, including any right of redemption by the mortgagor, must be acquired and tendered to the insurer. Private mortgage insurance policies generally provide that the insurer has the option of either taking title to the property securing the mortgage loan and paying the holder of such mortgage loan the unrecovered balance of its loss, or of paying the holder the loss limit of the policy and allowing the holder to retain title. Should the private mortgage insurer elect to take title to the property, the amount of the claim payable generally consists of the unpaid principal amount of the mortgage loan, accumulated interest through the date of tender of conveyance of title to the residence to the insurer and incidental expenses such as usual and customary attorneys' fees, real estate taxes, hazard and private mortgage insurance premiums necessarily advanced by the insured, expenses incurred in preservation and maintenance of the property, and other costs and expenses incurred to acquire title to the property. Should the private mortgage insurer elect to allow the holder to retain title, the amount of the claim payable consists of the insured percentage of the loss, as calculated above. Private mortgage insurance settlements may be reduced by the cost to repair physical damage to the property that is beyond ordinary wear and tear.

Under most policies issued by private mortgage insurers, the maximum amounts insurable generally range from 90 percent to 100 percent of the appraised value or selling price for owner-occupied dwellings, whichever is lower. Requirements of borrower equity vary according to the percentage of the mortgage to be insured. Certain insurers will credit toward the value of the land to be improved, trade-in property or work equity a specified percentage of this amount, if at least a minimum cash equity is met and the home is to be owner-occupied. Although there may be variations among insurers, available coverage by private mortgage insurers is generally limited to first mortgage loans or contracts on improved real estate, with amortization over the term of the loan or contract in substantially equal monthly payments, including accruals for taxes and insurance.

Federal Housing Administration Insurance Programs. The National Housing Act of 1934, as amended, authorizes various FHA mortgage insurance programs, which differ in some respects depending primarily upon whether the premises contains five or more dwelling units or less than five such units. Insurance benefits are payable only upon foreclosure (or other acquisition of possession) and conveyance of the premises to FHA or upon assignment of the defaulted loan to FHA. Assignment is allowed only with FHA approval if the premises contains less than five dwelling units.

With respect to the assignment of defaulted loans to the United States Department of Housing and Urban Development ("HUD"), the insured must first make a determination as to whether or not the default is caused by a circumstance or set of circumstances beyond the borrower's control that temporarily renders the family financially unable to cure the delinquency with a reasonable time or to make full mortgage payments. If a determination is made that the default is caused by such circumstances, HUD must be requested to accept assignment, and must have rejected the request in order for the insured to initiate foreclosure proceedings. FHA will generally provide insurance upon assignment of the mortgaged premises to HUD in an amount equal to 100 percent of the outstanding principal balance of the mortgage loan plus interest, and certain additional costs and expenses.

Under some of the FHA insurance programs, insurance claims are paid by FHA in cash unless the insured specifically requests payment in debentures issued by FHA. Under others, FHA has the option at its discretion to pay insurance claims in cash or in such debentures. The current FHA policy, subject to change at any time, is to make insurance payments on single-family mortgage loans in cash with respect to all programs covering such units as to which it has discretion to determine the form of insurance payment. FHA debentures issued in satisfaction of FHA insurance claims bear interest payable semi-annually on January 1 and July 1 of each year at the FHA debenture interest rate in effect under FHA regulations on the date the FHA mortgage insurance commitment was issued or of the initial insurance endorsement of the mortgage loan, whichever rate is higher.

When entitlement to insurance benefits results from foreclosure (or other acquisition of possession) and conveyance, the insurance payment is computed as of the date of the institution of foreclosure or the date of acquisition of the property whichever is earlier, and the insured generally is not compensated for interest accrued and unpaid prior to that date. However, the mortgagee will be reimbursed for uncollected interest resulting from the mortgagor's default on a

forbearance agreement. Under such circumstances, the amount of insurance benefits generally paid by FHA is equal to the unpaid principal amount of the mortgage loan adjusted to reimburse the mortgagee for certain tax, insurance and similar payments made by it and to deduct certain amounts received or retained by the mortgagee after default, plus reimbursement not to exceed two-thirds of the mortgagee's foreclosure costs (or \$75, whichever is the greater). When entitlement to insurance benefits results from assignment of the mortgage loan to HUD, the insurance payment is computed on the date of assignment and includes full compensation for interest accrued and unpaid to the assignment date. The regulations under all insurance programs described above provide that the insurance payment itself bears interest for the date of default by the mortgagor, which under HUD regulations will occur no less than 30 days after the due date of a mortgage payment or, where applicable, assignment to the date payment of the claim at the same interest rate as the applicable HUD debenture interest rate determined in the manner set forth above.

When any property conveyed to FHA or securing a loan that is to be assigned to FHA has been damaged by fire, earthquake, flood or tornado or the property has suffered damage due to failure of the mortgagee to make required inspections, it is required, as a condition to payment of an insurance claim, that such property be repaired by the mortgage lender prior to such conveyance or assignment in some instances, when damage has resulted from failure of the mortgagee to inspect and preserve the property, FHA may deduct the amount of such damages from the insurance payment made by FHA.

The continuation of the availability of FHA mortgage insurance depends on periodic action by the United Sates Congress to increase the limitation on the aggregate amount of loan guarantees. Through legislative action by the United States Congress or changes in regulations by HUD, the fees and standards for participation in FHA insurance programs may change. The United States Congress has recently approved modifications to the FHA insurance program, including increases in insurance premiums and limitations on the financing of fees and down payments. It is not possible to predict the effect of legislative or regulatory action, if any, on the ability of the Authority to purchase Mortgage Loans.

Department of Veterans Affairs Guarantee Program. The Servicemen's Readjustment Act of 1944, as amended, permits a veteran (or in certain instances, the veteran's spouse) to obtain a loan guarantee by the VA covering mortgage financing of the purchase of a one-to-four family dwelling unit at interest rates permitted by the VA. The program has no mortgage loan limits, requires no down payment from the purchaser and permits the guarantee of mortgage loans with terms of up to 30 years. The maximum guarantee that may be issued by the VA under this program is based on the size of the mortgage loan that is, at present, as follows: (i) 50 percent of the original principal amount of the mortgage loan for a mortgage loan of not more than \$45,000; (ii) \$22,500 for a mortgage loan greater than \$45,000 but not more than \$56,250; and (iii) the lesser of \$36,000 or 40 percent of the original principal amount of the mortgage loan for a mortgage loan greater than \$56,250 but not more than \$144,000. The liability on the guarantee is reduced or increased pro rata with any reduction or increase in the amount of indebtedness, but in no event will the amount payable on the guarantee exceed the amount of the original guarantee. Notwithstanding the dollar and percentage limitations of the guarantee, a mortgage lender will ordinarily suffer a monetary loss only where the difference between the

unsatisfied indebtedness and the proceeds of a foreclosure sale of a mortgaged premises is greater than the original guarantee, as adjusted. The VA may, at its option and without regard to the guarantee, make full payment to a mortgage lender of unsatisfied indebtedness on a mortgage upon its assignment to the VA.

United States Department of Agriculture, Rural Development Service Guaranteed Rural Housing Loan Program. The Cranston-Gonzalez National Affordable Housing Act of 1990 revised and expanded the USDA interest assistance program for guaranteed loans under Section 502 of Title V of the Housing Act of 1949, as amended, by creating this program. The Agriculture Appropriations Act of 1991 included initial funding for the USDA loan guaranty program for both moderate and low income borrowers.

The USDA Guaranteed Rural Housing Loan Program is limited to certain qualified rural areas of the State. The USDA guaranty covers the lesser of (a) any loss equal to 90 percent of the original principal amount of the loan or (b) any loss in full up to 35 percent of the original principal amount of the loan plus any additional loss of the remaining 65 percent to be shared approximately 85 percent by USDA and approximately 15 percent by the Authority.

See "CERTAIN PROGRAM INFORMATION" attached as Appendix B-1 for certain additional information regarding Primary Mortgage Insurers under the Program.

Mortgage Pool Insurance Policy

Each conventional First Mortgage Loan purchased with proceeds attributable to the Prior Bonds, (including Transferred First Mortgage Loans,) will be covered by one or more Pool Policies with terms generally as described below, provided by a private qualified mortgage pool insurer (the "Mortgage Pool Insurer"). The Pool Policy applicable to First Mortgage Loans purchased with proceeds of some of the Bonds may also cover some First Mortgage Loans insured by FHA or guaranteed by VA or USDA.

Subject to certain limitations, a Pool Policy insures the Authority against losses sustained by it arising from an event of default under any First Mortgage Loan covered by such Pool Policy up to certain specified aggregate limits, after absorption of losses under the Program equal to any applicable deductible (a "Deductible"). The Pool Policies applicable to First Mortgage Loans purchased with proceeds of Prior Bonds provide loss coverages and Deductibles as described under the caption "CERTAIN PROGRAM INFORMATION – Mortgage Pool Insurers" attached as Appendix B-1. The Authority may cancel a Pool Policy and provide for alternative Supplemental Mortgage Coverage, or obtain additional Supplemental Mortgage Coverage, subject to the filing by the Authority of a Cash Flow Certificate and a Rating Certificate with the Trustee, advising that such alternative or additional Supplemental Mortgage Coverage will not result in a reduction of the Ratings of the Bonds.

Each Pool Policy provides that no claim may validly be presented under such policy unless (i) with respect to a First Mortgage Loan with an initial loan-to-Property Value ratio in excess of 80 percent, primary mortgage insurance coverage on the amount of such Mortgage Loan that exceeds 68 percent (72 percent in the case of Transferred First Mortgage Loans) of the Property Value (at the time of origination) has been kept in force for at least as long as the

remaining principal balance of the First Mortgage Loan exceeds 80 percent of such Property Value; (ii) premiums for primary mortgage insurance on the property securing the defaulted First Mortgage Loan (the "Mortgaged Property"), real property taxes, property sale, preservation and protection expenses and foreclosure expenses have been advanced by the Authority or otherwise have been paid, and (iii) if there has been physical loss or damage to the Mortgaged Property, it has been restored to the condition it was in at the time the First Mortgage Loan became subject to the coverage of the Pool Policy, subject to reasonable wear and tear (the Pool Policy does not provide coverage against casualty losses). Assuming the satisfaction of these conditions, the Mortgage Pool Insurer will have the option, after expiration of any applicable redemption period, to either (a) purchase the Mortgaged Property securing the defaulted First Mortgage Loan at a price equal to the unpaid principal balance thereof plus accrued and unpaid interest at the First Mortgage Loan rate to the date of purchase and certain expenses on the condition the Mortgage Pool Insurer must be provided with good and merchantable title to the Mortgaged Property or (b) pay the amount by which the sum of the unpaid principal balance of the defaulted First Mortgage Loan plus accrued and unpaid interest, at the First Mortgage Loan rate, to the date of the payment of the claim, plus certain expenses, exceeds such proceeds received from the Mortgage Pool Insurer-approved sale of the Mortgaged Property. In both (a) and (b), the amount of payment is reduced by the amount of loss paid under any applicable primary mortgage insurance policy, and any unreimbursed advance claim payments made under the Pool Policy.

A claim under each Pool Policy must be filed, (i) when a primary mortgage insurance policy is in force, within 60 days after the claim for loss has been settled or paid, or within 60 days after the sale approved by the Mortgage Pool Insurer, whichever is later, or (ii) when such insurance is not in force, within 60 days after the Authority has conveyed title to the Mortgaged Property pursuant to a Mortgage Pool Insurer-approved sale.

The amount of coverage under each Pool Policy will be reduced over its life by the dollar amount of claims paid under such Pool Policy less amounts realized by the Mortgage Pool Insurer upon disposition of Mortgaged Properties. The amount of claims payable includes certain expenses incurred by the Mortgage Lenders of the Authority as well as the accrued interest on delinquent First Mortgage Loans, including interest accrued through completion of foreclosure proceedings. Accordingly, if aggregate recoveries under the Pool Policy reach the Pool Policy limit (subject to the Deductible), coverage under the Pool Policy will be exhausted, and any further losses will be borne by Bondowners to the extent remaining moneys held under the General Resolution are inadequate to pay principal of an interest on the Bonds.

See "CERTAIN PROGRAM INFORMATION" attached as Appendix B-1 for certain additional information regarding Mortgage Pool Insurers under the Program.

Mortgage Certificate Programs

FHLMC

General. The following summary of the FHLMC Guarantor Program, the FHLMC Certificates and FHLMC's mortgage purchase and servicing standards does not purport to be complete and is qualified in its entirety by reference to FHLMC's Mortgage Participation Certificates Offering Circular, any applicable Offering Circular Supplements, FHLMC's

Information Statement, any Information Statement Supplements and any other documents made available by FHLMC. Copies of these documents can be obtained by writing or calling Investor Inquiry at FHLMC at 8200 Jones Branch Drive, McLean, Virginia 22102 (800-336-FMPC). The Authority does not and will not participate in the preparation of FHLMC's Mortgage Participation Certificates Offering Circular, Information Statement or Supplements.

FHLMC is a shareholder owned government-sponsored enterprise created on July 24, 1970 pursuant to the Federal Home Loan Mortgage Corporation Act, Title III of the Emergency Home Finance Act of 1970, as amended (the "FHLMC Act"). FHLMC's statutory mission is (i) to provide stability in the secondary market for residential mortgages, (ii) to respond appropriately to the private capital market, (iii) to provide ongoing assistance to the secondary market for residential mortgages (including activities relating to mortgages on housing for low-and moderate-income families involving a reasonable economic return that may be less than the return earned on other activities) and (iv) to promote access to mortgage credit throughout the United States (including central cities, rural areas and underserved areas) by increasing the liquidity of mortgage investments and improving the distribution of investment capital available for residential mortgage financing. Neither the United States nor any agency or instrumentality of the United States is obligated, either directly or indirectly, to fund the mortgage purchase or financing activities of FHLMC.

FHLMC Guarantor Program. FHLMC has established a mortgage purchase program pursuant to which FHLMC purchases a group of mortgages from a single seller in exchange for a FHLMC Certificate representing an undivided interest in a pool consisting of the same mortgages (the "Guarantor Program"). FHLMC approves the institutions that may sell and service mortgages under the Guarantor Program on an individual basis after consideration of factors such as financial condition, operational capability and mortgage origination and/or servicing experience. Most sellers and servicers are HUD-approved mortgagees or FDIC-insured financial institutions.

FHLMC Certificates. FHLMC Certificates will be mortgage pass-through securities issued and guaranteed by FHLMC under its Guarantor Program. FHLMC Certificates are issued only in book-entry form through the Federal Reserve Banks' book-entry system. Each FHLMC Certificate represents an undivided interest in a pool of mortgages. Payments by borrowers on the mortgages in the pool are passed through monthly by FHLMC to record holders of the FHLMC Certificates representing interests in that pool.

Payments on FHLMC Certificates begin on or about the fifteenth day of the first month following issuance. Each month, FHLMC passes through to record holders of FHLMC Certificates their proportionate share of principal payments on the mortgages in the related pool and one month's interest at the applicable pass-through rate. The pass-through rate for a FHLMC Certificate is determined by subtracting from the lowest interest rate on any of the mortgages in the pool the applicable servicing fee and FHLMC's management and guarantee fee, if any. The interest rates on the mortgages in a pool formed under FHLMC's Guarantor Program must fall within a range from the pass-through rate on the FHLMC Certificate plus the minimum required servicing fee through the pass-through rate plus 250 basis points.

FHLMC guarantees to each holder of a FHLMC Certificate, on each monthly payment date, its proportionate share of scheduled principal payments on the related mortgages and interest at the applicable pass-through rate, in each case, whether or not received. The full and final payment on each FHLMC Certificate will be made no later than the payment date that occurs in the month in which the last monthly payment on the FHLMC Certificate is scheduled to be made.

The obligations of FHLMC under its guarantees of the FHLMC Certificates are obligations of FHLMC only. The FHLMC Certificates, including the interest thereon, are not guaranteed by the United States and do not constitute debts or obligations of the United States or any agency or instrumentality of the United States other than FHLMC. If FHLMC were unable to satisfy its obligations under its guarantees, distributions on the FHLMC Certificates would consist solely of payments and other recoveries on the related mortgages; accordingly, delinquencies and defaults on the mortgages would affect distributions on the FHLMC Certificates and could adversely affect payments on the Bonds.

Mortgage Purchase and Servicing Standards. All mortgages purchased by FHLMC must meet certain standards established by the FHLMC Act. In addition, FHLMC has established in the FHLMC Guide its own set of mortgage purchase standards, including credit, appraisal and underwriting guidelines. The guidelines are designed to determine the value of the real property securing a mortgage and the creditworthiness of the borrower. FHLMC's administration of its guidelines may vary based on its evaluation of and experience with the seller of the mortgages, the loan-to-value ratio, the age of the mortgages, the type of property securing the mortgages and other factors.

FHLMC has also established in the FHLMC Guide servicing policies and procedures to support the efficient and uniform servicing of the mortgages it purchases. Each servicer must perform diligently all services and duties customary to the servicing of mortgages in a manner consistent with prudent servicing standards. The duties performed by a servicer include collection and remittance of principal and interest to FHLMC; administration of escrow accounts; collection of insurance or guaranty claims; property inspections; and, if necessary, foreclosure. FHLMC monitors servicers' performance through periodic and special reports and inspections.

In the event of an existing or impending delinquency or other default on a mortgage, FHLMC may attempt to resolve the default through a variety of measures. In determining which measures to pursue with respect to a given mortgage and when to initiate such measures, FHLMC seeks to minimize the costs that may be incurred in servicing the mortgage, as well as FHLMC's possible exposure under its guarantees. However, the measures that FHLMC may choose to pursue to resolve a default will not affect FHLMC's guarantees. FHLMC generally repurchases from a pool any mortgage that has remained delinquent for at least 120 consecutive days and makes payment of principal to record holders.

Fannie Mae

General. Fannie Mae is a federally chartered and stockholder-owned corporation organized and existing under the Federal National Mortgage Association Charter Act (12 U.S.C.

Section 1716 *et seq.*). Fannie Mae was originally established in 1938 as a United States government agency to provide supplemental liquidity to the mortgage market, and was transformed into a stockholder-owned and privately managed corporation by legislation enacted in 1968. The Secretary of Housing and Urban Development exercises general regulatory power over Fannie Mae. Fannie Mae provides funds to the mortgage market by purchasing mortgage loans from lenders, thereby replenishing their funds for additional lending. Fannie Mae acquires funds to purchase mortgage loans from many capital market investors that may not ordinarily invest in mortgage loans, thereby expanding the total amount of funds available for housing. In addition, Fannie Mae issues mortgage-backed securities primarily in exchange for pools of mortgage loans from lenders.

ALTHOUGH THE SECRETARY OF THE TREASURY OF THE UNITED STATES HAS CERTAIN DISCRETIONARY AUTHORITY TO PURCHASE OBLIGATIONS OF FANNIE MAE, NEITHER THE UNITED STATES NOR ANY AGENCY OR INSTRUMENTALITY THEREOF IS OBLIGATED TO FINANCE FANNIE MAE OBLIGATIONS OR ASSIST FANNIE MAE IN ANY MANNER.

Fannie Mae Certificates. Fannie Mae has implemented a mortgage-backed securities program pursuant to which Fannie Mae issues securities backed by pools of mortgage loans (the "MBS Program"). The obligations of Fannie Mae, including its obligations under the Fannie Mae Certificates, are obligations solely of Fannie Mae and are not backed by, or entitled to, the full faith and credit of the United States.

The terms of the MBS Program are governed by the Fannie Mae Selling and Servicing Guides (the "Fannie Mae Guides") and are further described in a prospectus issued by Fannie Mae (the "Fannie Mae Prospectus"). The most recent Fannie Mae Prospectus is dated October 1, 1996, and is updated from time to time. Copies of the Fannie Mae Prospectus and Fannie Mae's most recent annual and quarterly reports and proxy statements are available without charge from the Vice President for Investor Relations, Fannie Mae, 3900 Wisconsin Avenue, N.W., Washington, D. C. 20016 (telephone: (202) 752-6724). The Authority does not and will not participate in the preparation of the Fannie Mae Prospectus.

The summary of the MBS Program set forth in this Official Statement does not purport to be comprehensive and is qualified in its entirety by reference to the Fannie Mae Guides, the Fannie Mae Prospectus and the other documents referred to in this Official Statement.

Each Fannie Mae Certificate will represent the entire interest in a specified pool of mortgage loans purchased by Fannie Mae and identified in records maintained by Fannie Mae. Each Fannie Mae Certificate must generally be in a minimum amount of \$250,000. The mortgage loans backing each Fannie Mae Certificate will generally bear interest at rates (the "pass-through rate") which will be 0.50 percent per annum less than the corresponding rate borne by the related mortgage loans. The difference between the interest rate on the mortgage loans and the pass-through rate on the Fannie Mae Certificates will be collected by the mortgage loan servicer and is generally used to pay the servicing fee of 0.25 percent per annum and Fannie Mae's guaranty fee of .25 percent per annum.

Fannie Mae guarantees to the registered holder of the Fannie Mae Certificates that it will distribute amounts representing scheduled principal and interest at the applicable pass-through

rate on the mortgage loans in the pool represented by such Fannie Mae Certificates, whether or not received, and the full principal balance of any foreclosed or other fully liquidated mortgage loan, whether or not such principal balance is actually received. The obligations of Fannie Mae under Such Guarantees are obligations solely of Fannie Mae and are not backed by, nor entitled to, the faith and credit of the United States. If Fannie Mae were unable to satisfy such obligations, distributions to the registered holder of Fannie Mae Certificates would consist solely of payments and other recoveries on the underlying mortgage loans and, accordingly, monthly distributions to the holder of Fannie Mae Certificates would be affected by delinquent payments and defaults on such mortgage loans.

Payments on a Fannie Mae Certificate are made on the 25th day of each month (beginning with the month following the month such Fannie Mae is issued), or, if such 25th day is not a business day, on the first business day next succeeding such 25th day. With respect to each Fannie Mae Certificate, Fannie Mae distributes an amount equal to the total of (i) the principal due on the mortgage loans in the related pool underlying such Fannie Mae Certificate during the period beginning on the second day of the month prior to the month of such distribution and ending on the first day of such month of distribution, (ii) the stated principal balance of any mortgage loan that was prepaid in full during the second month next preceding the month of such distribution (including as prepaid for this purpose at Fannie Mae's election any mortgage loan after it is delinquent, in whole or in part, with respect to four consecutive installments of principal and interest; or because of Fannie Mae's election to repurchase such mortgage loan under certain other circumstances), (iii) the amount of any partial prepayment of a mortgage loan received in the second month next preceding the month of distribution, and (iv) one month's interest at the pass-through rate on the principal balance of the Fannie Mae Certificates as reported to the registered holder in connection with the previous distribution (or, respecting the first distribution, the principal balance of the Fannie Mae Certificate on its issue date).

For purposes of distributions, a mortgage loan will be considered to have been prepaid in full if, in Fannie Mae's reasonable judgment, the full amount finally recoverable on account of such mortgage loan has been received, whether or not such full amount is equal to the stated principal balance of the mortgage loan. Fannie Mae may, in its discretion, include with any distribution principal prepayments, both full and partial, received during the month prior to the month of distribution but is under no obligation to do so.

Summary of Illinois Foreclosure Procedures

If a mortgagor defaults on a Mortgage Loan and foreclosure or other recovery proceedings are instituted, there may at times be delays in collection. These delays could disrupt the flow of revenues available from Mortgage Loans to pay debt service on the Bonds if such defaults occur with respect to a substantial number of Mortgage Loans.

The foreclosure laws applicable to defaulted mortgage loans in many states permit a mortgagee to foreclose upon Mortgaged Property within a short period of time. Illinois law in this respect contains two provisions that cause foreclosures in the State to be more time consuming than in other states.

Under State law, foreclosure of defaulted mortgages must be pursuant to judicial proceedings. The sale of Mortgaged Property by virtue of any power of sale contained in any mortgage or trust deed is expressly prohibited. Judicial proceedings in a foreclosure suit are governed by the Illinois Code of Civil Procedure, 735 ILCS 5/1-101 et seq., in particular by 5/15-1101 et seq. A mortgagor has the right to reinstate the mortgage by curing all defaults then existing, other than payment of such portion of the principal that would not have been due had no acceleration occurred, and by paying all costs and expenses required by the mortgage to be paid in the event of such defaults, provided that such cure and payment are made prior to the expiration of 90 days from the date all mortgagor(s) have been served with the foreclosure complaint or have otherwise submitted to the jurisdiction of the court. The reinstatement period must expire before a foreclosure sale is held. The mortgagor or other owner or co-owner of Mortgaged Property may redeem the Mortgaged Property by paying the mortgagee the amount specified in the judgment of foreclosure and certain expenses incurred by the mortgagee between the date of judgment of foreclosure and the date of redemption. The redemption may be made only during a specified redemption period. The applicable redemption period for residential Mortgaged Property ends on the later of (i) the date seven months from the date all mortgagors have been served with the foreclosure complaint or have otherwise submitted to the jurisdiction of the court or (ii) the date three months from the date of entry of a judgment of foreclosure, unless certain conditions are met, in which case the redemption period will end at the later of the date of the expiration of the 90-day reinstatement period described above or the date 60 days after the judgment of foreclosure is entered. The redemption period must expire before a foreclosure sale is held.

The Mortgage Pool Insurer is not obligated to pay claims under its policy until the Mortgaged Property has been sold at an approved sale, or until the insured has obtained marketable title, except to the extent of payments made under an advance claims payment coverage of the Pool Policy. Accordingly, unless they are within the scope of the advance claims payment coverage, delays in the sale of such Mortgaged Property may be expected to delay the collection of insurance proceeds. Although Mortgage Lender expenses and interest accruing during the period prior to sale are covered under the Pool Policy, the increased amounts of such items occasioned by the delays resulting from State law may serve to reduce the overall coverage of the Pool Policy as compared with a comparable policy written on mortgage loans in a state in which Mortgaged Properties may be sold more quickly.

Mortgagors may seek protection under the United States Bankruptcy Code, which provides a debtor with an opportunity to adjust his debts without losing control of his assets. Under a plan confirmed under Chapter 13 of the Bankruptcy Code, the debtor's unsecured and secured debts may be modified, except that debts secured by a mortgage on real property used as the debtor's principal residence may not be modified, unless the case is converted to a case under Chapter 7 (liquidation) or Chapter 11 (reorganization). Absent court ordered relief (which is only available under limited circumstances) the automatic stay under Section 362 of the Bankruptcy Code will apply to any case commenced under such Bankruptcy Code, and the mortgagee will be stayed from any action to satisfy its claim, including foreclosure on the real property.



APPENDIX D

FORM OF OPINIONS OF BOND COUNSEL – 2006 SERIES C BONDS

[Date of Delivery]

Illinois Housing Development Authority 401 North Michigan Avenue Chicago, Illinois 60611

We have examined a certified copy of the record of proceedings of the Illinois Housing Development Authority (the "Authority"), together with various accompanying certificates, pertaining to the issuance today by the Authority of \$125,000,000 aggregate principal amount of its Homeowner Mortgage Revenue Bonds, 2006 Series C. The 2006 Series C Bonds consist of \$21,005,000 aggregate principal amount of Homeowner Mortgage Revenue Bonds, 2006 Subseries C-1 (Non-AMT) (the "2006 Subseries C-1 Bonds") and \$103,995,000 aggregate principal amount of Homeowner Mortgage Revenue Bonds, 2006 Subseries C-2 (AMT) (the "2006 Subseries C-2 Bonds". The 2006 Subseries C-1 (Non-AMT) Bonds and 2006 Subseries C-2 (AMT) Bonds are together referred to as the Bonds. The record of proceedings includes the Authority's Homeowner Mortgage Revenue Bonds General Resolution (the "General Resolution"), as supplemented, a Series Resolution relating to the 2006 Series C Bonds and a Determination made by officers of the Authority (the General Resolution as supplemented, the Series Resolution and the Determination are together referred to as the "Resolution." The record of proceedings also includes a Tax Exemption Certificate and Agreement of the Authority, dated today. As to matters of fact material to this opinion, we have relied upon the certified copy of the record of proceedings and accompanying certificates, without having undertaken to make an independent investigation or verification of those factual matters.

The Bonds mature on the dates and in the principal amounts and bear interest as set forth in the Series Resolution and the Determination. The Bonds are issuable only as fully registered bonds in the denomination of \$5,000, or any integral multiple of \$5,000 in excess of that amount. The Bonds are subject to redemption prior to their maturity as provided in their terms.

The Internal Revenue Code of 1986, as amended (the "Code"), to the extent applicable, establishes certain continuing requirements which must be met in order that interest on the Bonds not be included in gross income for federal income tax purposes. These include requirements as to the use and investment of proceeds of the Bonds, the payment of certain amounts to the United States and the Mortgage Loans to be purchased with the proceeds of the Bonds. The Authority has covenanted in the Resolution and in the Tax Exemption Certificate and Agreement to take all steps within its power that are required to maintain the status of interest on the Bonds as not includible in the income of their owners under federal income tax law existing on the date of initial issuance of the Bonds.

Illinois Housing Development Authority Page 2

Based upon this examination, we are of the opinion that:

- 1. The Authority is a legally existing body politic and corporate of the State of Illinois.
- 2. Under the Illinois Housing Development Act, as amended to the date of this opinion (the "Act"), the Authority has the right and power to adopt the Resolution. The Resolution (including the continuing disclosure undertaking contained in the Series Resolution) has been duly and lawfully adopted by the Authority, is in full force and effect, is valid and binding upon the Authority and is enforceable in accordance with its terms. No authorization of the Resolution is required in addition to that which the record of proceedings evidences has been taken.
- 3. The Bonds have been duly and validly authorized by the Authority and issued in accordance with law and the Resolution.
- 4. The Bonds are valid and legally binding special limited obligations of the Authority, secured in the manner and to the extent provided in the Resolution, including by the Transfer Amounts as defined in the Resolution, enforceable in accordance with their terms and the terms of the Resolution and entitled to the benefits of the Resolution and the Act.
- 5. The Bonds have a claim for payment solely from Pledged Property as defined in the Resolution. The Bonds are on a parity with any additional series of Bonds (other than Subordinate Bonds) which have been issued or may be issued in the future under the General Resolution.
- 6. Under existing law, interest on the Bonds is not includible in the gross income of their owners for federal income tax purposes under Section 103 of the Internal Revenue Code, if there is continuing compliance by the Authority with the covenants described above in the Resolution and the Tax Exemption Certificate and Agreement. Assuming that compliance by the Authority, interest on the 2006 Subseries C-1 Bonds is not included as a preference item for purposes of computing the alternative minimum tax for individuals or corporations, but is taken into account in computing an adjustment used in determining the federal alternative minimum tax for certain corporations; and interest on the 2006 Subseries C-2 Bonds will be treated as a preference item for purposes of computing the alternative minimum tax for individuals and corporations. Interest on the Bonds may be subject to certain federal taxes not based on gross income and ownership of the Bonds may result in certain other federal income tax consequences to certain owners; we express no opinion as to these matters. Failure of the Authority to comply with certain of those tax covenants could cause the interest on the Bonds to be included as gross income for federal income tax purposes retroactively to the date of their issuance.
- 7. The Authority has no taxing power. The Bonds are not a debt of the State of Illinois and the State of Illinois is not liable on the Bonds. The Bonds are not subject to Section 26.1 of the Act.

Illinois Housing Development Authority Page 3

8. Under the Act, interest on the Bonds is exempt from Illinois income tax.

We express no opinion in this letter as to the accuracy, adequacy or completeness of the Official Statement dated July , 2006, relating to the Bonds.

Under the Tax Exemption Certificate and Agreement and the Resolution, various actions may be taken only upon the receipt of an approving legal opinion of bond counsel. We give in this letter no opinion as to the effect on exclusion of interest on the Bonds from gross income of their owners for federal income tax purposes of any such actions.

Our opinions expressed in this letter represent our legal judgment based upon our review of the record of proceedings and the accompanying factual certificates as described above. It is not a guarantee of a result. This opinion is given as of today. We assume no obligation to review or supplement our opinion to reflect any facts or circumstances that may come to our attention or any changes in law that may occur after this opinion is given today.

Very truly yours,



APPENDIX E

SUMMARY OF THE CONTINUING DISCLOSURE UNDERTAKING OF THE AUTHORITY

- (a) <u>Undertaking.</u> The Authority shall make all required filings and reports so that all requirements of Rule 15c2-12(b)(5) (the "Rule") of the United States Securities and Exchange Commission (the "SEC"), as amended from time to time, applicable to the Authority are met with respect to the Offered Bonds.
- (b) Annual Financial Information. Each year the Authority shall provide annual financial information concerning the Offered Bonds to each nationally recognized municipal securities information repository and to any entity designated by the State of Illinois as a state information depository for purposes of the Rule. A copy of the annual financial information shall also be provided to the Trustee. The annual financial information shall be so provided within 180 days after the end of the Authority's fiscal year, beginning with the fiscal year ending June 30, 2007. Copies of the annual financial information shall also be made available to any beneficial or registered owner of Offered Bonds upon request. The annual financial information shall include the Authority's audited financial statements, prepared in accordance with generally accepted accounting principles as in effect from time to time. The annual financial information shall also include financial and operating information of the type set forth in the final Official Statement for the Offered Bonds, including information relating to:
 - (i) the outstanding principal amounts of the Bonds;
 - (ii) the nature and status of the Mortgage Loans, including amounts, rates and delinquencies;
 - (iii) the amounts available to purchase Mortgage Loans;
 - (iv) the Supplemental Mortgage Coverage;
 - (v) the Reserve Fund; and
 - (vi) the Transfer Amounts.

The annual financial information may include any or all information by incorporating, by specific reference, other documents which have been provided to each nationally recognized municipal securities information repository and the state information depository, if any. If the incorporated information is in an Official Statement, it must be available from the Municipal Securities Rulemaking Board. The annual financial information shall include a notice of any change in the Authority's fiscal year.

(c) <u>Reporting Significant Events</u>. Upon the occurrence of any of the following events with respect to the Offered Bonds, if material, the Authority shall report the event in a timely manner to the state information depository, if any, and either to each nationally recognized

municipal securities information repository described above or to the Municipal Securities Rulemaking Board:

- (i) principal and interest payment delinquencies;
- (ii) non-payment related defaults;
- (iii) unscheduled draws on debt service reserves reflecting financial difficulties;
- (iv) unscheduled draws on credit enhancements (if any are subsequently provided) reflecting financial difficulties;
- (v) substitution of credit or liquidity providers (if any such enhancement is subsequently provided) or their failure to perform;
- (vi) adverse tax opinions or events affecting tax-exempt status;
- (vii) modifications to rights of Owners of the Offered Bonds;
- (viii) non-scheduled redemptions;
- (ix) defeasances;
- (x) release, substitution, or sale of property securing repayment of the Offered Bonds (other than in the ordinary course of the operations as contemplated in the Official Statement); and
- (xi) rating changes.

The Authority will give a copy of each such report to the Trustee. The Authority will give notice in a timely manner to the Trustee, to the state information depository, if any, and either to each nationally recognized municipal securities information repository or to the Municipal Securities Rulemaking Board of any failure timely to provide the annual financial information as provided in this continuing disclosure undertaking.

(d) Enforcement. The agreements of the Authority in this continuing disclosure undertaking are a contract between the Authority and the beneficial and registered owners from time to time of the Offered Bonds. It may be enforced by any beneficial or registered owner of Offered Bonds. The sole remedy with respect to the Authority's compliance with its undertaking under this Section shall be to require compliance. This continuing disclosure undertaking shall be solely for the benefit of the beneficial or registered owners of the Offered Bonds from time to time, and shall create no right in anyone else. The Trustee shall have no powers or duties under this continuing disclosure undertaking. No violation by the Authority of any provision described in this continuing disclosure undertaking shall constitute any Event of Default or a default under the Resolution or under the Act. Articles X (Supplemental Resolutions) and XI (Defeasance) of the General Resolution do not apply to this continuing disclosure undertaking.

Any filing required to be made with a nationally recognized municipal securities information repository or a state information depository, if any, in connection with the undertaking described in this summary may be made solely with an internet-based electronic filing system (a "CPO") by transmitting such filing to the CPO, provided that (i) such CPO has received satisfactory interpretive advice or some other appropriate approval from the SEC with respect to its status as a CPO satisfying the requirements of the Rule, or (ii) an opinion of counsel has been issued stating that such filing meets the requirements of the Rule.

- (e) <u>Termination</u>. The obligation of the Authority under this continuing disclosure undertaking shall end upon the Offered Bonds being paid or treated as paid as provided in Section 1101 of the General Resolution, except for the obligations to give notice under c(viii) above.
- (f) Amendment. The Authority may by resolution amend this continuing disclosure undertaking at any time to the extent and in the manner allowed by the Rule, as amended from time to time, if the Authority's agreements under this continuing disclosure undertaking, as amended, shall continue to comply with the Rule, the amendment to be effective upon receipt by the Authority of an opinion of counsel, selected by it with significant federal securities law expertise, to that effect. Any such amendment shall be described in the next annual financial information.







PRINTED BY AUTHORITY OF THE STATE OF ILLINOIS

Date of Publication: July 17, 2006 Number of copies printed: 475 Printing Order No. 93,233,663

